

CDM - Executive Board



EB 42 Report Annex 12 Page 1

#### CLEAN DEVELOPMENT MECHANISM

#### **REVISED** GUIDELINES FOR COMPLETING THE CDM A/R FORMS FOR:

### 

(Version 09)

#### I. CONTENTS

<b>PAF</b>	RT I: GENERAL INFORMATION ON THE PROJECT DESIGN DOCUMENT	
	<del>R A/R</del> (CDM-AR-PDD), AND THE PROPOSED NEW BASELINE AND	
	NITORING METHODOLOGY <del>FOR A/R: BASELINE AND MONITORING</del> M-AR-NM) Page	3
PAF	RT II: (PROJECT DESIGN DOCUMENT FOR AFFORESTATION	
	D REFORESTATION PROJECT ACTIVITIES)	5
A.	Information note for Project Design Document for afforestation and reforestation project activities (CDM-AR-PDD)	5
B.	Specific guidelines for completing the Project Design Document for	
	afforestation and reforestation project activities (CDM-AR-PDD)Page	6
FOI	RT III: {PROPOSED NEW BASELINE AND MONITORING METHODOLOGY RAFFORESTATION AND REFORESTATION-PROJECT ACTIVITIES:BASELINE D MONITORING	28
	New Methodology for A/R: Baseline and Monitoring (CDM-AR-NM) Information note for Proposed New Methodology for afforestation and reforestation project activities (CDM-AR-NM)	28
B.	Specific guidelines for completing the proposed new baseline and monitoring methodology for A/R (CDM-AR-NM)	33
PAI MO	RT IV: GENERAL GUIDANCE ON PROPOSED NEW BASELINE AND NITORING METHODOLOGIES Page	82
A.	Procedure for selection of the most plausible baseline scenario	89
B.	AdditionalityPage	90
C.	Net anthropogenic GHG removals by sinks, actual net GHG removals by sinks,	
C.	baseline net GHG removals by sinks, and leakage	92
D.	Equations to calculate tCERs and ICERs (EB 22, Annex 15).	98





CDM - Executive Board

E.	Changes required	for methodology implementation in 2nd and 3rd crediting periods	
	(EB 20, Annex 7)	Page	99



CDM - Executive Board



EB 42 Report Annex 12 Page 3

# PART I: GENERAL INFORMATION ON THE PROJECT DESIGN DOCUMENT FOR A/R (CDM-AR-PDD), AND THE PROPOSED NEW BASELINE AND MONITORING METHODOLOGY FOR A/R: (CDM-AR-NM)

A. General Information on the Project Design Document for A/R (CDM-AR-PDD), and the Proposed New Baseline and Monitoring Methodology for A/R: Baseline and Monitoring (CDM-AR-NM)

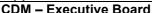
- 1. These guidelines seek to assist project participants in completing the following documents:
  - Project Design Document for A/R (CDM-AR-PDD);
  - Proposed New Baseline and Monitoring Methodology: Baseline and Monitoring for A/R (CDM-AR-NM).
- 2. The CDM-AR-PDD and CDM-AR-NM were developed by the clean development mechanism (CDM) Executive Board in conformity with the relevant modalities and procedures for the Project Design Document for CDM Afforestation and Reforestation CDM project activities (hereafter referred as A/R CDM project activities) under the CDM as defined in Appendix B "Project Design Document" to the modalities and procedures for afforestation and reforestation project activities under the CDM (hereafter referred as "CDM A/R modalities and procedures", see decision 19/CP.9 and its annex contained in document FCCC/CP/2003/6/Add.2).
- 3. If project participants wish to submit an afforestation or reforestation (hereafter referred as A/R) <u>project activity</u> for validation and registration, they shall submit a fully completed CDM-AR-PDD.
- 4. If project participants wish to propose new <u>baseline and monitoring methodology</u> for A/R they shall complete and submit the CDM-AR-NM and a draft CDM-AR-PDD with only sections A-DE filled.
- 5. The CDM-AR-PDD and CDM-AR-NM may be obtained electronically from the UNFCCC CDM website <a href="http://cdm.unfccc.int/edm">http://cdm.unfccc.int/edm</a>, by e-mail (cdm-info@unfccc.int) or in printed format from the UNFCCC secretariat (Fax: +49-228-815-1999).
- 6. <u>Terms</u>, which are underlined with a broken line in the CDM-AR-PDD and the CDM-AR-NM, are explained in the "Glossary of CDM Terms", available on the CDM UNFCCC website. It is recommended that before or during the completion of the forms that project participants consult the most recent version of the "Glossary of CDM Terms".
- 7. Project participants should also consult the section "Guidance clarifications" available on the UNFCCC CDM website <a href="http://cdm.unfccc.int/edm">http://cdm.unfccc.int/edm</a> or available from the UNFCCC secretariat by e-mail (cdm-info@unfccc.int) or in print via fax (+49-228-815 1999).
- 8. The Executive Board may revise the CDM-AR-PDD and the CDM-AR-NM, if necessary.



CDM - Executive Board

- 9. Revisions come into effect, once adopted by the Executive Board, bearing in mind the provisions below.
- 10. Revisions to the CDM-AR-PDD do not affect A/R project activities:
  - (a) Already validated, or already submitted to the OE for validation prior to the adoption of the revised CDM-AR-PDD;
  - (b) Submitted to the OEs within a month of the adoption of the revised CDM-AR-PDD;
  - (c) The Executive Board will not accept documentation using previous versions of the CDM-AR-PDD six months after the adoption of the new version.
- 11. Revisions to the CDM-AR-NM do not affect new <u>baseline and monitoring methodology</u>ies:
  - (a) Submitted to the OEs prior to the adoption of the revised CDM-AR-NM;
  - (b) Submitted to the OEs within a month of the adoption of the revised CDM-AR-NM;
  - (c) The Executive Board will not accept documentation using previous versions of the CDM-AR-NM three months after the adoption of the new versions.
- 12. In accordance with the modalities and procedures for a CDM ("hereafter referred as CDM modalities and procedures", see decision 17/CP.7 and its annex contained in document FCCC/CP/2001/13/Add.2), the working language of the Board is English. The CDM-AR-PDD and the CDM-AR-NM shall therefore be completed and submitted in English language to the Executive Board. However, the CDM-AR-PDD and CDM-AR-NM are available on the UNFCCC CDM website for consultation in all six official languages of the United Nations.
- 13. The CDM-AR-PDD and CDM-AR-NM templates shall not be altered, that is, shall be completed using the same font without modifying its format, font, headings or logo.
- 14. Tables and their columns shall not be modified or deleted, rows may however be added, as needed.
- 15. The CDM-AR-PDD and CDM-AR-NM shall include in Section A.1 the version number and the date of the document.
- 16. If sections of the CDM-AR-PDD and CDM-AR-NM are not applicable, it shall be explicitly stated that the section is left blank on purpose.
- 17. The CDM-AR-PDD and CDM-AR-NM are not applicable to CDM non-A/R project activities. The CDM-PDD documentation for project activities is available on the UNFCCC CDM website.







EB 42 Report Annex 12 Page 5

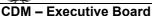
### PART II: PROJECT DESIGN DOCUMENT FOR AFFORESTATION AND REFORESTATION PROJECT ACTIVITIES

### A. Information note for Project Design Document for afforestation and reforestation project activities (CDM-AR-PDD)

- 1. The CDM-AR-PDD presents information on the essential technical and organizational aspects of the <u>afforestation</u> or <u>reforestation</u> (A/R) <u>project activity</u> and is a key input into the <u>validation</u>, <u>registration</u> and <u>verification</u> of the project as required under the Kyoto Protocol to the UNFCCC. The relevant modalities and procedures are detailed in decision 17/CP.7 contained in document FCCC/CP2001/13/Add.2 and decision 19/CP.9 contained in document FCCC/CP/2003/6/Add.2.
- 2. The CDM-AR-PDD contains information on the <u>proposed A/R CDM project activity</u>, the <u>approved baseline methodology</u> applied to the <u>proposed A/R CDM project activity</u> and the <u>approved monitoring methodology</u> applied to the project. It discusses and justifies the choice of <u>baseline methodology</u> and the applied monitoring concept, including monitoring data and calculation methods.
- 3. <u>Project participants</u> should submit the completed version of the CDM-AR-PDD, together with attachments if necessary, to an accredited <u>designated operational entity</u> for <u>validation</u>. The <u>designated operational entity</u> then examines the adequacy of the information provided in the CDM-AR-PDD, especially whether it satisfies the relevant modalities and procedures concerning the <u>proposed A/R CDM project activity</u>. Based on this examination, the <u>designated operational entity</u> makes a decision regarding <u>validation</u> of the project.
- 4. Bearing in mind paragraph 6 of the CDM modalities and procedures, project participants shall submit documentation that contains confidential/proprietary information in two versions:
  - One marked up version where all confidential/proprietary parts shall be made illegible by the project participants (e.g. by covering those parts with black ink) so that this can be made publicly available;
  - A second version containing all information that shall be treated as strictly confidential by all handling this documentation (DOEs/AEs, Board members and alternates, panel/committee and working group members, external experts requested to consider such documents in support of work for the Board, and the secretariat).

<sup>&</sup>lt;sup>1</sup> Applied mutatis mutandis in the CDM A/R modalities and procedures.







EB 42 Report Annex 12 Page 6

B. Specific guidelines for completing the Project Design Document for afforestation and reforestation project activities (CDM-AR-PDD)

# CONTENTS PROJECT DESIGN DOCUMENT FOR AFFORESTATION AND REFORESTATION PROJECT ACTIVITIES (CDM-AR-PDD)

- A. General description of the proposed A/R CDM project activity
- B. Duration of the A/R CDM project activity / crediting period
- C. Application of an approved baseline and monitoring methodology
- D. Estimation of *ex ante* <u>net anthropogenic GHG removals by sinks</u> and estimated amount of <u>net anthropogenic GHG removals by sinks</u> over the chosen <u>crediting period</u>
- E. Monitoring plan
- F. Environmental impacts of the proposed A/R CDM project activity
- G. Socio-economic impacts of the proposed A/R CDM project activity
- H. Stakeholders' comments

#### Annexes

- Annex 1: Contact information on participants in the proposed A/R CDM project activity
- Annex 2: Information regarding public funding
- Annex 3: Baseline information
- Annex 4: Monitoring plan information



CDM - Executive Board



EB 42 Report Annex 12 Page 7

#### SECTION A. General description of the proposed A/R CDM project activity:

#### A.1. Title of the proposed <u>A/R CDM project activity</u>:

>>

#### Please indicate:

- The title of the A/R CDM project activity;
- The version number of the document;
- The date of the document.

#### A.2. Description of the proposed A/R CDM project activity:

>>

#### Please include in the description:

- The purpose of the proposed <u>A/R CDM project activity</u>;
- Explain how the proposed project activity is undertaken e.g. what is being done and by whom;
- The view of the <u>project participants</u> on the contribution of the proposed <u>A/R CDM</u> <u>project activity</u> to sustainable development (max. one page).

#### A.3. Project participants:

>>

Please list <u>project participants</u> and Party(ies) involved and provide contact information in Annex 1. Information shall be indicated using the following tabular format.

Name of Party involved (*) ((host) indicates a Host Party)	Private and/or public entity(ies) project participants (*) (as applicable)	Indicate if the Party involved wishes to be considered as a project participant (Yes/No)
Name A (host)	<ul><li>Private entity A</li><li>Public entity A</li></ul>	No
Name B	- None	Yes
Name C	- None	No

(\*) In accordance with the CDM A/R modalities and procedures, at the time of making the CDM-AR-PDD public at the stage of validation, a Party involved may or may not have provided its <u>approval</u>. At the time of requesting registration, the approval by the Party(ies) involved is required.

Note: When the CDM-AR-PDD is prepared to support a proposed new baseline and monitoring methodology (form CDM-AR-NM), at least the Host Party(ies) and any known project participant (e.g. those proposing a new methodology) shall be identified.



CDM - Executive Board



EB 42 Report Annex 12 Page 8

A.4. Description of physical location and boundaries of the A/R CDM project activity:	

#### A.4.1. Location of the proposed A/R CDM project activity:

A.4.1.1. <u>Host Party</u>(ies):

>>

A.4.1.2. Region/State/Province etc.:

>>

A.4.1.3. City/Town/Community etc:

>>

A.4.1.4. Detailed geographic delineation of the <u>project boundary</u>, including information allowing the unique identification(s) of the proposed <u>A/R CDM project activity</u>:

>>

The "<u>project boundary</u>" geographically delineates the <u>A/R CDM project activity</u> under the control of the project participants.

The <u>A/R CDM project activity</u> may contain more than one discrete area of land. If an <u>A/R CDM project activity</u> contains more than one discrete area of land:

- Each discrete area of land should have a unique geographical identification;
- The boundary should be defined for each discrete area and should not include the areas in between these discrete areas of land.

### A.5. Technical description of the A/R CDM project activity:

A.5.1. Description of the present environmental conditions of the area planned for the proposed <u>A/R CDM project activity</u>, including a concise description of climate, hydrology, soils, ecosystems (including land use):

>>

Provide a concise description of present environmental conditions of the A/R CDM project activity area including a description of climate, hydrology, soils and ecosystems.

A. 5.2. Description of the presence, if any, of rare or endangered species and their habitats:

>>

A.5.3. Species and varieties selected for the proposed A/R CDM project activity:

>>

#### A.5.4. Technology to be employed by the proposed A/R CDM project activity:

>>

This section should include a description of the environmentally safe and sustainable/renewable technologies and know-how which will be employed by the project, as well as other technical information that may be used to assess the applicability of the selected baseline and monitoring methodology to the proposed A/R CDM project activity.





CDM - Executive Board

EB 42 Report Annex 12 Page 9

#### A.5.5. Transfer of technology/know-how, if applicable:

>>

This section should include a description of the technologies and know-how which will be transferred to the Host Party(ies).

#### A.5.6. Proposed measures to be implemented to minimize potential <u>leakage</u>:

>>

This section should include a short description of measures that may be applied to minimize the potential leakage.

## A.6. Description of legal title to the land, current land tenure and rights to tCERs / ICERs issued for the proposed <u>A/R CDM project activity</u>:

>>

This section should include a short description (or list) of legal title/s to the land, current land tenure and rights to tCERs/ICERs issued for the proposed A/R CDM project activity. It should allow determination who will be owner of the tCERs/ICERs issued for the proposed A/R CDM project activity.

#### A.7. Assessment of the eligibility of the land:

>>

Please demonstrate that each discrete area of land to be included in the boundary is eligible for an A/R CDM project activity following the requirements of the applied methodology.

Please apply the latest approved version of the "procedure to define the eligibility of lands for aforestation and reforestation project activities".

In applying the A/R CDM definition of "forest" to stands with several storeys of trees differing in height, then the "forest" may comprise trees from different storeys that in combination meet both the crown cover (or equivalent stocking level) and height thresholds selected by the Host Party and reported to the Executive Board through its designated national authority for the CDM (EB 32, paragraph 44).

#### A.8. Approach for addressing non-permanence:

>>

In accordance with paragraph 38 and Section K of the CDM A/R modalities and procedures, please specify which of the following approaches to address non-permanence has been selected:

- Issuance of tCERs:
- Issuance of ICERs.





CDM - Executive Board

EB 42 Report Annex 12 Page 10

### A.9. Estimated amount of <u>net anthropogenic GHG removals by sinks</u> over the chosen <u>crediting</u> <u>period</u>:

Summary of	Summary of results obtained in Sections C.5., D.1. and D.2.								
Year	Estimation of baseline net GHG removals by sinks (tonnes of CO <sub>2</sub> -e)	Estimation of actual net GHG removals by sinks (tonnes of CO2-e)	Estimation of leakage (t <del>onnes</del> <del>of</del> CO <sub>2</sub> -e)	Estimation of net anthropogenic GHG removals by sinks (t <del>onnes</del> of CO <sub>2</sub> -e)					
Year A									
Year B									
Year C									
Year									
Total (tonnes of CO <sub>2</sub> - e)									

#### A.10. Public funding of the proposed A/R CDM project activity:

>>

In case public funding from Parties included in Annex I is involved, please provide in Annex 2 information on sources of public funding for the <u>project activity</u> from Parties included in Annex I which shall provide an affirmation that such funding does not result in a diversion of official development assistance and is separate from and is not counted towards the financial obligations of those Parties.

Note: When the CDM-AR-PDD is filled in support of a proposed new methodology (form CDM-AR-NM), it is to be indicated whether public funding from Parties included in Annex I is likely to be involved indicating the Party(ies) to the extent possible.



CDM - Executive Board



EB 42 Report Annex 12 Page 11

#### **SECTION B.** Duration of the A/R CDM project activity / crediting period:

#### B.1. Starting date of the proposed A/R CDM project activity and of the crediting period:

>>

The <u>starting date of an A/R CDM project activity</u> is the date on which the implementation or real action of an <u>A/R CDM project activity</u> begins, resulting in <u>actual net GHG removals by sinks</u>. Please justify the starting date and provide any relevant documentation. Note that crediting period starts at the starting date of the project activity.

Please note that the Board, at its twenty-first meeting, clarified that provisions of paragraphs 12 and 13 of decision 3/CMP.1 do not apply to A/R CDM project activities. An A/R CDM project activity starting after 1 January 2000 can also be validated and registered after 31 December 2005 as long as the first verification of the project activity occurs after the date of registration of this project activity. Given that the crediting period starts at the same date as the starting date of the project activity, the projects starting 2000 onwards can accrue tCERs/ICERs as of the starting date.

#### B. 2. Expected operational lifetime of the proposed A/R CDM project activity:

>>

Please state the expected <u>operational lifetime</u> of the proposed <u>A/R CDM project activity</u> in years and months as appropriate.

#### **B.3.** Choice of crediting period:

>>

Please state whether the proposed A/R CDM project activity will use a renewable or a fixed crediting period and complete B.3.1 or B.3.2 accordingly. B.3.1 and B.3.2 are mutually exclusive – please select only one of them.

#### B.3.1. Length of renewable crediting period (in years and months), if selected:

>>

Each <u>crediting period</u> shall be a maximum of twenty (20) years and may be renewed at most two times, provided that, for each renewal, a designated operational entity determines and informs the Executive Board that the original project baseline is still valid or has been updated taking account of new data where applicable.

Please state whether the renewable crediting period is selected. If yes, please state the length of the crediting period in years and months.

#### B.3.2. Length of fixed crediting period, (in years and months), if selected:

>>

The fixed <u>crediting period</u> shall be at most thirty (30) years. Please state whether the <u>fixed</u> <u>crediting period</u> is selected. If yes, please state the length of the <u>crediting period</u> in years and months.





CDM - Executive Board



EB 42 Report Annex 12 Page 12

#### SECTION C. Application of an approved baseline and monitoring methodology:

>>

Where <u>project participants</u> wish to propose a <u>new baseline and monitoring methodology</u>, please complete the form "Proposed New Baseline and Monitoring Methodology for A/R: <u>Baseline and Monitoring"</u>(CDM-AR-NM) in accordance with the procedures for submission and consideration of proposed new methodologies (see Part III of these Guidelines).

### C.1. Title and reference of the <u>approved baseline and monitoring methodology</u> applied to the proposed A/R CDM project activity:

>>

Please refer to the UNFCCC CDM website for the title and reference list as well as the details of selected approved baseline and monitoring methodology.<sup>2</sup>

#### Please indicate:

- The approved AR methodology and the version of the methodology that is used (e.g. "Version 02 of AR-AM0001");
- Any methodologies or tools which the approved methodology draws upon and their version (e.g. "Version 01 of the tool for demonstration and assessment of additionality").

Note: The selected approved <u>baseline and monitoring methodology</u> becomes an integral part of the CDM-AR-PDD. There is no need to repeat the methodology in the CDM-AR-PDD. Please refer to the methodology via name and number of sections, number of equations, number of tables, etc.

### C.2. Assessment of the applicability of the selected approved methodology to the proposed A/R CDM project activity and justification of the choice of the methodology:

>>

Use this section to show that the proposed AR CDM project activity meets each of the applicability conditions of the selected methodology.

#### In addition:

- If the applicability conditions of the selected methodology do not explicitly
  ensure that carbon stocks in carbon pools, which are not considered in the
  methodology, will not decrease as a result of the project activity, show and
  justify that neglecting these carbon pools is appropriate and conservative for
  the proposed AR project activity;
- If the applicability conditions of the selected methodology do not explicitly ensure that sources of GHG emissions, which are not considered in the methodology, will not increase as a result of the project activity, show and justify that neglecting these emission sources is appropriate because they are not significant. (For example, explain that only small quantities of fertilizer are used.);

<sup>&</sup>lt;sup>2</sup> If new <u>baseline and monitoring methodology</u> is proposed, please complete the form for "Proposed New Baseline and Monitoring Methodology for A/R (CDM-AR-NM).



CDM - Executive Board



EB 42 Report Annex 12 Page 13

Justify that the characteristics of the project (i.e. the specific way of site preparation, species composition of planted trees, displacement of certain types of pre-project activities) match appropriately with the approaches in the selected approved methodology in terms of availability of data, models/approaches used to estimate changes of carbon stocks.

Justify and document the rationales and assumptions in a transparent manner. Explain which documentation has been used to support the justification and provide the references to the documentation or include the documentation as a separate annex.

### C.3. Assessment of the selected carbon pools and emission sources of the approved methodology to the proposed CDM project activity:

>>

Where the selected methodology offers an option to exclude certain choice of carbon pools and emissions sources, this section should include an assessment of the appropriateness of choice of carbon pools and emission sources selected to the project activity.

#### C.4. Description of strata identified using the ex ante stratification:

>>

Describe results of application of the *ex ante* stratification procedure as provided in Section II.3. of the selected approved methodology. Do not copy the *ex ante* stratification procedure Section II.3. to the PDD.

#### C.5. Identification of the baseline scenario:

>>

Where the applied methodology requires use of the "Combined tool to identify the baseline scenario and demonstrate additionality in A/R CDM project activities" description of the identified baseline scenario for each stratum and assessment of additionality may be presented in Section C.6 and this section can be left blank.

### C.5.1. Description of the application of the procedure to identify the most plausible baseline scenario (separately for each stratum defined in C.4.):

>>

Describe how Section II.4. of the selected approved methodology is applied in order to identify the <u>baseline scenario</u>. Where the procedure involves several steps, describe how each step is applied and transparently document the outcome of each step. Explain and justify key assumptions and rationales. Provide relevant documentation or references. Illustrate in a transparent manner all data used to determine baseline scenarios (variables, parameters, data sources, etc.), preferably in a tabulare form.

You may wish to refer to the information provided in Section A of this document. Do not copy the information from Section A here.







EB 42 Report Annex 12 Page 14

## C.5.2. Description of the identified <u>baseline scenario</u> (separately for each stratum defined in Section C.4.):

>>

Describe the most plausible baseline scenario for each stratum, as resulting from the application of the procedures to identify the baseline scenario. Show that the baseline scenarios differ among strata identified in the stratification procedure. If baseline scenarios are similar between strata, consider a decrease in the number of strata and repeat the application of the procedure to identify the most plausible baseline scenario. Please take into account that stratification during monitoring may be different from the *ex ante* stratification for the purpose provided here.

#### C.6. Assessment and demonstration of additionality:

>>

Describe the application of the procedure to assess and demonstrate additionality according to the selected approved <u>baseline and monitoring methodology</u>. Where the procedure involves several steps, describe how each step is applied and transparently document the outcome of each step. Explain and justify key assumptions and rationales. Provide relevant documentation or references. Illustrate in a transparent manner all data used to determine baseline scenarios (variables, parameters, data sources, etc), preferably in a table form.

Compare the baseline scenario as identified above against the project scenario. Use (refer to) information provided e.g. in Section A. Show that the project scenario could not happen in absence of the A/R CDM project activity.

If the starting date of the project activity is before the date of validation, provide evidence that the incentive from the CDM was seriously considered in the decision to proceed with the project activity. This evidence shall be based on (preferably official, legal and/or other corporate) documentation that was available at, or prior to, the start of the project activity.

#### C.7. Estimation of the ex ante baseline net GHG removals by sinks:

>>

Calculate the *ex ante* <u>baseline net GHG removals by sinks</u> for the chosen <u>crediting period</u> using the approach provided in the selected <u>approved baseline and monitoring methodology</u>. Use a stepwise approach and name components being calculated. List numerical values and sources of all data used in the above calculation (use table provided below).

Data used for calculation of the *ex ante* <u>baseline net GHG removals by sinks</u> shall be archived for 2 years following the end of the (last) <u>crediting period</u>.


Header of tables and titles of columns shall not be modified and columns shall not be deleted. Please add rows to the table below, as needed.

ID number <sup>3</sup>	Data / parameter variable	Data unit	Value applied	Data Source	Comment

<sup>&</sup>lt;sup>3</sup> Please provide ID number for cross-referencing in the PDD.









EB 42 Report Annex 12 Page 15

Under comment, include at least: measured (m), estimated (e) or default (d)<sup>4</sup>. All data shall be archived in electronic and paper form. Use ID numbers for reference.

Please present final results of your calculations using the following tabular format.						
Year	Annual estimation of baseline net					
	anthropogenic GHG removals by sinks in					
	t <mark>onnes</mark> <mark>of</mark> CO₂-e					
Year A						
Year B						
Year C						
Year						
Total estimated baseline net GHG						
removals by sinks (t <del>onnes</del> of CO2-						
e)						
Total number of crediting years						
Annual average over the crediting						
period of estimated baseline net						
GHG removals by sinks (tonnes of						
CO2-e)						

C.8. Date of completion of the baseline study and the name of person(s)/entity(ies) determining the <u>baseline</u>:

>>

\_

<sup>&</sup>lt;sup>4</sup> Please provide full reference to data source.





CDM - Executive Board

EB 42 Report Annex 12 Page 16

SECTION D. Estimation of ex ante actual net GHG removals by sinks, leakage and estimated amount of net anthropogenic GHG removals by sinks over the chosen crediting period:

#### D.1. Estimate of the ex ante actual net GHG removals by sinks:

>>

The actual net GHG removals by sinks is the sum of verifiable changes in carbon stocks, minus the increase in emissions of the GHGs measured in units of CO<sub>2</sub> equivalent by the sources that are increased as an attributable result of the implementation of the proposed A/R CDM project activity within the project boundary.

Calculate the *ex ante* actual net GHG removals by sinks for the chosen <u>crediting period</u> using the approach provided in the selected <u>approved baseline and monitoring methodology</u> (annually, for each gas, pool, source, in units of CO<sub>2</sub> equivalent). Use a stepwise approach and name components being calculated. List numerical values and sources of all data used in the above calculation. Refer to, but do not copy, pieces of the selected approved methodology, unless necessary.

#### D.2. Estimate of the ex ante leakage:

>>

Leakage is defined as: the increase of anthropogenic emissions by sources of GHG which occurs outside the <u>project boundary</u>, and that is <u>measurable and attributable</u> to the proposed <u>A/R CDM project activity</u>.

Calculate the *ex ante* leakage for the chosen <u>crediting period</u> using the approach provided in the selected <u>approved baseline and monitoring methodology</u> (annually, for each gas, pool, source, in units of CO<sub>2</sub> equivalent). Use a stepwise approach and name components being calculated. List numerical values and sources of all data used in the above calculation. Refer to, but do not copy, pieces of the selected approved methodology, unless necessary.



CDM - Executive Board



EB 42 Report Annex 12 Page 17

#### **SECTION E.** Monitoring plan:

#### **E.1.** Monitoring of the project implementation:

#### E.1.1. Monitoring of forest establishment and management:

>>

Please list data that shall be collected during monitoring of forest establishment and management. If applicable, refer to data dealt with in other sections of the monitoring plan.

Please state if not applicable.

Monitored data shall be archived for 2 years following the end of the (last) <u>crediting period</u>.

If any measurements do not follow typical practices described in forest mensuration of forest inventory manuals then describe them under comment.

Header of tables and titles of columns shall not be modified and columns shall not be deleted. Please add rows to the table below, as needed.

ID number <sup>5</sup>	Data / parameter variable	Data unit	Measured (m), calculated (c) estimated (e) or default (d) <sup>6</sup>	Recording frequency	Number of data points/ Other measure of number of collected data	Comment

#### **E.2.** Sampling design and stratification:



Describe results of application of the *ex post* stratification procedure as provided in Section III.2. of the selected approved <u>baseline and monitoring methodology</u>. Do not copy and paste the above-mentioned section.

If stratification as required in this section is identical to that provided in Section C.4. of the PDD, it is sufficient to refer to it.

Calculate number of samples and propose their distribution (by each stratum) over the A/R CDM project area.

### E.3. Monitoring of the <u>baseline net GHG removals by sinks</u>, if required by the selected approved methodology:

>>

Please state if monitoring of the baseline net GHG removals by sinks is required by the selected approved <u>baseline and monitoring methodology</u>. If not, skip Sections E.3.1 and E.3.2.

<sup>&</sup>lt;sup>5</sup> Please provide ID number for cross-referencing in the PDD.

<sup>&</sup>lt;sup>6</sup> Please provide full reference to data source.







EB 42 Report Annex 12 Page 18

## E.3.1. Monitoring of the <u>baseline net GHG removals by sinks</u> (before start of the project), if required:



If the selected approved baseline and monitoring methodology requires monitoring of the baseline net GHG removals by sinks before the project is started, describe application of procedure for selection of sample plots and list all data which will be collected or used for this purpose (use table provided below). Refer to, but do not copy, pieces of the selected approved methodology, unless necessary.

Please state if not applicable.

Monitored data shall be archived for 2 years following the end of the (last) <u>crediting period</u>.

If any measurements do not follow typical practices described in forest mensuration of forest inventory manuals then describe them under comment.

Header of tables and titles of columns shall not be modified and columns shall not be deleted. Please add rows to the table below, as needed.

ID number <sup>7</sup>	Data / parameter variable	Data unit	Measured (m), calculated (c) estimated (e) or default (d) <sup>8</sup>	Recording frequency	Number of sample plots at which the data will be monitored	Comment
			ueraurt (u)		momtoreu	

#### E.4. Monitoring of the actual net GHG removals by sinks:

E.4.1. Data to be collected in order to monitor the verifiable changes in carbon stock in the <u>carbon pools</u> within the <u>project boundary</u> resulting from the proposed <u>A/R CDM project activity</u>:



Monitored data shall be archived for 2 years following the end of the (last) crediting period.

If any measurements do not follow typical practices described in forest mensuration of forest inventory manuals then describe them under comment.

Header of tables and titles of columns shall not be modified and columns shall not be deleted. Please add rows to the table below, as needed.

<sup>&</sup>lt;sup>7</sup> Please provide ID number for cross-referencing in the PDD.

<sup>&</sup>lt;sup>8</sup> Please provide full reference to data source.





**Executive Board** 





EB 42 Report Annex 12 Page 19

ID number <sup>9</sup>	Data / <mark>parameter</mark> <del>variable</del>	Data unit	Measured (m), calculated (c) estimated (e) or default (d) <sup>10</sup>	Recording frequency	Number of sample plots at which the data will be monitored	Comment

If the monitored data are already presented in one of the tables above, please provide only information on: ID number, Data/parameter variable, Data unit (unless other details are different). Under Comment, please provide reference to the relevant table containing full information about the data.

E.4.2. Data to be collected in order to monitor the GHG emissions by the sources, measured in units of CO<sub>2</sub> equivalent, that are increased as a result of the implementation of the proposed A/R CDM project activity within the project boundary:

Monitored data shall be archived for 2 years following the end of the (last) crediting period.

If any measurements do not follow typical practices described in forest mensuration of forest inventory manuals then describe them under comment.

Header of tables and titles of columns shall not be modified and columns shall not be deleted. Please add rows to the table below, as needed.

ID number <sup>11</sup>	Data / parameter <del>variable</del>	Data unit	Measured (m), calculated (c) estimated (e) or default (d) <sup>12</sup>	Recording frequency	Number of sample plots at which the data will be monitored	Comment

If the monitored data are already presented in one of the tables above, please provide only information on: ID number, Data/parameter variable, Data unit (unless other details are different). Under Comment, please provide reference to the relevant table containing full information about the data.

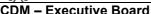
<sup>&</sup>lt;sup>9</sup> Please provide ID number for cross-referencing in the PDD.

<sup>&</sup>lt;sup>10</sup> Please provide full reference to data source.

<sup>&</sup>lt;sup>11</sup> Please provide ID number for cross-referencing in the PDD.

<sup>&</sup>lt;sup>12</sup> Please provide data source.







EB 42 Report Annex 12 Page 20

#### E.5. Leakage:

>>

Please state if monitoring of <u>leakage</u> is required by the selected <u>approved baseline and monitoring methodology</u>.

E.5.1. If applicable, please describe the data and information that will be collected in order to monitor <u>leakage</u> of the proposed <u>A/R CDM project activity</u>:

>>

Monitored data shall be archived for 2 years following the end of the (last) <u>crediting period</u>.

If any measurements do not follow typical practices described in forest mensuration of forest inventory manuals then describe them under comment.

Header of tables and titles of columns shall not be modified and columns shall not be deleted. Please add rows to the table below, as needed.

ID number <sup>13</sup>	Data / parameter variable	Data unit	Measured (m), calculated (c) estimated (e) or default (d) <sup>14</sup>	Recording frequency	Number of data points	Comment

If the monitored data are already presented in one of the tables above, please provide only information on: ID number, Data/parameter variable, Data unit (unless other details are different). Under Comment, please provide reference to the relevant table containing full information about the data.

E.5.2. Please specify the procedures for the periodic review of implementation of activities and measures to minimize <u>leakage</u>, if required by the selected approved methodology:

>>

E.6. Provide any additional quality control (QC) and quality assurance (QA) procedures undertaken for data monitored, not included in Sections E.1.3: E1.1, E.3.1 (if applicable), E.4.1, E.4.2 and E.5.1:

Data (Indicate ID number)	Uncertainty level of data (High/Medium/Low)	Explain QA/QC procedures planned for these data, or why such procedures are not necessary

<sup>&</sup>lt;sup>13</sup> Please provide ID number for cross-referencing in the PDD.

<sup>&</sup>lt;sup>14</sup> Please provide full reference to data source.



**CDM - Executive Board** 

EB 42 Report Annex 12 Page 21

E.7. Please describe the operational and management structure(s) that the project operator will implement in order to monitor <u>actual GHG removals by sinks</u> and any <u>leakage</u> generated by the proposed <u>A/R CDM project activity</u>:

>>

E.8. Name of person(s)/entity(ies) applying the monitoring plan:

>>

Please provide contact information and indicate if the person/entity is also a <u>project</u> <u>participant</u> listed in Annex 1 of this document.





CDM - Executive Board

EB 42 Report Annex 12 Page 22

### SECTION F. Environmental impacts of the proposed A/R CDM project activity:

F.1. Documentation on the analysis of the environmental impacts, including impacts on biodiversity and natural ecosystems, and impacts outside the <u>project boundary</u> of the proposed <u>A/R CDM project activity</u>:

>>

This analysis should include, where applicable, information on, *inter alia*, hydrology, soils, risk of fires, pests and diseases. Please attach the relevant documentation to the CDM-AR-PDD.

F.2. If any negative impact is considered significant by the <u>project participants</u> or the <u>Host Party</u>, a statement that <u>project participants</u> have undertaken an environmental impact assessment, in accordance with the procedures required by the <u>Host Party</u>, including conclusions and all references to support documentation:

>>

Please attach the documentation to the CDM-AR-PDD (if applicable).

F.3. Description of planned monitoring and remedial measures to address significant impacts referred to in Section F.2 above:

>>





CDM - Executive Board

EB 42 Report Annex 12 Page 23

#### SECTION G. Socio-economic impacts of the proposed A/R CDM project activity:

>>

G.1. Documentation on the analysis of the major socio-economic impacts, including impacts outside the <u>project boundary</u> of the proposed A/R CDM <u>project activity</u>:

>>

This analysis should include, where applicable, information on, *inter alia*, local communities, indigenous peoples, land tenure, local employment, food production, cultural and religious sites and access to fuelwood and other forest products. Please attach the documentation to the CDM-AR-PDD.

G.2. If any negative impact is considered significant by the <u>project participants</u> or the <u>Host Party</u>, a statement that <u>project participants</u> have undertaken a socio-economic impact assessment, in accordance with the procedures required by the <u>Host Party</u>, including conclusions and all references to supporting documentation:

>>

Please attach the documentation to the CDM-AR-PDD (if applicable).

G.3. Description of planned monitoring and remedial measures to address significant impacts referred to in Section G.2 above:

>>





CDM - Executive Board

EB 42 Report Annex 12 Page 24

#### **SECTION H. Stakeholders' comments:**

#### H.1. Brief description of how comments by local stakeholders have been invited and compiled:

>>

Please describe the process by which comments by local stakeholders have been invited and compiled. An invitation for comments by local <u>stakeholders</u> shall be made in an open and transparent manner, in a way that facilitatesies comments to be received from local <u>stakeholders</u> and allows for a reasonable time for comments to be submitted. In this regard, <u>project participants</u> shall describe an <u>A/R CDM project activity</u> in a manner which allows the local <u>stakeholders</u> to understand the proposed <u>A/R CDM project activity</u>, taking into account confidentiality provisions of the CDM modalities and procedures.

#### H.2. Summary of the comments received:

>>

Please identify stakeholders that have made comments and provide a summary of these comments.

#### H.3. Report on how due account was taken of any comments received:

>>

Please explain how due account have been taken of comments received from stakeholders.





**CDM – Executive Board** 

EB 42 Report Annex 12 Page 25

#### Annex 1

# CONTACT INFORMATION ON PARTICIPANTS IN THE PROPOSED $\underline{A/R}$ $\underline{CDM}$ $\underline{PROJECT}$ $\underline{ACTIVITY}$

Organization	
Organization:	
Street/P.O.Box:	
Building:	
City:	
State/Region:	
Postfix/ZIP:	
Country:	
Telephone:	
FAX:	
E-Mail:	
URL:	
Represented by:	
Title:	
Salutation:	
Last Name:	
Middle Name:	
First Name:	
Department:	
Mobile:	
Direct FAX:	
Direct Tel:	
Personal E-Mail:	



CDM - Executive Board



EB 42 Report Annex 12 Page 26

#### Annex 2

#### INFORMATION REGARDING PUBLIC FUNDING

Please provide information from Parties included in Annex 1(above) on sources of public funding for the proposed <u>A/R CDM project activity</u>, which shall provide an affirmation that such funding does not result in a diversion of official development assistance and is separate from and is not counted towards the financial obligations of those Parties.

#### Annex 3

#### **BASELINE INFORMATION**

Annex 3 shall provide any relevant information not included in Section C or in the selected approved baseline and monitoring methodologyies. Please state if Annex 3 is left intentionally blank.

#### **ANNEX 4**

#### MONITORING INFORMATIONPLAN

Please provide any further background information used in the application of the monitoring methodology. This may include tables with time series data, additional documentation of measurement procedures, etc.

#### According to FCCC/KP/CMP/2005/8/Add.1, Para 25:

Project participants shall include, as part of the project design document, a monitoring plan that provides for:

- (a) The collection and archiving of all relevant data necessary for estimating or measuring the actual net greenhouse gas removals by sinks during the crediting period. The monitoring plan shall specify techniques and methods for sampling and measuring individual carbon pools and greenhouse gas emissions by sources included in the actual net greenhouse gas removals by sinks, that reflect commonly accepted principles and criteria concerning forest inventory;
- (b) The collection and archiving of all relevant data necessary for determining the baseline net greenhouse gas removals by sinks during the crediting period. If the project uses control plots for determining the baseline, the monitoring plan shall specify techniques and methods for sampling and measuring individual carbon pools and greenhouse gas emissions by sources;
- (c) The identification of all potential sources of, and the collection and archiving of data on, leakage during the crediting period;
- (d) The collection and archiving of information relating to the planned monitoring and remedial measures referred to in paragraph 12 (c) M&P;
- (e) Collection of transparent and verifiable information to demonstrate that any choice



CDM - Executive Board

EB 42 Report Annex 12 Page 27

- made in paragraph 21 M&P does not increase the net anthropogenic greenhouse gas removals by sinks
- (a) Changes in circumstances within the project boundary that affect legal title to the land or rights of access to the carbon pools
- (b) Quality assurance and control procedures for the monitoring process;
- (c) Procedures for the periodic calculation of the net anthropogenic greenhouse gas removals by sinks due to the afforestation or reforestation project activity and documentation of all steps involved in those calculations, and for the periodic review of implementation of activities and measures to minimize leakage.

A monitoring plan that meets the requirements as listed above shall include:

- (i) Identification of data needs and data quality with regard to accuracy, comparability, completeness and validity;
- (ii) Methodologies to be used for data collection and monitoring, including quality assurance and quality control provisions for monitoring, collecting, reporting, and assurance that verification does not coincide with peaks in carbon stocks;
- (iii) In the case of a new monitoring methodology, a description of the methodology, including an assessment of strengths and weaknesses of the methodology and whether or not it has been applied successfully elsewhere;
- (iv) Collection of other information as required to comply with the requirements above.

Annex 4: Monitoring Plan shall provide any information requested above but not included in Section E: Monitoring Plan and the selected approved baseline and monitoring methodologies. Please state if Annex 4 is left intentionally blank.



CDM - Executive Board



EB 42 Report Annex 12 Page 28

### PART III: PROPOSED NEW BASELINE AND MONITORING METHODOLOGY FOR AFFORESTATION AND REFORESTATION

### A. Information note for Proposed New Methodology for afforestation and reforestation project activities (CDM-AR-NM)

- 1. Before considering the proposal of a new baseline and monitoring methodology, the list of approved A/R methodologies should be checked by the project proponents to verify whether an approved baseline and monitoring methodology could be used, or used with modifications, for the proposed project activity. In case modifications are required, please, refer to the guidance provided by the Executive Board on criteria for the consolidation and revision of the approved methodologies (EB 27, Annex 10) and when to request a revision, clarification or deviation to an approved methodology (EB 31, Annex 12). This guidance is available at <a href="http://cdm.unfccc.int/EB/index.html">http://cdm.unfccc.int/EB/index.html</a>.
- 2. A strong link between <u>baseline and monitoring methodologies</u> is to be provided. New baseline and monitoring methodologies shall be proposed and approved together.
- 3. The form "proposed new <u>baseline and monitoring methodologyies</u> for A/R" (CDM-AR-NM) is to be used to propose a new baseline methodology and a new monitoring methodology. This form shall fully and completely describe the <u>baseline and monitoring methodologyies</u>. The most recent version of this form may be obtained from the "forms" section of the UNFCCC CDM website <a href="http://cdm.unfccc.int/edm">http://cdm.unfccc.int/edm</a> or from the UNFCCC secretariat by e-mail (cdm-info@unfccc.int) or in print via fax (+49-228-815-1999).
- 4. The form "proposed new <u>baseline and monitoring methodologyies</u> for A/R" (CDM-AR-NM) shall be accompanied by a "Project Design Document for A/R" (CDM-AR-PDD) with sections A-E completed, in order to demonstrate the application of the proposed new methodologyies to a proposed A/R CDM project activity.
- 5. The form "proposed new <u>baseline and monitoring methodologyies</u> for A/R" (CDM-AR-NM) shall be submitted to the Executive Board in accordance with "Procedures for submission and consideration of a proposed new A/R methodology". For the most recent version of the procedures, please refer to procedures page of the UNFCCC CDM website <a href="http://cdm.unfccc.int/edm">http://cdm.unfccc.int/edm</a>>.
- 6. Each proposed new set of baseline and monitoring methodologyies should use a separate form "proposed new baseline and monitoring methodologyies for A/R" (CDM-AR-NM). "Proposed new baseline and monitoring methodologyies for A/R" (CDM-AR-NM) forms for several new baseline and monitoring methodologies may be submitted together with the same CDM-AR-PDD for several components of a proposed project activity.




CDM - Executive Board



- 7. For additional guidance on aspects to be covered in the description of a new methodology, please refer to guidance and clarifications by the Executive Board on the "guidance clarifications" section of the UNFCCC CDM website and the "CDM Glossary of Terms". Project participants are encouraged to use, as appropriate and to the extent possible, the Intergovernmental Panel on Climate Change (IPCC) Good Practice Guidance (GPG) for Land Use, Land-Use Change and Forestry (LULUCF).
- 8. Project participants shall refrain from providing glossaries or using key terminology not used in the documents of the Conference of the Parties (COP) or the CDM glossary and refrain from rewriting the instructions on the forms.
- 9. The "methodology procedure" sections shall:
  - (a) Be completed in a fashion that can be readily used as an approved methodology. This requires use of appropriate format, tone and level of specificity. Text shall be clear and succinct, well written and logically sequenced. It shall describe the procedures in a manner that is sufficiently explicit to enable the methodology to carried out by a methodology user, applied to projects unambiguously and reproduced by a third party. It shall be possible for projects following the methodology to be subjected to a validation and/or verification study. Methodology developers should review and be familiar with methodologies approved by the CDM Executive Board (please refer to the section on methodologies in the UNFCCC CDM website).
  - (b) Be generally appropriate for the entire group of <u>project activities</u> that satisfy the specified applicability conditions. A new methodology should therefore stand independently from the specific project activity proposed in the draft CDM-AR-PDD with which the new methodology is being submitted. The methodology should not make direct reference to, or depend on characteristics of, the specific <u>project activity</u> being proposed in the draft CDM-AR-PDD. It should not refer to specific <u>project activities</u> or locations, project-specific conditions or project-specific parameters. This project-specific information should be described in the draft CDM-AR-PDD, however, it can be referred to in the explanation/justification section to help describe the methodology.
  - (c) Present the methodology steps as one might present a recipe. In doing so, clearly state what the methodology user must do and what information must be presented in the resulting CDM-AR-PDD. It should include all algorithms, formulae, and step-by-step procedures needed to apply the methodology and validate the project activity, i.e. calculating <u>baseline</u>, project and <u>leakage</u> emissions. The completed form shall provide stand-alone replicable methodologies, and avoid reference to any secondary documents other than EB-approved tools and methodologies.
  - (d) Indicate precisely what information the project proponent must report in the draft CDM-AR-PDD and/or in monitoring reports.
  - (e) Support important procedures and concepts with equations and diagrams. Non-essential information should be avoided.

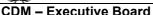






- (f) Refer by name and reference number to approved methodologies and tools if they are used in whole or in part in this methodology. Relevant sections can be cited specifically, but do not need to be repeated. Any proposed modifications and/or additions to approved tools and methodologies need to be clearly highlighted. Project proponents are encouraged to use, to the extent feasible, the tools approved by the Executive Board. The approved tools are available on <a href="http://cdm.unfccc.int/Reference/tools">http://cdm.unfccc.int/Reference/tools</a>.
- (g) Specify, for all formulae/algorithms and/or models:
  - The variables used (e.g. species, tree density, growth rates.);
  - The spatial resolution of data (e.g. local, regional, national, etc.);
  - The vintage of data (relative to project crediting period).
- (h) Use common formats for equations and terms and international system units (SI units);
- (i) Specify, for the data sources and assumptions:
  - Where the data are obtained (official statistics, expert judgement, proprietary data, IPCC GPG for LULUCF, commercial data and scientific literature, etc.);
  - The assumptions used.
- (j) Clearly specify data requirements and sources, as well as procedures to be followed if expected data are unavailable. For instance, the methodology could point to a preferred data source (e.g. national statistics for the past 5 years), and indicate a priority order for use of additional data (e.g. using longer time series) and/or fall back data sources to preferred sources (e.g. private, international statistics, etc.);
- (k) Include instructions to assist in implementing the methodology in a conservative manner where logical or quantitative assumptions have to be made by the methodology user, particularly in cases of uncertainty.
- 10. The "explanation and justification" sections shall:
  - (a) Be used to assist the assessment by the A/R WG and the Executive Board in reviewing the methodology. If the proposed methodology is approved these sections are removed from the final version;
  - (b) Provide the rationale for the procedures presented;
  - (c) If the procedure draws from an approved methodology or tool, provide reference of the same and clearly note any changes to them or elaborations of them. Justify why such changes have been made;
  - (d) Point out the key logical and quantitative assumptions, i.e., those assumptions to which the results of the baseline methodology are particularly sensitive;
  - (e) Be clear about sources of uncertainty. Clearly point out which logical or quantitative assumptions have significant uncertainty associated with determining them. If the methodology makes a certain assumption in cases where there is uncertainty, explain why this assumption is appropriate;
  - (f) Explain how the methodology ensures conservativeness. Explain how the procedures and assumptions on which the procedures rely are conservative. In particular, explain how assumptions in the case of uncertainty are conservative.







- 11. General instructions for completing the baseline methodology section of the new methodology form (CDM-AR-NM):
  - (a) The baseline for an A/R CDM project activity is the scenario that reasonably represents the sum of the changes in carbon stocks in the <u>carbon pools</u> within the <u>project boundary</u> that would occur in the absence of the proposed A/R CDM project activity. A <u>baseline</u> shall cover all <u>carbon pools</u> within the <u>project boundary</u>, but project participants may choose not to account for one or more carbon pools if they provide transparent and verifiable information showing that the choice will not increase the expected <u>net anthropogenic GHG removals by sinks</u>. The general characteristics of a baseline are contained in paragraphs 20 to 22 of the CDM A/R modalities and procedures;
  - (b) When drafting a proposed <u>new baseline methodology</u>, project participants shall, in particular, follow the following steps:
    - (i) Choose and justify why one of the baseline approaches listed in paragraph 22 of the CDM A/R modalities and procedures is considered to be the most appropriate;
    - (ii) Elaborate a proposal for a <u>new baseline methodology</u>. A <u>baseline methodology</u> is an application of the selected <u>baseline approach</u> contained in paragraphs 22 (a) to (c) of the CDM A/R modalities and procedures to an individual <u>A/R CDM project activity</u>, reflecting aspects such as sector, technology and region. The Executive Board agreed that no methodology is to be excluded a priori so that project participants have the opportunity to propose any methodology, which they consider appropriate. The project participant shall take into account guidance by the Board on aspects to be covered by a methodology (please see guidance and clarifications by the Executive Board on the "Guidance clarifications" web page of the UNFCCC CDM website);
    - (iii) Describe the proposed new methodology using the form for "Proposed New Methodology for A/R" (CDM-AR-NM) taking into account guidance given by the Executive Board as well as the information provided in the CDM-AR-PDD Glossary of Terms;
    - (iv) Demonstrate the applicability of the proposed methodology, and, implicitly, that of the approach, to an <u>A/R CDM project activity</u> by providing relevant information in sections A-E of a draft CDM-AR-PDD;
  - (c) In accordance with guidance provided by the Executive Board, the <u>proposed new</u> <u>baseline methodology</u> shall include a basis for determining the baseline scenario and, in particular:
    - (i) An explanation of how the <u>baseline scenario</u> is chosen, taking into account paragraph 20 (e) of the A/R modalities and procedures;
    - (ii) An underlying rationale for algorithm/formulae and/or model used in the baseline methodology;
    - (iii) An explanation of how, through the methodology, it is demonstrated that a proposed A/R CDM project activity is additional and, therefore, not the <u>baseline scenario</u> (Section B.4 of the CDM-AR-PDD);
    - (iv) Delineation of the <u>project boundary</u> (with respect to <u>carbon pools</u>, gases and sources included, physical delineation, etc.)



CDM - Executive Board

- 12. General instructions for completing the <u>monitoring methodology</u> section of the new methodology form (CDM-AR-NM):
  - (a) Monitoring of an <u>A/R CDM project activity</u> refers to the collection and archiving of all relevant data necessary for determining the <u>baseline net GHG removals by sinks</u>, measuring <u>actual net GHG removals by sinks</u> within the <u>project boundary</u> of an <u>A/R CDM project activity</u>, <u>leakage</u> and applicability conditions, as applicable;
  - (b) When drafting a proposed <u>new monitoring methodology</u>, project participants shall:
    - (i) Describe the proposed <u>new methodology</u> using the form "proposed new <u>baseline</u> <u>and monitoring methodologyies</u> for A/R" (CDM-AR-NM) taking into account guidance given by the Executive Board as well as the information provided in the CDM-AR-PDD Glossary of Terms;
    - (ii) Demonstrate the applicability of the proposed <u>monitoring methodology</u> to an A/R CDM project activity by providing relevant information in sections A-E of a draft CDM-AR-PDD.
  - (c) The <u>monitoring methodology</u> needs to provide detailed information on how to establish the <u>monitoring plan</u> related to the collection and archiving of all relevant data needed to:
    - (i) Estimate or measure <u>actual net GHG removals by sinks</u> occurring within the <u>project boundary</u>;
    - (ii) Determine the baseline net GHG removals by sinks;
    - (iii) Identify all potential sources of and estimate <u>leakage for A/R CDM project</u> activities.
  - (d) The <u>monitoring methodology</u> should reflect good monitoring practice appropriate to the type of <u>A/R CDM project activity</u>.
- 13. Project participants shall use the nomenclature for parameters and variables in the formulas, as found in approved A/R methodologies, when submitting proposed new methodologies.



CDM - Executive Board



EB 42 Report Annex 12 Page 33

# B. Specific guidelines for completing the proposed new baseline and monitoring methodology for A/R (CDM-AR-NM)

# H. CLEAN DEVELOPMENT MECHANISM HI. PROPOSED NEW BASELINE AND MONITORING METHODOLOGIES FOR A/R IV. (CDM-AR-NM)

### V... (VERSION 03)

### PROPOSED NEW BASELINE AND MONITORING METHODOLOGY FOR A/R

(CDM-AR-NM)

#### (VERSION 04)

#### **CONTENTS**

Section I. Summary of the baseline and monitoring methodology		Page	36
1.	Methodology title (for baseline and monitoring), submission date and version number.		36
2.	Summary description of the methodology (concise presentation of major baseline	Page	
<u>4.</u>	and monitoring methodological steps)	Page	36
Sec	ction II. Sources, definitions and applicability	Page	37
3.	Sources.	Page	37
4.	Definitions	Page	37
5.	Selected baseline approach for A/R CDM project activities	Page	37
6.	Applicability conditions.	Page	38
Sec	ction III. Baseline methodology procedure	Page	39
7.	Project boundary	Page	39
8.	Eligibility of land	Page	40
9.	Ex ante stratification.	Page	41
<mark>10</mark> .	Procedure for selection of the most plausible baseline scenario	Page	41
11.	Additionality	Page	42
<mark>12</mark> .	Baseline net GHG removals by sinks	Page	43
13	Actual net GHG removals by sinks	Page	46





### **CDM** – Executive Board

14. Leakage	Page	48
15. Net anthropogenic GHG removal by sinks	Page	50
16. Data and parameters not monitored (default or possibly measured one time)	Page	51
Section IV. Monitoring methodology procedure	Page	53
17. Monitoring of project implementation	Page	53
18. Sampling design, stratification and uncertainties.	Page	53
19. Data and parameters monitored	Page	54
20. Other information.	Page	55
Section IV. Lists of variables and references	Page	57
21. List of variables used in equations.	Page	57
22. References	Page	57



**CDM - Executive Board** 

EB 42 Report Annex 12 Page 35

#### A/R WG recommendation (to be completed by the A/R WG):

a) To approve this proposed A/R methodology as contained in an annex to the A/R WG meeting report

>>

b) To reconsider this proposed A/R methodology, subject to required changes Major required changes:

>>

Other required changes:

>>

c) Not to approve the proposed A/R methodology Reasons for non-approval

>>



CDM - Executive Board



EB 42 Report Annex 12 Page 36

#### Section I. Summary of the baseline and monitoring methodology:

#### 1. Methodology title (for baseline and monitoring), submission date and version number:

>>

Provide an unambiguous title for a proposed methodology. The title should reflect the project types to which the methodology is applicable. Do not use project-specific titles.

#### Please indicate the following:

- (a) The title of the proposed methodology;
- (b) The version number of the document;
- (c) The date of the document.
- 2. Summary description of the methodology (concise presentation of major baseline and monitoring methodological steps):



Summarize the key elements of the proposed <u>new methodology</u>, per the sections below.

Include brief statements on each on how the <u>baseline</u> and the monitoring methodology addresses the following issues:

#### Baseline methodology:

- (a) Definition of the project boundary and demonstration of eligibility of land;
- (b) Stratification;
- (c) Choice of the <u>baseline scenario</u>;
- (d) Calculation of baseline net GHG removals by sinks;
- (e) Demonstration of additionality;
- (f) Calculation of actual net GHG removals by sinks;
- (g) <u>Leakage</u> emissions.

#### Monitoring methodology:

- (a) Monitoring of the implementation of the project activity;
- (b) Stratification;
- (c) Sampling scheme;
- (d) Calculation of *ex post* baseline net GHG removals by sinks, if required;

Please do not exceed one page. The detailed explanation of the methodology is to be provided in sections below.



CDM - Executive Board

EB 42 Report Annex 12 Page 37

# Section II. Sources, definitions and applicability:

#### 3. Sources:



If this methodology is based on a previous submission or an approved methodology, please state the relevant reference number (ARNMXXXX/AR-AMXXXX/AR-ACMXXXX). Explain briefly the main differences and/or rationale for not using the approved methodology.

Where the methodology references other approved methodologies, the following guidance should be followed:

- (a) The new methodology should state when a section is used verbatim;
- (b) If the original text is modified in any way, then all modifications should be highlighted.

Include a list of any tools that have been used in this methodology.

# 4. Definitions:



If needed, provide definitions of key new terms that are used in the proposed new methodology but are not defined in the Glossary of CDM terms. To the maximum extent possible, use definitions from approved methodologies.

# 5. Selected baseline approach for A/R CDM project activities:

	Existing or historical, as applicable, changes in carbon stocks in the <u>carbon pools</u> within the
	project boundary;
	Changes in carbon stocks in the carbon pools within the <u>project boundary</u> from a land use that
	represents an economically attractive course of action, taking into account barriers to
	investment;
	Changes in carbon stocks in the pools within the project boundary from the most likely land
	use at the time the project starts.
D	evelopers of a new baseline methodology shall select the approach from paragraph 22 of the
C	DM A/R modalities and procedures that is most consistent with the underlying algorithms

A/R WG recommendation (to be completed by the A/R WG):

and data sources used in the proposed baseline methodology.

Please provide your assessment whether the selected baseline approach is followed in the proposed new A/R methodology. If necessary, explain inconsistencies and assess if another baseline approach might be more appropriate.

Choose one (delete others).



CDM - Executive Board

EB 42 Report Annex 12 Page 38

# 6. Applicability conditions:



List any conditions that a proposed AR CDM project activity must satisfy in order for the methodology to be applicable (e.g. eligible species, sectoral circumstances, region, or historical use of the land areas). Applicability conditions must pertain to the type of proposed project activity and sector in which it takes place and prevent management practices that are not consistent with the carbon pools and sources selected or excluded (refer to Section 7).

Applicability conditions should not be conditions on a presumed baseline scenario (e.g., it is not appropriate for an applicability condition to be "The land area would continue to be the same without the project activity" as this is not a condition on the project activity, but a result of baseline assessment).

In some cases, compliance with an applicability condition is obvious, easily validated, and unlikely to change. In other cases however, compliance with an applicability condition may need to be monitored during the crediting period, and the consequences of non-compliance would need to be indicated in the methodology. For example, if an applicability condition is "The project activity does not result in the displacement of more than 50% of the pre-project activities", the methodology should explain how the applicability condition can be satisfied (e.g. through monitoring of displacements), and how it will be reported. Where applicable, provide references to the relevant sections of the proposed methodology which provide guidance on approaches required to check if the applicability conditions are satisfied.

# Explanation/justification:



Provide explanation/justification of the choices if the description is not self-explanatory. Provide references as necessary. Explain implicit and explicit key assumptions in a transparent manner.

# A/R WG recommendation (to be completed by the A/R WG):

a) Please provide your assessment of the suggested applicability conditions of the proposed new A/R methodology (e.g. national and regional circumstances / policies, data and resource availability, environmental conditions, past land-use and land use changes and practices). If necessary, propose changes that should be made to the applicability conditions.



b) Please specify whether this methodology can be applied to other potential A/R CDM project activities than the one described in the accompanying PDD.





CDM - Executive Board

EB 42 Report Annex 12 Page 39

# Section III. Baseline methodology procedure:

# 7. Project boundary:



The "project boundary" geographically delineates the A/R CDM project activity under the control of the project participants.

The methodology shall contain the approach required to establish the geographical delineation of the project boundary for a proposed A/R CDM project activity.

The methodology shall explicitly state all carbon pools and emission sources included in the project boundary.

- (a) Use Table A to list the carbon pools. Explain whether any carbon pools related to the baseline or the project activity have been excluded, and if so, justify their exclusion. Compare baseline and project if different;
- (b) Use Table B to list the emission sources. Explain whether any emission sources have been excluded, and if so, justify their exclusion while making conservative assumptions.

# **Table A: Selected carbon pools**

Carbon pools	Selected (answer with Yes or No)	Justification / Explanation of choice
Above-ground		
Below-ground		
Dead wood		
Litter		
Soil organic		
carbon		

# Table B: Emissions sources included in or excluded from the project boundary [add sources as needed]

Sources	Gas		Justification / Explanation of choice
		<b>excluded</b>	
	$CO_2$		
	$CH_4$		
	$N_2O$		
	$CO_2$		
	CH <sub>4</sub>		
	$N_2O$		



CDM - Executive Board

EB 42 Report Annex 12 Page 40

# A/R WG recommendation (to be completed by the A/R WG):

a) Assess the methodological procedure for geographical delineation of the afforestation or reforestation project activity under the control of the project participants. Explain the shortcomings and list the required changes (if any).

>>

b) State whether the selection of carbon pools is appropriate in the context of the applicability conditions and the determination of actual net GHG removals by sinks and baseline net GHG removals by sinks. If not, explain the shortcomings and list required changes.

Note that the selected carbon pools should be considered for both the actual net GHG removals by sinks and baseline net GHG removals by sinks. The methodology may consider changes in certain carbon pools as zero for either the actual net GHG removals by sinks and baseline net GHG removals by sinks. In that case, assess the justification for this (for example based on the applicability conditions). If necessary, explain the shortcomings and list required changes.

>>

c) State whether the selection of emissions by sources is appropriate taking into account the applicability conditions of the proposed A/R methodology.

>>

8. Eligibility of land:

>>

The methodology shall contain the approach/steps required to demonstrate that each discrete area of land to be included in the boundary is eligible for an A/R CDM project activity. Project proponents may consider the use of the procedures to demonstrate the eligibility of lands for A/R CDM project activities as approved by the Executive Board.

# Explanation/justification:

>>

Provide explanation/justification of methodological steps and choices if the description is not self-explanatory. Provide references as necessary. Explain implicit and explicit key assumptions in a transparent manner.

# A/R WG recommendation (to be completed by the A/R WG):

Assess the procedure to determine the eligibility of the land areas included in the project boundary. If needed, explain the shortcomings and list the required changes (if any).

>>



CDM - Executive Board

EB 42 Report Annex 12 Page 41

#### 9. Ex ante stratification:



Since the project activity area is usually not homogeneous, stratification should be carried out to improve the accuracy and precision of biomass estimates. The methodology shall contain the methodological steps to perform an *ex ante* stratification. Different stratifications may be required for the baseline and project scenarios in order to achieve optimal accuracy of the estimates of net GHG removal by sinks.

# Explanation/justification:



Provide explanation/justification of methodological steps and choices if the description is not self-explanatory. Justify that the steps and choices are consistent with standard technical procedures in the relevant sector. Provide references as necessary. Explain implicit and explicit key assumptions in a transparent manner.

# A/R WG recommendation (to be completed by the A/R WG):

Assess the procedure for ex ante stratification of the baseline and project scenarios. Explain the shortcomings and list the required changes (if any).

#### >>

# 10. Procedure for selection of the most plausible baseline scenario:



Provide a systematic, step-by-step procedure for determining the most likely <u>baseline scenario</u>. This procedure should describe a process for identifying the options to be considered as plausible candidate <u>baseline scenarios</u>. It should clearly explain the logical and analytical steps that must be followed in ascertaining the most likely <u>baseline scenario</u> from among these candidates. It should clearly state what the methodology user must do and what information must be presented in the resulting CDM-AR-PDD in order to make a logical and well-substantiated case for the <u>baseline scenario</u>. Be specific and complete, so that the procedure can be carried out in an unambiguous way, replicated, and subjected to a validation study.

Ensure consistency between <u>baseline scenario</u> derived by this methodology and the procedure and formulae used to calculate the <u>baseline net GHG removals by sinks</u> (below). The <u>baseline scenario</u> determination procedure should indicate for which <u>baseline scenarios</u> the overall methodology is applicable. Explain why the proposed procedure for determining the <u>baseline scenario</u> is appropriate for the project type and applicability conditions.

Justify that the range of options to be considered as plausible baseline scenarios is sufficiently comprehensive. The options to be considered should not exclude plausible options that, if included, might result in the determination of a different baseline scenario.

Explain how national and/or sectoral policies and circumstances, if and as relevant, are taken into account by the methodology.

Highlight the key logical assumptions and quantitative factors underlying the procedure for determining the baseline scenario. State clearly which assumptions and factors have significant uncertainty associated with them, and how such uncertainty is to be addressed.

Project proponents may consider the use of the combined tool to identify the baseline scenario and demonstrate additionality as approved by the Executive Board.



CDM - Executive Board



EB 42 Report Annex 12 Page 42

# Explanation/justification:



Provide explanation/justification of methodological steps and choices if the description is not self-explanatory. Provide references as necessary. Explain implicit and explicit key assumptions in a transparent manner.

# A/R WG recommendation (to be completed by the A/R WG):

a) State whether the methodology provides an appropriate stepwise approach for identifying plausible candidate baseline scenarios and a procedure for determining the most likely baseline scenario (taking into account paragraph 20 and 21 of the A/R modalities and procedures). If needed, describe any shortcomings and list required changes.



b) State whether national and / or sectoral policies and circumstances are appropriately taken in to account in the stepwise approach for selecting the baseline scenario. If not, explain the shortcomings and list the required changes.



c) State whether the determination of baseline scenario is consistent with the applicability conditions of the methodology. If not, explain the shortcomings and list the required changes.



# 11. Additionality:



Provide a systematic step-by-step procedure for determining whether or not the <u>project activity</u> is, or is part of, the <u>baseline scenario</u>, and thereby determining whether the <u>project activity</u> is additional. The methodology should clearly state what the methodology user must do and what information must be presented in the resulting CDM-AR-PDD in order to make a logical and well-substantiated case for the project's additionality.

Ensure consistency between <u>baseline scenario</u> derived by this methodology and the procedure and formulae used to demonstrate additionality. Note, for many methodologies there will be a strong link between the baseline scenario and additionality sections. Present the procedures in each step in as much detail as needed, but avoid repetition that is not needed for reasons of clarity.

Highlight the key logical assumptions and quantitative factors underlying the procedure for demonstrating the project activity are additional. State clearly which assumptions and factors have significant uncertainty associated with them, and how such uncertainty is to be addressed.

If relevant, explain how national and/or sectoral policies and circumstances are taken into account by the methodology.

Project proponents may consider the use of one of the tools approved by the Executive Board: (i) Tool for the demonstration and assessment of additionality for afforestation and reforestation CDM project activities or (ii) Combined tool to identify the baseline scenario and demonstrate additionality.





CDM - Executive Board

EB 42 Report Annex 12 Page 43

# Explanation/justification:



Provide explanation/justification of methodological steps and choices if the description is not self-explanatory. Provide references as necessary. Explain implicit and explicit key assumptions in a transparent manner.

# A/R WG recommendation (to be completed by the A/R WG):

a) Explain whether the methodology provides for an appropriate step-wise procedure for demonstration that the proposed A/R CDM project activity is additional and therefore not the baseline scenario. Assess the appropriateness of this procedure, including the appropriateness of information to be presented in the resulting CDM-AR-PDD. If needed, explain any shortcomings and list the required changes.

>>

b) State whether the procedure to demonstrate additionality is consistent with the procedure to identify the most plausible baseline scenario. If not, explain the inconsistencies.

>>

# 12. Baseline net GHG removals by sinks:



Elaborate all algorithms and formulae used to estimate, measure or calculate the baseline net GHG removals by sinks. Be specific and complete, so that the procedure can be carried out in an unambiguous way, replicated, and subjected to a validation study:

- (a) Explain the underlying rationale for algorithm/formulae;
- (b) Use consistent variables, equation formats, subscripts, etc.;
- (c) Number all equations;
- (d) Define all parameters, coefficients, variables, etc used in the equations, with units indicated;
- (e) Justify the conservativeness of the approach applied.

Project proponents are requested to use the suggested list of standard variables as contained in Annex 1 in the definition of the parameters, coefficients, variables, etc used in the equations.

If the methodology requires *ex post* determination of the <u>baseline net GHG removals by sinks</u>, provide a consistent step-by-step procedure. Elaborate all algorithms variables and formulae required. The *ex post* calculation of <u>baseline net GHG removals by sinks</u> may only be used if proper justification is provided. Notwithstanding, the <u>baseline net GHG removals by sinks</u> shall also be calculated *ex ante* and reported in the draft CDM-PDD.



CDM - Executive Board

EB 42 Report Annex 12 Page 44

For each of the parameters, coefficients, variables, etc, the methodology shall describe the basis for the values to be selected for these variables.

- (a) Where values are provided in the methodology:
  - (i) Clearly indicate the precise references from which these values are taken (e.g. official statistics, IPCC Guidelines, commercial and scientific literature);
  - (ii) Justify the conservative application of the values provided.
- (b) Where values are to be provided by the project participant, the methodology shall clearly indicate how the values are to be selected and justified:
  - (i) For variables that are not monitored throughout the project life time, but are derived from default values or one time measurements and remain fixed throughout crediting period, this shall be detailed in Section 16;
  - (ii) For variables that are monitored, this shall be detailed in Section 19.

Ensure consistency between the elaboration of the baseline scenario (Section 10) and the procedure for calculating the emissions of the baseline.

The Executive Board has approved several A/R Methodological Tools. Please refer to the CDM website: <a href="http://cdm.unfccc.int/Reference/tools">http://cdm.unfccc.int/Reference/tools</a>. The tools may be used whenever their applicability conditions allow. They should be used as stand-alone procedures, without changes, and need not to be copied but only referenced in the proposed methodology. Make sure that the applicability conditions of the tool are met by the proposed project activity, the carbon pools and emission source referred to in the proposed methodology corresponds to that in the tool, and that output of the tool and the methodology are consistent (e.g. with respect to units). Apart from using the existing approved tools, project proponents are also encouraged to propose new ones in areas where no tool exists or approved tools are not appropriate.

# Explanation/justification:

>>

Provide explanation/justification of methodological steps and choices if the description is not self-explanatory. Justify that the steps and choices are consistent with standard technical procedures in the relevant sector. Provide references as necessary. Explain implicit and explicit key assumptions in a transparent manner.



**CDM - Executive Board** 

EB 42 Report Annex 12 Page 45

# A/R WG recommendation (to be completed by the A/R WG):

- a) Provide an assessment of the appropriateness and correctness of the methodological procedure to calculate baseline net GHG removals by sinks, including an assessment of:
  - (i) The choice of algorithms/formulae and/or models used and correctness of their application (e.g. mathematical deficiencies).

>>

(ii) The appropriateness (adequacy, consistency, accuracy and reliability) of the parameters provided by the methodology (refer to Section 16 and 19).

>>

(iii) Any data gaps:

>>

(iv) State, based on the choice of approaches, assumptions, methodologies, parameters, data sources, key factors and taking into account uncertainty, whether the procedure results in a transparent and conservative estimation of the sum of the changes in carbon stocks in the carbon pools within the project boundary that would have occurred in the absence of the proposed A/R CDM project activity.

Assess whether the procedure can be carried out in an unambiguous way, replicated, and subjected to a validation study. Explain any shortcomings and list the required changes.

>>

b) State whether the potential baseline scenarios derived through the procedure for selection of the most plausible baseline scenario are consistent with the procedures and formulae used to calculate the baseline net GHG removals by sinks. If not, explain the shortcomings and list the required changes.

>>

c) Explain any further shortcomings and list required changes.

>>



CDM - Executive Board



EB 42 Report Annex 12 Page 46

# 13. Actual net GHG removals by sinks:

>>

Elaborate all algorithms and formulae used to estimate, measure or calculate the removals and emissions from the project activity. Be specific and complete, so that the procedure can be carried out in an unambiguous way, replicated, and subjected to a validation and/or verification study.

- (a) Explain the underlying rationale for algorithm/formulae;
- (b) Use consistent variables, equation formats, subscripts, etc.;
- (c) Number all equations;
- (d) Define all parameters, coefficients, variables, etc used in the equations, with units indicated;
- (e) Justify the conservativeness of the approach applied.

Project proponents are requested to use the suggested list of standard variables as contained in Annex 1 in the definition of the parameters, coefficients, variables, etc used in the equations.

For each of the parameters, coefficients, variables, etc, the methodology shall describe the basis for the values to be selected for these variables.

- (a) Where values are provided in the methodology:
  - (i) Clearly indicate the precise references from which these values are taken (e.g. official statistics, IPCC Guidelines, commercial and scientific literature);
  - (ii) Justify the conservative application of the values provided.
- (b) Where values are to be provided by the project participant, the methodology shall clearly indicate how the values are to be selected and justified:
  - (i) For variables that are not monitored throughout the project life time, but are derived from default values or one time measurements and remain fixed throughout crediting period, this shall be detailed in Section 16;
  - (ii) For variables that are monitored, this shall be detailed in Section 19.

In the application of the methodology in the PDD for the *ex ante* estimation of the net anthropogenic GHG removals by sinks over the selected crediting period, project participants may use reliable estimates for variables that are monitored and listed in Section 19. However, if the methodology requires different approaches for the *ex ante* and *ex post* determination of actual net GHG removals by sinks, the methodology shall, in this section, clearly describe the differences between the *ex ante* and the *ex post* approaches and provide a consistent description of each approach, elaborating all algorithms, variables and formulae required.



CDM - Executive Board

EB 42 Report Annex 12 Page 47

The Executive Board has approved several A/R Methodological Tools. Please refer to the CDM website: <a href="http://cdm.unfccc.int/Reference/tools">http://cdm.unfccc.int/Reference/tools</a>. The tools may be used whenever their applicability conditions allow. They should be used as stand-alone procedures, without changes, and need not to be copied but only referenced in the proposed methodology. Make sure that the applicability conditions of the tool are met by the proposed project activity, the carbon pools and emission source referred to in the proposed methodology corresponds to that in the tool, and that output of the tool and the methodology are consistent (e.g. with respect to units). Apart from using the existing approved tools, project proponents are also encouraged to propose new ones in areas where no tool exists or approved tools are not appropriate.

# **Explanation/justification:**



Provide explanation/justification of methodological steps and choices if the description is not self-explanatory. Justify that the steps and choices are consistent with standard technical procedures in the relevant sector. Provide references as necessary. Explain implicit and explicit key assumptions in a transparent manner.

# A/R WG recommendation (to be completed by the A/R WG):

- a) Provide an assessment of the appropriateness and correctness of the methodological procedure to calculate actual net anthropogenic GHG removals by sinks, including an assessment of:
  - (i) The choice of algorithms/formulae used and correctness of their application (e.g. mathematical deficiencies).

>>

(ii) The appropriateness (adequacy, consistency, accuracy and reliability) of the parameters provided by the methodology (refer to Section 16 and 19).

>>

(iii) Any data gaps:

>>

b) State, whether the procedure results in a conservative estimation of the actual net anthropogenic GHG removals by sinks. Assess whether the procedure can be carried out in an unambiguous way, replicated, and subjected to a validation and/or verification study. Explain any shortcomings and list the required changes.

>>

c) Explain any further shortcomings and list required changes.





CDM - Executive Board

EB 42 Report Annex 12 Page 48

14. Leakage:				
•	_	_	_	

# Methodology procedure:

# Table C: Emissions sources included in or excluded from leakage [add sources as needed]

Sources	Gas	Included/ excluded	Justification / Explanation of choice
	$CO_2$		
	$CH_4$		
	$N_2O$		
	$CO_2$		
	$CH_4$		
	$N_2O$		

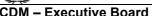


Use Table C to list the leakage sources. Explain whether any leakage sources have been excluded, and if so, justify their exclusion.

Elaborate all algorithms and formulae used to estimate, measure or calculate leakage. Be specific and complete, so that the procedure can be carried out in an unambiguous way, replicated, and subjected to a validation and/or verification study.

- (a) Explain the underlying rationale for algorithm/formulae;
- (b) Use consistent variables, equation formats, subscripts, etc.;
- (c) Number all equations;
- (d) Define all parameters, coefficients, variables, etc. used in the equations, with units indicated;
- (e) Justify the conservativeness of the approach applied.

Project proponents are requested to use the suggested list of standard variables as contained in Annex 1 in the definition of the parameters, coefficients, variables, etc used in the equations.





EB 42 Report Annex 12 Page 49

For each of the parameters, coefficients, variables, etc, the methodology shall describe the basis for the values to be used for these variables.

- (a) Where values are provided in the methodology:
  - (i) Clearly indicate the precise references from which these values are taken (e.g. official statistics, IPCC Guidelines, commercial and scientific literature);
  - (ii) Justify the conservative application of the values provided.
- (b) Where values are to be provided by the project participant, the methodology shall clearly indicate how the values are to be selected and justified:
  - (i) For variables that are not monitored throughout the project life time, but are derived from default values or one time measurements and remain fixed throughout crediting period, this shall be detailed in Section 16;
  - (ii) For variables that are monitored, this shall be detailed in Section 19.

In the application of the methodology in the PDD for the *ex ante* estimation of the net anthropogenic GHG removals by sinks over the chosen crediting period, project participants may use conservative estimates for variables that are monitored and listed in Section 19. However, if the methodology requires different approaches for the *ex ante* and *ex post* determination of leakage, the methodology shall, in this section, clearly describe the differences between the *ex ante* and the *ex post* approaches and provide a consistent step-by-step procedure for each approach, elaborating all algorithms, variables and formulae required.

The Executive Board has approved several A/R Methodological Tools. Please refer to the CDM website: <a href="http://cdm.unfccc.int/Reference/tools">http://cdm.unfccc.int/Reference/tools</a>. The tools may be used whenever their applicability conditions allow. They should be used as stand-alone procedures, without changes, and need not to be copied but only referenced in the proposed methodology. Make sure that the applicability conditions of the tool are met by the proposed project activity, the carbon pools and emission source referred to in the proposed methodology corresponds to that in the tool, and that output of the tool and the methodology are consistent (e.g. with respect to units). Apart from using the existing approved tools, project proponents are also encouraged to propose new ones in areas where no tool exists or approved tools are not appropriate.

# Explanation/justification:

>>

Provide explanation/justification of methodological steps and choices if the description is not self-explanatory. Justify that the steps and choices are consistent with standard technical procedures in the relevant sector. Provide references as necessary. Explain implicit and explicit key assumptions in a transparent manner.



CDM - Executive Board

EB 42 Report Annex 12 Page 50

# A/R WG recommendation (to be completed by the A/R WG):

a) State, whether the choice of leakage emission sources considered is appropriate. Indicate any important leakage emissions sources that have been neglected in the context of the applicability conditions.

>>

- b) Provide an assessment of the appropriateness and correctness of the methodological procedure to calculate leakage, including an assessment of:
  - (i) The choice of algorithms/formulae used and correctness of their application (e.g. mathematical deficiencies, inconsistencies in calculus of dimensions).

>>

(ii) The appropriateness (adequacy, consistency, accuracy and reliability) of the parameters provided by the methodology (refer to Section 16 and 19).

>>

(iii) Any data gaps:

>>

c) Explain any further shortcomings and list required changes.

# 15. Net anthropogenic GHG removal by sinks:

>>

Elaborate all algorithms and formulae used to calculate net anthropogenic GHG removal by sinks. Be specific and complete, so that the procedure can be carried out in an unambiguous way, replicated, and subjected to a validation and/or verification study.

- (a) Explain the underlying rationale for algorithm/formulae;
- (b) Use consistent variables, equation formats, subscripts, etc.;
- (c) Number all equations;
- (d) Define all parameters, coefficients, variables used in the equations, etc, with units indicated;
- (e) Justify the conservativeness of the approach applied.

Project proponents are requested to use the suggested list of standard variables as contained in Annex 1 in the definition of the parameters, coefficients, variables, etc. used in the equations.

Please provide for the formulae to calculate net anthropogenic GHG removals by sinks for project activities using tCERs and for those using lCERs. Please refer to the latest guidance by the Executive Board regarding these formulae.





CDM - Executive Board

EB 42 Report Annex 12 Page 51

			/•	1 0 600	4 •
$H(\mathbf{X})$	nlar	iatioi	1/111	stitic	ation:
	ATTEL.	144101	1/   4	JULIE	ution.



Provide explanation/justification of methodological steps and choices if the description is not self-explanatory. Justify that the steps and choices are consistent with standard technical procedures in the relevant sector. Provide references as necessary. Explain implicit and explicit key assumptions in a transparent manner.

# A/R WG recommendation (to be completed by the A/R WG):

Provide an assessment of the appropriateness and mathematical correctness of the methodological procedure to calculate actual net anthropogenic GHG removals by sinks. Explain any shortcomings and list the required changes.

>>

State whether the methodology ensures that the net anthropogenic GHG removals by sinks are estimated in conservative manner. If not, explain the shortcomings and list the required changes.

>>

# 16. Data and parameters not monitored (default or possibly measured one time):

Data / parameter:	
Data unit:	
Description:	
Used in equations:	
Source of data	
and/or description	
of measurement	
procedure:	
Any comment:	

Note any parameters, coefficients, variables, etc. that are used to calculate baseline net GHG removals by sinks, actual net GHG removals by sinks and leakage where values are to be provided by the project participant and the parameters, coefficients, variables, etc, are not monitored throughout the project life time, but are derived from default values or one time measurements and remain fixed throughout crediting period. Data that is calculated with equations provided in the methodology should not be included in the compilation.

Use the tables provided in the CDM-NM to provide the following information for each parameter, coefficient or variable:

- (a) Under "data/parameter", the variable used in equations in the baseline methodology;
- (b) Under 'Data unit', use International System Units (SI units refer to <a href="http://www.bipm.fr/enus/3">http://www.bipm.fr/enus/3</a> SI/si.html>);
- (c) Under 'description', a clear and unambiguous description of the parameter;
- (d) Under 'Used in equations', list the numbers of all equations where the variable is used:
- (e) Under 'Source of data and/or description of measurement procedure', clearly indicate how the values are to be selected and justified.



CDM - Executive Board



EB 42 Report Annex 12 Page 52

- (i) For variables where the values are derived from 3<sup>rd</sup> party data sources, explain:
  - What types of sources are suitable (official statistics, expert judgment, proprietary data, IPCC, commercial and scientific literature, etc.);
  - The procedures to be followed if expected data are unavailable. For instance, the methodology could point to a preferred data source (e.g. national statistics for the past 5 years), and indicate a priority order for use of additional data (e.g. using longer time series) and/or fall back data sources to preferred sources (e.g. private, international statistics, etc.);
  - What spatial level of data is suitable (local, regional, national, international):
  - The vintage of data that is suitable (relative to the project crediting period);
  - How conservativeness of application of the values is to be ensured.
- (ii) For variables where the values are derived from one time measurements, explain:
  - A description of the measurement procedures or reference to appropriate standards including QA/AC procedures to be applied;
  - What spatial level of data is suitable (local, regional, national, international);
  - How conservativeness of application of the values is to be ensured.

# A/R WG recommendation (to be completed by the A/R WG):

State whether the compilation of data and parameters not monitored is complete, appropriate, and justified. Explain any shortcomings and list the required changes.



Assess the appropriateness of procedures on how project participants should select any parameters in cases where these are not provided in the methodology (e.g. from official statistics, expert judgment, proprietary data, IPCC Good Practice Guidance for LULUCF, commercial data and scientific literature).



CDM - Executive Board



EB 42 Report Annex 12 Page 53

# Section IV. Monitoring methodology procedure:

# 17. Monitoring of project implementation:



Provide a procedure to clearly identify and document the implementation of the project on the land areas within the <u>project boundary</u> including:

- (a) The species, size, timing and geographical location of the stands established as part of the project activity;
- (b) Whether the stands are managed according to any requirements defined in the methodology (e.g. to obey the applicability conditions);
- (c) Where relevant: whether the applicability conditions still apply to the <u>project</u> <u>activity</u>.

# Explanation/justification:



Provide explanation/justification of methodological steps and choices if the description is not self-explanatory. Justify that the steps and choices are consistent with standard technical procedures in the relevant sector. Provide references as necessary. Explain implicit and explicit key assumptions in a transparent manner.

# A/R WG recommendation (to be completed by the A/R WG):

Assess the appropriateness of the procedure to monitor and document the implementation of the project activities. Make sure that the methodology does not provide instructions on forest management practices that are not consequences of applicability conditions or any assumptions applied in the methodology. Explain any shortcomings and list the required changes.



# 18. Sampling design, stratification and uncertainties:

>>

Describe how the sampling design is to be undertaken for the *ex post* calculation of <u>actual net GHG removals by sinks</u> and, in case the baseline is monitored, the <u>baseline net GHG removals by sinks</u>. The sampling design may, *inter alia*, include stratification, determination of number of plots, plot distribution, etc. The *ex post* stratification may be based on the *ex ante* stratification of the project area as provided in Section 9, in which case the methodology shall contain the steps for updating it, if required.

The sampling design may, *inter alia*, include information on size and shape of the plots for each carbon pool considered in the project activity, determination of number of plots and sample size calculation, plot distribution, etc. Project proponents may use the tool for "Calculation of the number of sample plots for measurements within A/R CDM project activities" for estimation of the number of permanent sample plots needed for monitoring changes in carbon pools at a desired precision level. (EB 31, Annex 15).

Explain how the sampling design and the monitoring methodology achieves reliable estimates of <u>net anthropogenic GHG removals by sinks</u>.





CDM - Executive Board

EB 42 Report Annex 12 Page 54

	<b>Explanation</b>	justification:
--	--------------------	----------------



Provide explanation/justification of methodological steps and choices if the description is not self-explanatory. Justify that the steps and choices are consistent with standard technical procedures in the relevant sector. Provide references as necessary. Explain implicit and explicit key assumptions in a transparent manner.

# A/R WG recommendation (to be completed by the A/R WG):

a) Assess the appropriateness and correctness of the sampling design procedures for collecting data for the ex post calculation of actual net GHG removals by sinks and determination of the ex post baseline net GHG removals by sinks (if required). The sampling design may, include determination of number of plots, and plot distribution, etc. Explain any shortcomings and list the required changes.

>>

b) State, whether the methodology takes into account uncertainties by appropriate choice of monitoring methods, such as number of samples, to achieve reliable estimates of net anthropogenic greenhouse gas removals by sinks and does not allow for systematic bias in collected data.

>>

If not explain the shortcomings and list the required changes.

>>

# 19. Data and parameters monitored:

>>

Data / Parameter:	
Data unit:	
Description:	
Used in equations:	
Measurement	
procedure and/or	
source of data:	
<b>Monitoring</b>	
frequency:	
QA/QC procedures:	
Any comment:	_

Note any parameters, coefficients, variables, etc. that are used to calculate baseline net GHG removals by sinks, actual net GHG removals by sinks and leakage where values are to be provided by the project participant and the parameters, coefficients, variables, etc, are monitored throughout the project life time. This may include data that is measured or sampled and data that is collected from other sources (e.g. official statistics, expert judgment, proprietary data, IPCC, commercial and scientific literature, etc.). Data that is calculated with equations provided in the methodology should not be included in the compilation.

Use the tables provided in the CDM-NM to provide the following information for each parameter, coefficient or variable:



CDM - Executive Board



EB 42 Report Annex 12 Page 55

- (a) Under "data/parameter", the variable used in equations in the baseline methodology;
- (b) Under 'Data unit', use International System Units (SI units refer to http://www.bipm.fr/enus/3 SI/si.html);
- (c) Under 'description', a clear and unambiguous description of the parameter;
- (d) Under 'Used in equations', list the numbers of all equations where the variable is used;
- (e) Under 'Measurement procedure and/or source of data', clearly indicate how the variables will be monitored. Provide:
  - (i) A description of the measurement procedures or reference to appropriate standards. For data that is collected from other sources, indicate what types of sources are suitable (official statistics, expert judgment, proprietary data, IPCC, commercial and scientific literature, etc.);
  - (ii) The vintage of data that is suitable (relative to the project crediting period);
  - (iii) What spatial level of data is suitable (local, regional, national, international);
  - (iv) How conservativeness of the values is to be ensured.
- (f) Under 'Monitoring frequency', a description of the frequency of monitoring (e.g. continuously, annually, etc);
- (g) Under 'QA/QC procedures', a description of QA/AC procedures. For assumptions and measurement procedures that have significant uncertainty associated with them, include how such uncertainty is to be addressed.

#### Explanation/justification:



Provide explanation/justification of measurement procedures if the description is not self-explanatory. Justify that the measurement procedures are consistent with standard technical procedures in the relevant sector. Provide references as necessary. Explain implicit and explicit key assumptions in a transparent manner.

# A/R WG recommendation (to be completed by the A/R WG):

State whether the compilation of data and parameters monitored is complete, appropriate, and justified. Explain any shortcomings and list the required changes.



Provide an assessment of the appropriateness of the monitoring frequency and QA/QC procedures:



#### 20. Other information:



Provide any other information here.





**CDM - Executive Board** 

EB 42 Report Annex 12 Page 56

# A/R WG recommendation (to be completed by the A/R WG):

# Assessment of the description and consistency of the methodology

a) State whether the A/R monitoring methodology has been described in an adequate and transparent manner. If not, explain the shortcomings and list the required changes.

>>

b) State whether any other source of information (i.e. other than documentation on this proposed A/R methodology available on the UNFCCC CDM website) has been used by you in evaluating this methodology. If so, please provide specific references:

>>

c) Indicate any further comments:

>>





CDM - Executive Board

EB 42 Report Annex 12 Page 57

Section V: Lists of variables and refer	rences:
---	---------

21.	List of	variables	used in	equations:
	LIST OI	variables	uscu III	equations.

>>

<b>Variable</b>	SI Unit	<b>Description</b>

# 22. References:

>>

# References



VI. CLEAN DEVELOPMENT MECHANISM
VII. PROPOSED NEW BASELINE AND MONITORING METHODOLOGIES FOR A/R
(CDM-AR-NM) Version 03

#### TABLE OF CONTENTS

# Section I. Summary and applicability of the baseline and monitoring methodologies

- 1. Methodology title (for baseline and monitoring) and history of submission
- 2. Selected baseline approach for A/R CDM project activities
- 3. Applicability conditions
- 4. Selected carbon pools and emission sources
- 5. Summary description of major baseline and monitoring methodological steps

# Section II. Baseline methodology description

- 1. Project boundary
- 2. Procedure for selection of most plausible baseline scenario
- 3. Additionality
- 4. Estimation of baseline net GHG removals by sinks



CDM - Executive Board

EB 42 Report Annex 12 Page 58

- 5. Ex ante actual net GHG removals by sinks
- 6. Leakage
- 7. Ex ante net anthropogenic GHG removal by sinks
- 8. Data needed for ex ante estimations
- 9. Other information

# Section III: Monitoring methodology description

- 1. Monitoring of project implementation
- 2. Sampling design
- 3. Calculation of ex post baseline net GHG removals by sinks, if required
- 4. Data to be collected and archived for the estimation of baseline net GHG removals by sinks
- 5. Calculation of ex post actual net GHG removal by sinks
- 6. Data to be collected and archived for actual net GHG removals by sinks
- 7. Leakage
- 8. Data to be collected and archived for leakage
- 9. Ex post net anthropogenic GHG removal by sinks
- 10. Conservative approach and uncertainties
- 11. Other information

# Section IV: Lists of variables, acronyms and references

- 1. List of variables used in equations
- 2. List of acronyms used in the methodologies
- 3. References





**CDM – Executive Board** 

EB 42 Report Annex 12 Page 59

Section I. Summary and applicability of the baseline and monitoring methodology
1. Methodology title (for baseline and monitoring) and history of submission
GV ( G/ V
Methodology title:
<mark>→</mark>
Provide an unambiguous title for a proposed methodology. The title should reflect the project types to which the methodology is applicable. Do not use project specific titles.
Please indicate the following:
• The title of the proposed methodology;
• The version number of the document
• The date of the document.
If this methodology is a based on a previous submission or an approved methodology, please state the relevant reference number (ARNMXXXX/AR-AMXXXX). Explain briefly the main differences and/or rationale for not using the approved methodology.
<mark>≫</mark>
A/R WG Recommendation (to be completed by the A/R WG):
<ul> <li>a) To approve this proposed A/R methodology as contained in an annex to the A/R WG meeting report         \rightarrow         \righta</li></ul>
Other required changes:
c)—Not to approve the proposed A/R methodology  Reasons for non-approval  >>
2. Selected baseline approach for A/R CDM project activities
Choose one (delete others):
<ul> <li>Existing or historical, as applicable, changes in carbon stocks in the carbon pools within the project boundary;</li> <li>Changes in carbon stocks in the carbon pools within the project boundary from a land use that represents an economically attractive course of action, taking into account barriers to investment;</li> <li>Changes in carbon stocks in the pools within the project boundary from the most likely land</li> </ul>
use at the time the project starts.





**CDM - Executive Board** 

EB 42 Report Annex 12 Page 60

100	1 .	/•	4 ° CO		
HV	nianati	an/iii	CTITIC	ation o	f chaice
	9.0 C C 9 D C C E 9 I	OTO TO	V 2 1 1 1 2		1 CHOICE

>>

# 3. Applicability conditions

# Methodology procedure:



Describe the project activity (for example: reforestation on degraded lands).

List any conditions that a proposed AR CDM project activity must satisfy in order for the methodology to be applicable (e.g. eligible species, sectoral circumstances, region, or historical use of the land areas). Applicability conditions must pertain to the type of proposed project activity and sector in which it takes place. They should not be conditions on a presumed baseline scenario (e.g., it is not appropriate for an applicability condition to be "The land area would continue to be the same without the project activity" as this is not a condition on the project activity, but a result of baseline assessment.).

In some cases, compliance with an applicability condition, such as "the project activity is wood production or non-wood production such as rubber", is obvious, easily validated, and unlikely to change. In other cases however, compliance with an applicability condition may need to be monitored during the crediting period, and the consequences of non-compliance would need to be indicated in the methodology. For example, if an applicability conditions is "The project activity does not result in the displacement of more than 50% of the pre-project activities", the methodology should explain how the applicability condition can be satisfied (e.g. through monitoring of displacements), and how it will be reported.

# Explanation/justification (if methodology procedure is not self-explanatory):

# A/R WG Recommendation (to be completed by the A/R WG):

a) Please provide your assessment of the suggested applicability conditions of the proposed new A/R methodology (e.g. project type, national and regional circumstances / policies, data and resource availability, environmental conditions, past land-use and land use changes, purpose of the activity and practices). If necessary, explain any changes that should be made to the applicability conditions.

\_\_

b)—Please specify whether this methodology can be applied to other potential CDM A/R project activities

>>

c) Indicate whether an approved methodology exists for the same applicability conditions

>>

# 4. Selected carbon pools and emissions sources

# **Table A: Selected carbon pools**





CDM - Executive Board

EB 42 Report Annex 12 Page 61

Carbon pools	<b>Selected</b>	Justification / Explanation of choice
	<del>(answer with</del>	
	<del>Yes or No)</del>	
Above-ground		
Below-ground		
<del>Dead wood</del>		
<del>Litter</del>		
Soil organic		
<del>carbon</del>		

# Table B: Emissions sources included in or excluded from the project boundary [add/delete gases and sources as needed]

Sources	<del>Gas</del>	Included/ excluded	Justification / Explanation of choice
Liga of	CO <sub>2</sub>		
Use of fertilizers	CH <sub>4</sub>		
<del>ICITIIIZCIS</del>	$\frac{N_2O}{}$		
<b>Combustion</b>	<del>CO</del> ₂		
of fossil fuels	CH <sub>4</sub>		
by vehicles	N <sub>2</sub> O		

Select the carbon pools that are considered in determining actual net GHG removals by sinks and baseline net GHG removals by sinks in the table above. Note that the same carbon pools should be considered in the actual net GHG removals by sinks and the baseline net GHG removals by sinks. Provide short explanations and justifications for the choice in the table.

Identify all GHG emission sources in the <u>project boundary</u>. Note that CO<sub>2</sub> emissions or removals resulting from changes in carbon stocks should not be included in this table. Explain whether any emission sources are excluded in the calculation of <u>actual net GHG removals by sinks</u>, and if so, justify their exclusion.

# **Explanation/justification (only if space in the table is not sufficient):**

>>

# A/R WG Recommendation (to be completed by the A/R WG):

State whether the selection of carbon pools is appropriate in the context of the applicability conditions and the determination of actual net GHG removals by sinks and baseline net GHG removals by sinks. If not, explain the shortcomings and required changes. Note that the same carbon pools should be considered for the actual net GHG removals by sinks and baseline net GHG removals by sinks.

<del>>></del>

State whether the selection of emissions by sources is appropriate taking into account the applicability conditions of the proposed A/R methodology.

<del>>></del>

# 5. Summary description of major baseline and monitoring methodological steps



CDM - Executive Board



EB 42 Report Annex 12 Page 62

Summarize the key elements of the proposed <u>new methodology</u>, per the sections below.

Include brief statements on each on how <u>baseline</u> and the monitoring address the following issues.

# Baseline methodology:

- (i) Definition of the project boundary;
- (ii) Stratification;
- (iii) Choice of the baseline scenario;
- (iv) Ex ante calculation of baseline net GHG removals by sinks;
- (v) Demonstration of additionality;
- (vi) Calculation of ex ante actual net GHG removals by sinks;
- (vii) Leakage emissions.

# Monitoring methodology:

- (i) Monitoring of the implementation of the project activity:
- (ii) Stratification;
- (iii) Sampling Scheme;
- (iv) Calculation of ex post baseline net GHG removals by sinks, if required;
- (v) Calculation of ex post actual net GHG removal by sinks.

In doing so, if relevant, note how this methodology builds on, complements, and/or provides an alternative to approved methodologies.

Please do not exceed one page. The detailed explanation of the methodology is to be provided in sections below.

# a. Baseline methodology:

\_\_

# b. Monitoring methodology:

>>

A/R WG Recommendation (to be completed by the A/R WG):

Relationship with approved or pending A/R methodologies (if applicable).

a) Does the proposed new A/R methodology include part(s) of an already-approved A/R methodology or an A/R methodology pending approval (see recent EB reports)? If so, please briefly note the relevant methodology reference numbers (AR-AMXXXX, AR-ACMXXXX or AR-NMXXXX), titles, and parts included.

b) In particular, is the proposed new A/R methodology largely an amendment or extension of an approved A/R methodology? (i.e. the methodology largely consists of expanding an approved methodology to cover additional project contexts, applicability conditions, etc., and is thus largely comprised of text from an existing methodology).



CDM - Executive Board

EB 42 Report Annex 12 Page 63



c)—Please briefly note any significant differences or inconsistencies (baseline net GHG removals by sink calculations, leakage methods, and boundary definitions, etc.) between the proposed new A/R methodology and already-approved A/R methodology of similar scope.



d) To avoid potential repetition, feel free to provide one comprehensive answer here that covers question a) through c).







CDM - Executive Board

EB 42 Report Annex 12 Page 64

# Section II. Baseline methodology description

# 1. Project boundary

# Methodology procedure:

Definition: The <u>project boundary</u> shall geographically delineate and encompass all anthropogenic GHG emissions by sources and removals by sinks on lands under the control of the project participants that are significant and reasonably attributable to an <u>A/R\_CDM project</u> activity.

(a) Describe the physical geographical delineation of the <u>project boundary</u> (i.e. the <u>project boundary</u> shall include the land areas that are planned for <u>A/R CDM project activities</u>);

# A/R WG Recommendation (to be completed by the A/R WG):

Assess the methodological procedure to identify the physical delineation of the land areas included in the project boundary. Explain the shortcomings and list the required changes (if any).



# 2. Procedure for selection of the most plausible baseline scenario

# Methodology procedure:

<u>>></u>

Provide a systematic, step-by-step procedure for determining the most likely <u>baseline scenario</u>. This procedure should describe a process for identifying the options to be considered as plausible candidate <u>baseline scenarios</u>. It should clearly explain the logical and analytical steps that must be followed in ascertaining the most likely <u>baseline scenario</u> from among these candidates. It should clearly state what the methodology user must do and what information must be presented in the resulting CDM-AR-PDD in order to make a logical and well-substantiated case for the <u>baseline scenario</u>. Be specific and complete, so that the procedure can be carried out in an unambiguous way, replicated, and subjected to a validation study.

Ensure consistency between <u>baseline scenario</u> derived by this methodology and the procedure and formulae used to calculate the <u>baseline net GHG removals</u> by sinks (below). The <u>baseline scenario</u> determination procedure should indicate for which <u>baseline scenarios</u> the overall methodology is applicable. This situation would occur when <u>baseline net GHG removals</u> by <u>sinks</u> section (below) does not include algorithms and/or parameters relevant to this scenario. Explain why the proposed procedure for determining the <u>baseline scenario</u> is appropriate for the project type and applicability conditions.

Justify that the range of options to be considered as plausible baseline scenarios is sufficiently comprehensive. The options to be considered should not exclude plausible options that, if included, might result in the determination of a different baseline scenario.

Highlight the key logical assumptions and quantitative factors underlying the procedure for determining the baseline scenario. State clearly which assumptions and factors have significant uncertainty associated with them, and how such uncertainty is to be addressed.



CDM - Executive Board

EB 42 Report Annex 12 Page 65

Explain how national and/or sectoral policies and circumstances, if and as relevant, are taken into account by the methodology.

# Explanation/justification (if methodology procedure is not self-explanatory):

# A/R WG Recommendation (to be completed by the A/R WG):

a) State whether the methodology provides an appropriate stepwise approach for identifying various possible candidate baseline scenarios and a procedure for determining the most likely baseline scenario (taking into account paragraph 20 and 21 of the A/R modalities and procedures). Describe any shortcomings and required changes.



b) State whether national and / or sectoral policies and circumstances are appropriately taken in to account in the stepwise approach for selecting the baseline scenario. If not, explain the shortcomings and list the required changes.



c) State whether the determination of baseline scenario is consistent with the applicability conditions of the methodology and if not, why?



#### 3. Additionality

# Methodology procedure:

>>

Provide a systematic step-by-step procedure for determining whether or not the <u>project activity</u> is, or is part of, the <u>baseline scenario</u>, and thereby determining whether the <u>project activity</u> is additional. The methodology should clearly state what the methodology user must do and what information must be presented in the resulting CDM-AR-PDD in order to make a logical and well-substantiated case for the project's additionality.

Ensure consistency between <u>baseline</u> <u>scenario</u> derived by this methodology and the procedure and formulae used to demonstrate additionality. Note, for many methodologies there will be a strong link between the baseline scenario and additionality sections. Present the procedures in each step in as much detail as needed, but avoid repetition that is not needed for reasons of clarity.

Explain how Justify why the proposed procedure allows for demonstration of is an appropriate procedure for establishing the project's additionality.

Highlight the key logical assumptions and quantitative factors underlying the procedure for demonstrating the project activity are additional. State clearly which assumptions and factors have significant uncertainty associated with them, and how such uncertainty is to be addressed.

If relevant, explain how national and/or sectoral policies and circumstances are taken into account by the methodology.

Project proponents may consider the use of one of the tools approved by the Executive Board:
(i) Tool for the demonstration and assessment of additionality for afforestation and reforestation CDM project activities or (ii) Combined tool to identify the baseline scenario and





CDM - Executive Board

EB 42 Report Annex 12 Page 66

	<del>lemonstrate</del>	_ 1 1	1:4:	1:4
	AMANETTATA	200	$n_{111} \alpha n_{21}$	
٠.	icinonsu atc	auc	iitiOiia.	Πιγ.

Explanation/justification (if methodology procedure is not self-explanatory):

>>

A/R WG Recommendation (to be completed by the A/R WG):

a) Explain whether the methodology provides for an appropriate step-wise procedure for demonstration that the proposed A/R project activity is additional and therefore not the baseline scenario. Assess the appropriateness of this procedure, including the appropriateness of information to be presented in the resulting CDM-AR-PDD. Explain any shortcomings and list the required changes.



b) State whether and how national and/or sectoral policies and circumstances are taken into account and whether this is appropriate. Explain any shortcomings and list the required changes.



c) State whether the procedure to demonstrate additionality is consistent with the procedure to identify the most plausible baseline scenario. If not, explain the inconsistencies.



# 4. Estimation of baseline net GHG removals by sinks

# **Methodology procedure:**



<u>Baseline net GHG removals by sinks</u> are defined as the sum of changes in carbon stocks in the <u>earbon pools</u> within the <u>project boundary</u> that would have occurred in the absence of an A/R CDM project activity.

Explain whether the methodology provides an ex ante estimation of baseline net GHG removals by sinks and also monitors baseline net GHG removals by sinks as part of the monitoring methodology or whether the methodology only estimates baseline net GHG removals by sinks ex ante.

Elaborate all the algorithms and formulae used to estimate, measure or calculate the <u>baseline</u> net <u>GHG removals by sinks</u> from the <u>baseline scenario</u>. Consistency in use of variables, equation formats, subscripts, etc. shall be ensured in accordance with section # of this document. Be specific and complete, so that the procedure can be carried out in an unambiguous way, replicated, and subjected to a validation and/or verification study:

Use consistent variables, equation formats, subscripts, etc.

Number all equations:

Define all variables and parameters, with units indicated.

Justify the conservativeness of the algorithms/procedures; to the extent possible, include methods to quantitatively account for uncertainty in key parameters.

Several parameters, coefficients, variables, etc. may be used in the calculation of the <u>baseline</u> net GHG removals by sinks.



CDM – Executive Board



EB 42 Report Annex 12 Page 67

- (a) Where values are provided in the methodology:
  - Clearly indicate the precise references from which these values are taken (e.g. official statistics, IPCC Guidelines, commercial and scientific literature);
  - Justify the conservativeness conservative application of the values provided.
- (b) Where values are to be provided by the <u>project participant</u>, clearly indicate how the values are to be selected and justified, for example, by explaining:
  - The vintage of data that is suitable;
  - What spatial level of data is suitable (local, regional, national, international);
  - How conservativeness of application of the values is to be ensured.

Any parameters, coefficients, variables, etc. that are to be obtained through monitoring should be noted. The project participants shall ensure consistency between the baseline methodology and the monitoring methodology.

The Executive Board has approved several A/R Methodological Tools. Please refer to the CDM website: http://cdm.unfccc.int/Reference/tools. The tools may be used whenever their applicability conditions allow. They should be used as stand-alone procedures, without changes, and need not to be copied but only referenced in the proposed methodology. Make sure that the applicability conditions of the tool are met by the proposed project activity, the carbon pools and emission source referred to in the proposed methodology corresponds to that in the tool, and that output of the tool and the methodology are consistent (e.g. with respect to units). Apart from using the existing approved tools, project proponents are also encouraged to propose new ones in areas where no tool exists or approved tools are not appropriate.

**Explanation/justification (if methodology procedure is not self-explanatory):** 

<del>>></del>

A/R WG Recommendation (to be completed by the A/R WG):

a) State whether the methodology provides an ex-ante estimation of baseline net GHG removal by sinks. State whether the approach is appropriate and, if not, explain the shortcomings and list required changes.



- b) Provide an assessment of the appropriateness and correctness of the methodological procedure to calculate baseline net GHG removals by sinks, including an assessment of:
  - (i) The choice of algorithms/formulae and/or models used and correctness of their application (e.g. mathematical deficiencies, inconsistencies in calculus of dimensions).

\_\_

(ii) The appropriateness (adequacy, consistency, accuracy and reliability) of the parameters provided by the methodology.

\_\_

(iii) The appropriateness of procedures on how project participants should select any parameters in cases where these are not provided in the methodology (e.g. from official



CDM - Executive Board



EB 42 Report Annex 12 Page 68

statistics, expert judgment, proprietary data, IPCC Good Practice Guidance for LULUCF, commercial data and scientific literature.



<del>(iv) Any data gaps:</del>



(v) State, whether the procedure results in a conservative estimation of the sum of the changes in carbon stocks in the carbon pools within the project boundary that would have occurred in the absence of the proposed CDM A/R project activity, taking into account the uncertainties associated with the data and parameters used. Assess whether the procedure can be carried out in an unambiguous way, replicated, and subjected to a validation and/or verification study. Explain any shortcomings and list the required changes.



c)—State whether the potential baseline scenarios derived through the procedure for selection of the most plausible baseline scenario are consistent with the procedures and formulae used to calculate the baseline net GHG removals by sinks. If not, explain the shortcomings and list the required changes.



# 5. Ex ante actual net GHG removals by sinks

# Methodology procedure:



Provide a consistent step-by-step procedure for the *ex ante* estimation of <u>actual net GHG</u> removals by <u>sinks</u>. Elaborate all algorithms and formulae required. In doing so refer to section # of this document:

Use consistent variables, equation formats, subscripts, etc.

Number all equations;

Define all variables and parameters, with units indicated:

- Where default values are provided in the methodology: Clearly indicate the precise references from which these values are taken (e.g. official statistics, IPCC Guidelines, commercial and scientific literature);
- Where values are to be provided by the project participant, clearly indicate how the values are to be selected.

In doing so, differentiate between the following GHG emissions by sources and removals by sinks:

- (a) Verifiable changes in carbon stocks in the carbon pools;
- (b) GHG emissions by sources. This includes increases in GHG emissions by the sources within the <u>project boundary</u> as a result which are attributable to of the implementation of an <u>A/R CDM project activity</u>. For example:
- i) Calculation of GHG emissions from burning of fossil fuel



CDM – Executive Board

EB 42 Report Annex 12 Page 69

ii) Calculation of emissions from biomass burning

Calculation of nitrous oxide emissions from nitrogen fertilization practices

(In identifying GHG emissions by sources from the project activity project participants shall consider guidance by the Board regarding pre-project emissions as contained in Annex 15 of EB 21 report.)

(c) <u>Actual net GHG removals by sinks</u>. This is the sum of verifiable changes in carbon stocks in the <u>carbon pools</u>, minus the increase in emissions by sources.

# Explanation/justification (if methodology procedure is not self-explanatory):

\_\_

A/R WG Recommendation (to be completed by the A/R WG):

Provide an assessment of the appropriateness and mathematical correctness of the methodological procedure to calculate ex-ante actual net anthropogenic GHG removals by sinks. Explain any shortcomings and list the required changes..



# 6. Leakage

# Methodology procedure:

>>

<u>Leakage</u> is defined as the increase in GHG emissions by sources that occurs outside the boundary of an <u>AR CDM project activity</u> that is measurable and attributable to the <u>AR CDM project</u> activity

The Board clarified that the accounting of decreases of <u>carbon pools</u> outside the <u>project boundary</u> is to be considered as <u>leakage</u> and that, in particular:

- (a) In the case of deforestation as land clearance outside the <u>project boundary</u> due to activity shifting, effects on all <u>carbon pools</u> shall be considered;
- (b) In the case of fuelwood collection or similar activities outside the <u>project boundary</u>, only the gathered volume of wood that is non-renewable shall be considered as an emission by sources if forests are not significantly degraded due to this activity. The equation (Eq. 3.2.8) for fuelwood gathering as outlined in IPCC GPG (2003) could be applied in combination with household surveys or Participatory Rural Appraisal (PRA). In the case that forests are significantly degraded, accounting rule 1 applies. "Not significantly degraded" means that the extracted volume results in emissions that are between 2% and 5 % of <u>net actual GHG removals by sinks</u>. If the extracted wood volume results in emissions that are below 2% of the <u>net actual GHG removals by sinks</u>, this type of <u>leakage</u> can be ignored. Project proponents may use the "Tool for Estimation of GHG emissions related to displacement of grazing activities in A/R CDM project activity" (EB 39, Annex 12) and/or tool for "Calculation of GHG emissions due to leakage from increased use of non-renewable woody biomass attributable to an A/R CDM project activity (EB 39, Annex 11) as relevant.

In identifying <u>leakage project participants</u> shall consider guidance by the Board regarding preproject emissions as contained in annex 15 of EB 21 report and for Market leakage as contained in paragraph 33 of EB 28 report and referenced on page ## (65) of this document

Identify possibly significant sources of leakage. List which sources of leakage can be neglected

Elaborate all the algorithms and formulae used to estimate, measure or calculate leakage





EB 42 Report Annex 12 Page 70

emissions. Be specific and complete, so that the procedure can be carried out in an unambiguous way, replicated, and subjected to a validation and/or verification study. In doing so refer to section # of this document.

Use consistent variables, equation formats, subscripts, etc.;

Number all equations:

Define all variables and parameters, with units indicated;

Justify the conservativeness of the algorithms/procedures; to the extent possible, include methods to quantitatively account for uncertainty in key parameters.

Several parameters, coefficients, variables, etc. may be used in the calculation of <u>leakage</u>.

- (a) Where values are provided in the methodology:
  - Clearly indicate the precise references from which these values are taken (e.g. official statistics, IPCC Guidelines, commercial and scientific literature);
  - Justify the conservative application of the values provided.
- (b) Where values are to be provided by the project participant, clearly indicate how the values are to be selected and justified, for example, by explaining:
  - What types of sources are suitable;
  - The vintage of data that is suitable;
  - What spatial level of data is suitable (local, regional, national, international);
  - How conservativeness of application of the values is to be ensured.

Any parameters, coefficients, variables, etc. that are to be obtained through monitoring should be noted. The project participants shall ensure consistency within the baseline and monitoring methodology.

Justify that the procedure is consistent with standard technical procedures in the relevant sector. Provide references as necessary.

Justify the selection of sources of leakage that can be neglected.

Even if the calculation of the <u>leakage</u> is to be performed ex post, the procedure should include the calculation of an ex ante estimate.

Use the table provided below.

Table C: Emissions sources included in or excluded from leakage [add/delete gases and sources

as necucuj			
Sources .	<del>Gas</del>	Included/	Justification / Explanation of choice
		<del>excluded</del>	
Dumin a of	<del>CO</del> ₂		
Burning of	CH <sub>4</sub>		
<del>biomass</del>	N <sub>2</sub> O		
Combustion of	$\frac{\text{CO}_2}{\text{CO}_2}$		
fossil fuels by	$\frac{\text{CH}_4}{}$		
vehicles	N <sub>2</sub> O		

Explanation/justification (if methodology procedure is not self-explanatory):



CDM - Executive Board

EB 42 Report Annex 12 Page 71

# A/R WG Recommendation (to be completed by the A/R WG):

a) State and explain whether the choice of which leakage emission sources are considered is appropriate. Indicate any important leakage emissions sources that have been neglected in the context of the applicability conditions.



b)—Provide an assessment of the appropriateness and mathematical correctness of the methodological procedure to calculate ex-ante leakage emissions.—Explain any shortcomings and list required changes.



(Please note that even if the calculation of the leakage is to be performed ex post, the methodology should include the ex ante leakage estimate).

# 7. Ex ante net anthropogenic GHG removal by sinks

# Methodology procedure:



Net anthropogenic GHG removals by sinks are defined as the actual net GHG removals by sinks minus the baseline net GHG removals by sinks minus leakage.

Please provide for the formulae to calculate net anthropogenic GHG removals by sinks for project activities using tCERs and for those using tCERs. Please refer to the latest guidance by the Executive Board regarding these formulae.

# A/R WG Recommendation (to be completed by the A/R WG):

Provide an assessment of the appropriateness and mathematical correctness of the methodological procedure to calculate ex-ante actual net anthropogenic GHG removals by sinks. Explain any shortcomings and list the required changes.



State whether the methodology ensures that the net anthropogenic GHG removals by sinks are estimated in conservative manner, taking into account the uncertainties associated with the data and parameters used. If not explain the shortcomings and list the required changes.

# 8. Data needed for ex ante estimations

Provide information on each data or parameter needed to perform *ex ante* calculations in the table below.

Data / Unit Parameter		<del>Description</del>	<del>Vintage</del>	Data sources and geographical scale



CDM - Executive Board

EB 42 Report Annex 12 Page 72

#### A/R WG Recommendation (to be completed by the A/R WG):

State whether the compilation of data needed for ex-ante estimations of net anthropogenic GHG removals by sinks is complete, appropriate, and justified. Explain any shortcomings and list the required changes.

<u>>></u>

# 9. Other information



Explanation of how the <u>baseline methodology</u> allows for the development of baselines in a transparent manner.

Provide any other information here.

# A/R WG Recommendation (to be completed by the A/R WG):

Assessment of the description and consistency of the methodology and its appropriateness for the proposed project activity

State whether the A/R baseline methodology has been described in an adequate and transparent manner. If not, explain the shortcomings and list the required changes.

\_>

#### Any other comments:

a) State whether any other source of information (i.e. other than documentation on this proposed A/R baseline methodology available on the UNFCCC CDM website) has been used by you in evaluating this A/R baseline methodology. If so, please provide specific references:



b) Indicate any further comments:

<del>>></del>





CDM - Executive Board



EB 42 Report Annex 12 Page 73

## Section III: Monitoring methodology description

#### 1. Monitoring of project implementation

#### Methodology procedure:

>

Provide a procedure to clearly identify and document the implementation of the project on the land areas within the <u>project boundary</u>. This should include the following aspects:

- (a) The size and geographical location of the stands established as part of the <u>project</u> activity;
- (b) Any changes to the area of the individual strata;
- (c) Whether the stands are managed according to any previously established management plan;
- (d) Where relevant: whether the applicability conditions still apply to the project activity.

#### Explanation/justification (if methodology procedure is not self-explanatory):

>>

#### A/R WG Recommendation (to be completed by the A/R WG):

Assess the appropriateness of the procedure to monitor and document the implementation of the project on land areas within project boundary. Explain any shortcomings and list the required changes.

\_\_

### 2. Sampling design

#### **Methodology procedure:**

\_\_

Describe how the sampling design is to be undertaken for the *ex post* calculation of <u>actual net</u> <u>GHG removals</u> <u>by sinks</u> and, in case the baseline is monitored, the <u>baseline net GHG removals</u> <u>by sinks</u>. The sampling design may, *inter alia*, include stratification, determination of number of plots, plot distribution, etc.

#### Explanation/justification (if methodology procedure is not self-explanatory):

>>

### A/R WG Recommendation (to be completed by the A/R WG):

Assess the appropriateness and correctness of the sampling design procedures for the ex-post calculation of actual net GHG removals by sinks and determination of the ex-post baseline net GHG removals by sinks (if required). The sampling design may, include determination of number of plots, and plot distribution, etc. Explain any shortcomings and list the required changes.

>>

#### 3. Determination of ex post baseline net GHG removals by sinks, if required



CDM - Executive Board



EB 42 Report Annex 12 Page 74

#### **Methodology procedure:**



If the methodology requires ex post determination of the ex post baseline net GHG removals by sinks, provide a consistent step by step procedure. Elaborate all algorithms and formulae required. In doing so refer to section # of this document:

Use consistent variables, equation formats, subscripts, etc. Number all equations;

Define all variables and parameters, with units indicated;

- (a) Where values are provided in the methodology:
  - Clearly indicate the precise references from which these values are taken (e.g. official statistics, IPCC Guidelines, commercial and scientific literature);
  - Justify theconservativeness conservative application of the values provided.
- (b) Where values are to be provided by the <u>project participant</u>, clearly indicate how the values are to be selected and justified, for example, by explaining:
  - The vintage of data that is suitable;
  - What spatial level of data is suitable (local, regional, national, international);
  - How conservativeness of application of the values is to be ensured.

Where appropriate describe any quality assurance and quality control procedures, if necessary stating tolerable deviations.

#### Explanation/justification (if methodology procedure is not self-explanatory):



#### A/R WG Recommendation (to be completed by the A/R WG):

a)—Provide an assessment of the appropriateness and correctness of the methodological procedure to determine ex-post baseline net GHG removals by sinks, including an assessment of:

(i) The choice of algorithms/formulae used and correctness of their application (e.g. mathematical deficiencies, inconsistencies in calculus of dimensions).



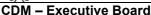
(ii) The appropriateness (adequacy, consistency, accuracy and reliability) of the parameters provided by the methodology.



(iii) The appropriateness of procedures how project participants should select any parameters in cases where these are not provided in the methodology (e.g. from official statistics, expert judgment, proprietary data, IPCC Good Practice Guidance for LULUCF, commercial data and scientific literature),









EB 42 Report Annex 12 Page 75

(iv) Any data gaps:



(b) State, whether the procedure results in a conservative estimation of the sum of the changes in carbon stocks in the carbon pools within the project boundary that would have occurred in the absence of the proposed CDM A/R project activity, taking into account the uncertainties associated with the data and parameters used. Assess whether the procedure can be carried out in an unambiguous way, replicated, and subjected to a validation and/or verification study. Explain any shortcomings and list the required changes.

# 4. Data to be collected and archived for the determination of ex post baseline net GHG removals by sinks, if required

#### Methodology procedure:

If the methodology requires the <u>determination</u> of the *ex post* <u>baseline net GHG removals by</u> <u>sinks</u>, list all data that should be collected and archived using the table below.

Monitored data shall be archived for 2 years following the end of the <u>crediting period</u>. Please add rows to the table below, as needed.

<del>ID</del> number	<del>Data</del> <del>Variable</del>	<del>Data</del> <del>Unit</del>	<mark>Data</mark> source	Measured (m) calculated (c) estimated (e)	Recording frequency	<del>Proportion of</del> <del>data</del> <del>monitored</del>	<b>Comment</b>

#### A/R WG Recommendation (to be completed by the A/R WG):

Assess the completeness and appropriateness of data compiled in the table, including the appropriateness of the indicated data sources, monitoring frequency, measurements procedures, etc. Assess whether the frequency of recording reflects the dynamics of the processes that would determine the changes in carbon stocks within the project boundary in the absence of the project activity. Explain any shortcomings and list the required changes.

### 5. Calculation of ex post actual net GHG removal by sinks

#### **Methodology procedure:**

Elaborate all the algorithms and formulae used to estimate, measure or calculate the removals and emissions from the <u>project activity</u>. Be specific and complete, so that the procedure can be carried out in an unambiguous way, replicated, and subjected to a validation and/or verification study. Refer to section # of this document for consistency in use of variables, equation formats etc:

Use consistent variables, equation formats, subscripts, etc.; Number all equations;



CDM - Executive Board



EB 42 Report Annex 12 Page 76

Define all variables, with units indicated;

Justify the conservativeness of the algorithms/procedures; to the extent possible, include methods to quantitatively account for uncertainty in key parameters.

Several parameters, coefficients, variables, etc. may be used in the calculation of the <u>baseline</u> net <u>GHG removals by sinks</u>.

- (a) Where values are provided in the methodology:
  - Clearly indicate the precise references from which these values are taken (e.g. official statistics, IPCC Guidelines, commercial and scientific literature);
  - Justify the conservativeness conservative application of the values provided.
- (b) Where values are to be provided by the project participant, clearly indicate how the values are to be selected and justified, for example, by explaining:
  - What types of sources are suitable;
  - The vintage of data that is suitable;
  - What spatial level of data is suitable (local, regional, national, international);
  - How conservativeness of application of the values is to be ensured.

Ensure consistency within the baseline and monitoring methodology.

Differentiate between the following GHG emissions by sources and removals by sinks:

- (a) Verifiable changes in carbon stocks in the carbon pools;
- (b) GHG emissions by sources. This includes increases in GHG emissions by the sources within the <u>project boundary</u> as a result of the implementation of an <u>A/R CDM project</u> activity:

#### For example:

- i) Calculation of GHG emissions from burning of fossil fuel
- ii) Calculation of emissions from biomass burning
- iii) Calculation of nitrous oxide emissions from nitrogen fertilization practices
- (c) <u>Actual net GHG removals by sinks</u>. This is the sum of verifiable changes in carbon stocks in the carbon pools, minus the increase in emissions by sources.

Where appropriate describe any quality assurance and quality control procedures, if necessary stating tolerable deviations.

#### A/R WG Recommendation (to be completed by the A/R WG):

a) Provide an assessment of the appropriateness and correctness of the methodological procedure to calculate expost actual net GHG removal by sinks, including an assessment of:

(i) The choice of algorithms/formulae used and correctness of their application (e.g. mathematical deficiencies, inconsistencies in calculus of dimensions).



(ii) The appropriateness (adequacy, consistency, accuracy and reliability) of the parameters provided by the methodology.





CDM - Executive Board



EB 42 Report Annex 12 Page 77

(iii) The appropriateness of procedures how project participants should select any parameters in cases where these are not provided in the methodology (e.g. from official statistics, expert judgment, proprietary data, IPCC Good Practice Guidance for LULUCF, commercial data and scientific literature).



<del>(iv) Any data gaps:</del>



(b) Assess whether the procedure does not increase the net anthropogenic GHG removals by sinks. Explain any shortcomings and list the required changes.



6. Data to be collected and archived for ex post actual net GHG removals by sinks

### Methodology procedure:

<u>List all data that should be collected and archived for the estimation of actual net GHG removals by sinks, using the table below. Monitored data shall be archived for 2 years following the end of the crediting period. Please add rows to the table below, as needed.</u>

<del>ID</del> <del>number</del>	<del>Data</del> <del>Variable</del>	<del>Data</del> <del>Unit</del>	<del>Data</del> source	Measured (m) calculated (e) estimated (e)	Recording frequency	Proportion of data monitored	Comment

## A/R WG Recommendation (to be completed by the A/R WG):

Assess the completeness and appropriateness of data compiled in the table, including the appropriateness of the indicated data sources, monitoring frequency, measurements procedures, etc. Assess whether the frequency of recording reflect the dynamics of the processes that determine the emissions of GHG or the changes in carbon stocks within the project boundary. Explain any shortcomings and list the required changes.



### 7. Leakage

### Methodology procedure:



Please refer to the guidance in Section II.6 above.

### Explanation/justification (if methodology procedure is not self-explanatory):



CDM - Executive Board



EB 42 Report Annex 12 Page 78

#### A/R WG Recommendation (to be completed by the A/R WG):

(a) Provide an assessment of the appropriateness and correctness of the methodological procedure to calculate ex-post leakage, including an assessment of:

(i) The choice of algorithms/formulae used and correctness of their application (e.g. mathematical deficiencies, inconsistencies in calculus of dimensions).



(ii) The appropriateness (adequacy, consistency, accuracy and reliability) of any parameters provided by the methodology.



(iii) The appropriateness of procedures used by project participants to select parameters in cases where these are not provided in the methodology (e.g. from official statistics, expert judgment, proprietary data, IPCC Good Practice Guidance for LULUCF, commercial data and scientific literature).



(iv) Any data gaps:



(b) State, whether the procedure does not underestimate leakage effects. Assess whether the procedure can be carried out in an unambiguous way, replicated, and subjected to a validation and/or verification study. Explain any shortcomings and list the required changes.



#### 8. Data to be collected and archived for leakage

List all data that should be collected and archived for the estimation of <u>leakage</u> emissions, using the table below. Monitored data shall be archived for 2 years following the end of the <u>crediting period</u>. Please add rows to the table below, as needed.

HD number	<del>Data</del> <del>Variable</del>	Data unit	<del>Data</del> source	Measured (m) Calculated (e) estimated (e)	Recording frequency	Proportion of data monitored	Comment

#### A/R WG Recommendation (to be completed by the A/R WG):

Assess the completeness and appropriateness of data compiled in the table, including the appropriateness of the indicated data sources, monitoring frequency, measurements procedures, etc. Explain any shortcomings and list the required changes.





**CDM - Executive Board** 



EB 42 Report Annex 12 Page 79

### 9. Ex post net anthropogenic GHG removal by sinks

### Methodology procedure:



Net anthropogenic GHG removals by sinks are defined as the actual net GHG removals by sinks minus the baseline net GHG removals by sinks minus leakage.

Please provide the formulae to calculate net anthropogenic GHG removals by sinks for project activities using tCERs and for those using lCERs.

Please refer to the latest guidance by the Executive Board regarding these formulae.

### A/R WG Recommendation (to be completed by the A/R WG):

State, whether the formulae provided to calculate ex-post net anthropogenic GHG removals by sinks for the project activities using ICERs or tCERs are consistent with the latest guidance provided by the CDM Executive Board, and if not evaluate the validity of the formulae.



#### 10. Conservative approach and uncertainties

#### **Methodology procedure:**



Explain how the methodology ensures that <u>net anthropogenic GHG removals by sinks</u> are estimated in conservative manner, taking into account the uncertainties of the methodology. In doing so you may assess and describe the uncertainties of the <u>baseline methodology</u>, in particular regarding:

- (a) The basis for determining the baseline scenario;
- (b) Algorithms and formulae;
- (c) Key assumptions;
- (d) Data.

#### Explanation/justification (if methodology procedure is not self-explanatory):

حح

#### A/R WG Recommendation (to be completed by the A/R WG):

State, whether the methodology takes into account uncertainties by appropriate choice of monitoring methods, such as number of samples, to achieve reliable estimates of net anthropogenic greenhouse gas removals by sinks. State whether the methodology ensures that the net anthropogenic GHG removals by sinks are estimated in conservative manner, taking in to account the uncertainties of the methodology. If not explain the shortcomings and list the required changes.

#### 11. Other information



Explanation of how the <u>baseline methodology</u> allows for the development of baselines in a transparent manner.





CDM - Executive Board

EB 42 Report Annex 12 Page 80

Provide a	av other	informa	tion	hora
1 10 vide ai	ry other	IIIIOIIII	tion.	HUIC

A/R WG Recommendation (to be completed by the A/R WG):

Assessment of the description and consistency of the methodology

- a) State whether this proposed A/R monitoring methodology is compatible and consistent with the proposed A/R baseline methodology and if not what are the inconsistencies?
- b)—State whether the A/R monitoring methodology has been described in an adequate and transparent manner. If not, explain the shortcomings and list the required changes.

<del>>></del>

c) State whether any other source of information (i.e. other than documentation on this proposed A/R methodology available on the UNFCCC CDM website) has been used by you in evaluating this methodology. If so, please provide specific references:

\_\_

d) Indicate any further comments:





CDM - Executive Board

EB 42 Report Annex 12 Page 81

			<u> </u>				
Section IV: Lists of variables, acronyms and references							
<del>1. l</del>	<del>List of varia</del>	bles used	in equations:				
	<del>Variable</del>	SI Unit	<b>Description</b>				
<del>2.</del> ]	<del>List of acro</del>	<del>nyms used</del>	<del>in the methodologies:</del>				
	<b>Acronym</b>	<b>Descript</b>	<del>iion</del>				
3 1	References:						
<del>5.</del> 1	ACTOT CHECS.						
<del>&gt;&gt;</del>							
_							

TECHNICAL GUIDELINES FOR THE DEVELOPMENT OF NEW AFFORESTATION/REFORESTATION BASELINE AND MONITORING METHODOLOGIES

#### **CONTENTS**

Section I. General guidance on proposed new A/R baseline and monitoring methodologies

Section II. Summary and applicability of the baseline and monitoring methodology

Section III. Baseline methodology description

Section IV. Monitoring methodology description

**ANNEX 1. List of standard variables** 

ANNEX 2. Definitions relevant to A/R CDM baseline and monitoring methodologies

Note: The document is prepared with the aim to facilitate the development of new A/R methodologies and as such is a guidance document. The decisions/guidance provided by either by the Board or COP are legally valid and this document does not replace such decisions or guidance provided. The document is a living document and shall be revised, as and when required, to accommodate EB and/or COP/MOP decisions.



CDM - Executive Board



EB 42 Report Annex 12 Page 82

# PART IV: GENERAL GUIDANCE ON PROPOSED NEW BASELINE AND MONITORING METHODOLOGIES

Note: The document is prepared with the aim to facilitate the development of new A/R methodologies and as such is a guidance document. The decisions/guidance provided by either by the Board or COP are legally valid and this document does not replace such decisions or guidance provided. The document is a living document and shall be revised, as and when required, to accommodate EB and/or COP/MOP decisions.

## **CONTENTS**

A.	Procedure for selection of the most plausible baseline scenario	Page	89
1.	General issues	Page	89
2.	Afforestation/reforestation in the baseline scenario (EB 24, Annex 19)	Page	89
3.	Consideration of national and/or sectoral policies and circumstances in baseline		
	scenarios (EB 23, Annex 19).	Page	90
<mark>B.</mark>	Additionality	Page	90
1.	General issues	Page	90
2.	Use of the "Tool for the demonstration and assessment of additionality in		
	A/R CDM project activities" (EB 35, Annex 17).	Page	95
C	Net anthropogenic GHG removals by sinks, actual net GHG removals by sinks,		
	seline net GHG removals by sinks, and leakage	Page	92
1.	General guidance	Page	92
2.	Pre-project emissions (EB 22, Annex 15, EB 28, Para 31 & 32)	Page	95
3.	Guidance on avoiding double counting of emission sources (EB 25, Para 38)	Page	96
<mark>4.</mark>	Losses of carbon in carbon pools from road construction (EB 24, Para 56 (c)	Page	96
5.	Specific guidance on leakage.	Page	97
<mark>D.</mark>	Equations to calculate tCERs and ICERs (EB 22, Annex 15)	Page	98
<b>E.</b>	Changes required for methodology implementation in 2nd and 3rd crediting		
	riods (EB 20, Annex 7).	Page	99



CDM - Executive Board



EB 42 Report Annex 12 Page 83

### A. Forms to be used for submitting new methodologies

A strong link between <u>baseline and monitoring methodologies</u> is to be provided. New baseline and monitoring methodologies shall be proposed and approved together.

The form "proposed new baseline and monitoring methodologies for A/R" (CDM-AR-NM) is to be used to propose a new baseline and monitoring methodology. This form shall fully and completely describe the baseline and monitoring methodology. The most recent version of this form may be downloaded from the "forms" section of the UNFCCC CDM website <a href="http://unfecc.int/cdm">http://unfecc.int/cdm</a> or obtained from the UNFCCC secretariat by e-mail (cdm-info@unfecc.int) or in print via fax (+49-228-815-1999).

The form "proposed new <u>baseline and monitoring methodologies</u> for A/R" (CDM-AR-NM) shall be accompanied by a "Project Design Document for A/R" (CDM-AR-PDD) with sections A-E completed, in order to demonstrate the application of the proposed new methodology to a proposed A/R CDM project activity.

The form "proposed new <u>baseline and monitoring methodologies</u> for A/R" (CDM-AR-NM) shall be submitted to the Executive Board in accordance with "Procedures for submission and consideration of a proposed <u>new A/R methodology</u>". For the most recent version of the procedures, please refer to procedures page of the UNFCCC CDM website <a href="http://cdm.unfccc.int/Reference/Procedures">http://cdm.unfccc.int/Reference/Procedures</a>.

Each proposed new baseline and monitoring methodology should use a separate form "proposed new baseline and monitoring methodologies for A/R" (CDM-AR-NM). "Proposed new baseline and monitoring methodologies for A/R" (CDM-AR-NM) forms for several new baseline and monitoring methodologies may be submitted together with the same CDM-AR-PDD for several components of a proposed project activity.

For additional guidance on aspects to be covered in the description of a new methodology, please refer to guidance and clarifications by the Executive Board on the "guidance—clarifications" section of the UNFCCC CDM website (http://cdm.unfccc.int/Reference) and the "Glossary of CDM terms" Project participants should use IPCC default values when country or project specific data are not available or difficult to obtain. Information on these values is provided in the Intergovernmental Panel on Climate Change (IPCC) Good Practice Guidance (GPG) for Land Use, Land Use Change and Forestry (LULUCF) and IPCC 2006 Guidelines for National GHG Inventories 17.

<u>Project participants</u> shall refrain from providing glossaries or using key terminology not used in the documents of the Conference of the Parties (COP), the COP/MOP, the "Glossary of CDM terms", and they shall refrain from rewriting these instructions.

Methodology developers should familiarize themselves with all A/R CDM methodologies already approved by the CDM Executive Board prior to developing their own new methodology, and should to the maximum extent possible use text, equations and explanation/justification from approved methodologies whenever providing equivalent methodology to that provided by existing approved methodologies.

<sup>15</sup> http://cdm.unfccc.int/Reference/Guidclarif

<sup>16-</sup>http://www.ipec-nggip.iges.or.jp/public/gpgluluef/gpgluluef.htm

<sup>17-</sup>http://www.ipec-nggip.iges.or.jp/public/2006gl/index.htm



CDM - Executive Board



EB 42 Report Annex 12 Page 84

# B. General guidelines for completing the proposed new baseline and monitoring methodologies for A/R form (CDM-AR-NM)

All sections (except those to be filled in by the A/R WG) of the form CDM-AR-NM shall:

Be completed in a fashion that can be readily used as an <u>approved methodology</u>. This requires use of appropriate format, language, and level of specificity. Text shall be clear and succinct, well written, and logically sequenced. It shall describe the procedures in a manner that is sufficiently explicit to enable the methodology to carried out by a methodology user, applied to projects unambiguously, and reproduced by a third party. It shall be possible for projects following the methodology to be subjected to a validation and/or verification study.

Be generally appropriate for the entire group of <u>project activities</u> that satisfy the specified applicability conditions. A <u>new methodology</u> should therefore stand independently from the specific project activity proposed in the draft CDM-AR-PDD with which the <u>new methodology</u> is being submitted. The methodology should not make direct reference to, or depend on characteristics of, the specific <u>project activity</u> being proposed in the draft CDM-AR-PDD. It should not refer to specific <u>project activities</u> or locations, project-specific conditions or project-specific parameters. This project-specific information should be described in the draft CDM-AR-PDD; however, it can be referred to in the explanation/justification section to help explain the methodology.

Present methodology steps as one might present a recipe. In doing so, clearly state what the methodology user must do and what information must be presented in the resulting CDM-AR-PDD. It should include all algorithms, formulae, and step-by-step procedures needed to apply the methodology and validate the project activity, i.e. calculating <u>baseline net GHG removals by sinks</u>, project emissions and removals, and <u>leakage</u> emissions. The completed form shall provide standalone replicable methodologies, and avoid reference to any secondary documents other than EB-approved tools, approved A/R methodologies and IPCC Guidelines.

Indicate precisely what information the project proponent must report in the draft CDM-AR-PDD and/or in monitoring reports.

Support important procedures and concepts with equations and diagrams (if necessary). Non-essential information should be avoided.

Refer by name and reference number to approved methodologies and tools if they are used in whole or in part in the proposed methodologies. Any proposed modifications and/or additions to approved tools and methodologies need to be clearly highlighted.

Include instructions to assist in implementing the methodology in a conservative manner where logical or quantitative assumptions have to be made by the methodology user, particularly in cases of uncertainty.

The "explanation and justification" sections shall:

Be used only where methodological procedures are not self explicable.

Be used to assist the assessment by the AR WG and the Executive Board in reviewing the methodology. If the proposed methodology is approved these sections are removed from the final version.

Provide the rationale for the procedures presented.

CDM – Executive Board



EB 42 Report Annex 12 Page 85

If the procedure draws from an approved methodology or tool, provide reference of the same and clearly note any changes to them or elaborations of them. Justify why such changes have been made.

Point out the key logical and quantitative assumptions, i.e., those assumptions to which the results of the baseline methodology are particularly sensitive.

Be clear about sources of uncertainty. Clearly point out which logical or quantitative assumptions have significant uncertainty associated with determining them. If the methodology makes a certain assumption in cases where there is uncertainty, explain why this assumption is appropriate.

Explain how the methodology ensures conservativeness. Explain how the procedures and assumptions on which the procedures rely are conservative. In particular, explain how assumptions in the case of uncertainty are conservative.

Use of equations, variables and nomenclature

The mathematical descriptions, including the numbering of equations and the description of parameters and variables, should comply with the following formal requirements.

#### Variables and nomenclature

Parameters, variables, statistics and particularly indices should be chosen unambiguously and used consistently throughout the document.

The nomenclature of variables contained in Annex 1 of this document to these guidelines should be used wherever possible.

Variables not contained in the standard nomenclature should be named with two or three upper case letters that are first letters of each key word describing variable (e.g. soil depth = SD).

Where a variable refers to emissions from a particular gas, the formula of the gas should be indicated as a subscript (e.g.  $BE_{N2O}$ ).

Consistency of units should be thoroughly checked for each equation.

Global Warming Potentials and further default parameters (e.g. emission factors, emission ratios, etc.) should be included as parameters in equations, not as values, e.g. "GWP<sub>N2O</sub>" instead of "310".

Parameters, variables and statistics in the text should be uniformly in italic.

Use International System Units (http://www.bipm.fr/enus/3\_SI/si.html). (EB09, Annex 3, Para 6, http://cdm.unfccc.int/EB/009/eb09repa3.pdf).

### **Equations**

All equations shall be numbered in order of their appearance.

Brackets in equations should be pair wise and made only where necessary; the first brackets in an equation should be round, further brackets can be square or have other shapes.

Sigma signs should be provided with indices indicating the range of the variables (e.g.

$$\sum_{i=1}^{n} X_{i}$$
, where *i* varies from 1 to *n*).

A short explanatory description should precede equations.



CDM - Executive Board

EB 42 Report Annex 12 Page 86

Include description of variables, statistics and parameters names in a table below each equation.

Descriptions of variables, statistics and parameters should be uniform aligned identically throughout the document using the same space between lines, and follow the example of AR AM0001.

All parameters and variables of an equation—including the one on the left-hand side of the equals sign—should be listed in the table and described in the description of parameters, variables, and statistics to allow for easy understanding and a consistency check, including the checking of units.

Parameters, variables and statistics in the equation and in the description of parameters, variables and statistics should be formally identical.

Parameters, variables, and statistics should be listed in the description table in the order of their appearance.

Units in the descriptions of parameters, variables and statistics should be separated uniformly from the descriptive text throughout the document using brackets or semicolon, e.g. tree height (m) or aboveground dry biomass; t (1t = 1 Mg) or t d.m./ha.

Equations should be referred to by their numbers (e.g. Eq. 7).

All gas names should conform to standard scientific practices; check CO<sub>2</sub> and other names of gases (CH<sub>4</sub>, N<sub>2</sub>O, NO<sub>X</sub> etc.) do not use CO<sub>2</sub>, CO<sub>2-e</sub>, CH<sub>4</sub> etc. If required to express a result for a non-CO<sub>2</sub> gas in CO<sub>2</sub> equivalent units, denote this by using "CO<sub>2</sub>-e".

Use a space between d.m. (dry matter) and further units, e.g. d.m. m<sup>3</sup> instead of d.m.m<sup>3</sup>

Negative exponents should be written uniformly throughout the document, e.g. t CO<sub>2</sub>/yr or t CO<sub>2</sub> yr<sup>-1</sup>).

Tables and lists of parameters and variables

The same requirements apply mutatis mutandis as outlined under point 12.

The text in tables should consistently start with a capital letter or a small letter, as appropriate for each column.

Parameters and variables in the main text

Parameters and variables in the text should be uniformly in italic.

All gas names should conform to standard scientific practices; check CO<sub>2</sub> and other names of gases (CH<sub>4</sub>, N<sub>2</sub>O, NO<sub>x</sub>) for CO<sub>2</sub>, CO<sub>2-e</sub>. CH<sub>4</sub> etc. If required to express a result for a non-CO<sub>2</sub> gas in CO<sub>2</sub> equivalent units, denote this by using "CO<sub>2</sub>-e."

### List of default values

A complete list of default values (GHG potentials, emission factors, etc.) including their sources should be included in the "List of variables used in equations" section of the methodology.

The sources for the defaults values must either be publicly accessible (e.g. through a website link or bibliographic reference) or appended to the methodology.



CDM - Executive Board



EB 42 Report Annex 12 Page 87

# SECTION III. SUMMARY AND APPLICABILITY OF THE BASELINE AND MONITORING METHODOLOGIES

#### A. Methodology title and history of submission

- 1. Provide an unambiguous title for the proposed methodology. The title should reflect the project types to which the methodology is applicable. Do not use project-specific titles. Please indicate in Section I.1. the following:
  - (a) The title of the proposed methodology;
  - (b) The version number of the document;
  - (c) The date of the document.
- 2. State whether the proposed methodology is based on a previous submission or an approved methodology and, if so, explain briefly the main deviation(s) and their rationale use language from the CDM-AR-NM form and guidance. Where the methodology references other approved methodologies, the following guidance should be followed:
  - (a) The new methodology should state when a section is used verbatim;
  - (b) If the original text is modified in any way, then all modifications should be highlighted.

#### B. Selected baseline approach from paragraph 22 of the CDM A/R modalities and procedures

1. If the original text is modified in any way, then all modifications should be highlighted. Developers of a new baseline methodology shall select the approach from paragraph 22 of the CDM A/R modalities and procedures (page 67 of the document <a href="http://cdm.unfccc.int/Reference/COPMOP/08a01.pdf#page=67">http://cdm.unfccc.int/Reference/COPMOP/08a01.pdf#page=67</a>> that is most consistent with the underlying algorithms and data sources used in the proposed baseline methodology, and justify the choice on this basis.

#### C. Applicability conditions

- 1. List any conditions that a proposed CDM project activity must satisfy in order for the methodology to be applicable. The applicability conditions shall describe the unique character of a methodology and cover, *inter alia*:
  - (a) Type and purpose of the project activity and pre-project land use;
  - (b) Conditions for the exclusion of carbon pools covered;
  - (c) Conditions for the exclusion of possible GHG emissions by sources or removals by sinks;
  - (d) Conditions for the exclusion of leakage activities and emission sources;
  - (e) Conditions related to the selection of baseline approach and procedure;
  - (f) Data requirements;
  - (g) Conditions related to the management of the project (e.g. indispensable infrastructure, disposal of waste, use of agrochemicals);
  - (h) Required sectoral circumstances and local conditions.



**CDM - Executive Board** 

EB 42 Report Annex 12 Page 88

2. Applicability conditions have to be worded in a way that their compliance can be checked. In some cases, compliance with an applicability condition is obvious, easily validated, and unlikely to change. In other cases, however, methodological guidance including respective thresholds has to be provided on how to test *ex ante* and/or *ex post* the compliance with an applicability condition, and the consequences of non-compliance would need to be indicated in the methodology.

#### D. Selected carbon pools and emissions sources

1. State which carbon pools and project emission sources, and the corresponding gases, are included and accounted. Explain whether any GHG emissions by sources related to the actual net GHG removals by sinks have been excluded, and if so, justify their exclusion. Use the table provided in the CDM-AR-NM. If carbon pools and/or GHG emission sources are excluded, provide corresponding applicability conditions in the in the appropriate sub-section of Section I of the CDM-AR-NM.

#### E. Summary description of major baseline and monitoring methodological steps

- 1. For the baseline and monitoring methodology, summarize the key elements of the proposed new methodology, including brief statements on how the proposed methodology:
  - (a) Sets the physical project boundary;
  - (b) Identifies the carbon pools, and emissions by sources, to be accounted;
  - (c) Selects the most plausible baseline scenario;
  - (d) Demonstrates additionality;
  - (e) Estimates baseline net GHG removals by sinks;
  - (f) Estimates ex ante net GHG removals by sinks;
  - (g) Estimates leakage;
  - (h) Identifies and collects monitoring data;
  - (i) Estimates ex post actual net GHG removals by sinks;
  - (j) Provides a conservative and transparent approach to estimating net GHG removals by sinks.
- 2.In doing so, if relevant, describe how this methodology builds on, complements, and/or provides an alternative to approved methodologies. Please do not exceed one page. The detailed explanation of the methodology is to be provided in Sections II and III of the CDM NM form; however, this section should provide a clear enough picture of the methodology to enable a quick assessment—in combination with the applicability conditions—if the methodology is not applicable to a project activity without necessity of reading the entire document.



CDM - Executive Board



EB 42 Report Annex 12 Page 89

#### VIII. SECTION III. BASELINE METHODOLOGY DESCRIPTION

#### A. Project boundary

Describe and justify the physical delineation of the project boundary and the carbon pools, gases and sources included.

#### A. Procedure for selection of the most plausible baseline scenario

#### 1. General issues

- 1. The baseline for an A/R CDM project activity is the scenario that reasonably represents the sum of the changes in carbon stocks in the <u>carbon pools</u> within the <u>project boundary</u> that would occur in the absence of the proposed A/R CDM project activity. A <u>baseline</u> shall cover all <u>carbon pools</u> within the <u>project boundary</u>, but project participants may choose not to account for one or more carbon pools if they provide transparent and verifiable information showing that the choice will not increase the expected <u>net anthropogenic GHG removals by sinks</u>. The general characteristics of a baseline are contained in paragraphs 20 to 22 of the CDM A/R modalities and procedures (pages 20 and 21 of the document
- <a href="http://cdm.unfccc.int/Reference/Documents/dec19">http://cdm.unfccc.int/Reference/Documents/dec19</a> CP9/English/decisions 18 19 CP.9.pdf>.
- 2. Different scenarios may be elaborated as potential evolutions of the situation existing before the proposed CDM project activity. The continuation of a current activity could be one of them; implementing the proposed project activity without registration as CDM project activity may be another; and many others could be envisaged.
- 3. Provide a systematic, step-by-step procedure for determining the most likely <u>baseline</u> <u>scenario</u>. Explain in the "explanations/justification" section why the proposed procedure for determining the <u>baseline scenario</u> is appropriate for the applicability conditions.
- 4. This procedure should describe a process for identifying the options to be considered as plausible candidate <u>baseline scenarios</u>. Justify that the range of options to be considered as plausible <u>baseline scenarios</u> is sufficiently comprehensive. The options to be considered should not exclude plausible options that, if included, might result in the determination of a different <u>baseline scenario</u>. Baseline methodologies shall require a narrative description of all reasonable baseline scenarios.
- 5. Highlight the key logical assumptions and quantitative factors underlying the chosen <u>baseline</u> scenario the uncertainty associated to it, and how this uncertainty is to be addressed.

Ensure logical consistency between the baseline scenario selected as most likely, and the methodology and formulae used to calculate the baseline net GHG removals by sinks.

#### 2. Afforestation/reforestation in the baseline scenario (EB 24, Annex 19)

- 1. The following issues shall be addressed in afforestation / reforestation CDM methodologies that consider afforestation/reforestation as a baseline scenario and account for accelerated accumulation of carbon in selected carbon pools:
  - (a) At the start of the A/R CDM project all land areas included in the project boundary shall comply with eligibility of land;
  - (b) Project proponents shall propose and justify the method used to assess the baseline rate of afforestation/reforestation;



CDM - Executive Board

EB 42 Report Annex 12 Page 90

- (c) Assessment of additionality shall include justification that the increased rate of afforestation/reforestation would not occur in the absence of the project activity and results from direct intervention by project participants;
- (d) GHG emissions occurring outside the project boundary and attributable to the A/R activity are to be considered both in the baseline situation as well as in the project situation. Therefore the provisions under paragraph 1b in Annex 15 of EB 22 do not apply in this case.

# 3. Consideration of national and/or sectoral policies and circumstances in baseline scenarios (EB 23, Annex 19)

- 1. A baseline scenario shall be established taking into account relevant national and/or sectoral policies and circumstances, such as historical land use practices and the economic situation in the project sector.
- 2. As a general principle, national and/or sectoral policies and circumstances are to be taken into account on the establishment of a baseline scenario, without creating perverse incentives that may impact Host Parties' contributions to the ultimate objective of the Convention.
- 3. National and/or sectoral land-use policies or regulations, which give comparative advantages to afforestation/reforestation activities and that have been implemented since the adoption by the COP of the CDM M&P (decision 17/CP.7, 11 November 2001), need not be taken into account in developing a baseline scenario (i.e. the baseline scenario could refer to a hypothetical situation without the national and/or sectoral policies or regulations being in place).

#### **B.** Additionality

#### 1. General issues

- 1. Provide a systematic step by step procedure for determining whether or not the <u>project</u> activity is, or is part of, the <u>baseline scenario</u>, and thereby determining whether the <u>project activity</u> is additional. The methodology should clearly state what the methodology user must do and what information must be presented in the resulting CDM PDD in order to make a logical and well-substantiated case for the project's additionality.
- 1. Project Participants-may-shall propose their ownan approaches to demonstrate additionality. Examples of approaches that may be used to demonstrate that a project activity is additional and therefore not the baseline scenario include, among others (EB 10, Annex 1, Para 2&3 <a href="http://cdm.unfccc.int/EB/010/eb10repan1.pdf">http://cdm.unfccc.int/EB/010/eb10repan1.pdf</a>:
  - (a) A flow-chart or series of questions that lead to a narrowing of potential baseline options; and/or;
  - (b) A qualitative or quantitative assessment of different potential options and an indication of why the non-project option is more likely; and/or
  - (c) A qualitative or quantitative assessment of one or more barriers facing the proposed project activity; and/or
  - (d) An indication that the A/R activity is not required by a Party's legislation/regulations or these legislation/regulations are systematically not enforced.

Present the procedures in each step in as much detail as needed, but avoid repetition that is not needed for reasons of clarity.



CDM - Executive Board



EB 42 Report Annex 12 Page 91

Justify in the "explanation/justification" section why the proposed procedure is an appropriate procedure for establishing the project's additionality. Highlight the key logical assumptions and quantitative factors underlying the procedure for demonstrating the project activity is additional. State clearly which assumptions and factors have significant uncertainty associated with them, and how such uncertainty is to be addressed. If relevant, explain how national and/or sectoral policies and eircumstances are taken into account by the methodology.

- 2. <u>Use of the "Tool for the demonstration and assessment of additionality in A/R CDM project activities" (EB 35, Annex 17) or "Combined tool to identify baseline scenario and demonstrate additionality in A/R CDM project activities" (EB 35, Annex 19)</u>
- 1. The use of the "Tool for the demonstration and assessment of additionality in A/R CDM project activities" (EB 35, Annex 17) is intended to facilitate the process of submitting methodologies, and the use of the tool is not mandatory for preparing methodologies (Para 9, Decision 12/CP.10, page 3 of the document http://unfccc.int/resource/docs/cop10/10a02.pdf//page=2; Para 28, Decision 7/CMP.1, page 97 of the document http://unfccc.int/resource/docs/2005/cmp1/eng/08a01.pdf//page=93).
  - 2. When reference is made in approved methodologies to the use of the tool, this means that the tool is part of the methodology and shall be used per se (EB21, paragraph 17 page 5 of the document http://edm.unfecc.int/EB/021/eb21rep.pdf)
  - 3. Project participants are encouraged to suggest further details on how to implement this tool to specific project types covered by the proposed methodology. If project participants suggest such further details, in the proposed methodology, they should refer to the tool and reproduce only the section(s) of the "Tool for demonstrating the additionality of afforestation and reforestation", they propose to modify, clearly highlighting the proposed changes and/or additions to the tool. (EB18, Para 20)

# Relationship between the demonstration of additionality and the selection of the baseline scenario

- 1. Submitted new afforestation and reforestation baseline and monitoring methodologies often try to identify and justify the baseline scenario as part of the additionality assessment. However, the selection of the baseline scenario and the additionality assessment should be methodologically separated. (EB 21, Annex 20 <a href="http://cdm.unfcce.int/EB/021/eb21repan20.pdf">http://cdm.unfcce.int/EB/021/eb21repan20.pdf</a>).
- 2. The use of the tool to assess and determine additionality (EB 35, Annex 17) does not replace the need for the baseline methodology to provide for a stepwise approach justifying the selection and determination of the most plausible baseline scenario alternatives. Project participants proposing new baseline methodologies shall ensure consistency between the determination of additionality of a project activity and the determination of a baseline scenario. (EB 17, Para 16, <a href="http://edm.unfece.int/EB/017/eb17rep.pdf">http://edm.unfece.int/EB/017/eb17rep.pdf</a>; EB 21, Annex 16, <a href="http://edm.unfece.int/EB/021/eb21repan16.pdf">http://edm.unfece.int/EB/021/eb21repan16.pdf</a>).
- 3. Project participants may use the "Combined tool to identify baseline scenario and demonstrate additionality in A/R CDM project activities" to identify the baseline scenario and simultaneously demonstrate additionality in A/R CDM project activities. Application of this tool allows for transparent identification of baseline scenario which further allows for conservative establishing of baseline net greenhouse gas removals by sinks for a proposed afforestation or reforestation project under the CDM (EB 35, Annex 19). In this case project proponents shall address the selection and determination of the most plausible baseline scenario alternatives and additionality using the step wise approach provided in the tool.



CDM - Executive Board



EB 42 Report Annex 12 Page 92

# C. Net anthropogenic GHG removals by sinks, actual net GHG removals by sinks, baseline net GHG removals by sinks, and leakage

#### 1. General guidance

1. The mathematical descriptions, including the numbering of equations and the description of parameters and variables, shall comply with the following formal requirements.

#### 2. Variables and nomenclature:

- Parameters, variables, statistics and particularly indices shall be chosen unambiguously and used consistently throughout the document;
- (b) The nomenclature of variables contained in Annex 1 of this document to these guidelines should be used wherever possible;
- Variables not contained in the standard nomenclature should be named with two or three upper case letters that are first letters of each key word describing variable (e.g. soil depth = SD);
- Where a variable refers to emissions from a particular gas, the formula of the gas should be indicated as a subscript (e.g.  $BE_{N2O}$ );
- (e) In the text use 'monitoring event' rather than 'monitoring point';
- (f) All subscripts should be at the same level. Variables should not be presented with subscripted subscripts. The following for example is incorrect;

$$LK_{\mathit{FFL},t} = LK_{\mathit{CH}}\,{}_{^{4\mathit{FFL},\mathit{Form},t}} + LK_{\mathit{CH}}\,{}_{^{4\mathit{FFL},\mathit{monure},t}} + LK_{N_2\mathcal{O}_{\mathit{FFL},\mathit{monure},t}}$$

- (g) Separate subscripts to a variable with commas or spaces e.g.  $\Delta C i,j$  not  $\Delta C ij$ ;
- (h) Subscripts should follow the order from the more generic to specific. For example,

 $\Delta C_{BSL,i,j}$  not  $\Delta C_{i,j,BSL}$ .  $LK_{Enteric,CH4}$  not  $LK_{CH4,Enteric,CH4}$ 

- (i) Do not mix unit names and symbols within one expression, since names are not mathematical entities. For example, cubic meter per hectare not m<sup>3</sup> per hectare should be used;
- (j) Use a semicolon to separate the descriptive text from the units;
- (k) Throughout the manuscript, use a hyphen not a minus for the negative exponent;
- (l) C shall be used as a symbol for carbon only and not to represent e.g. crown area/diameter or carbon stocks. Similarly N is to be used for the total number of sample units not for e.g. number of stems;
- (m) BEF is the acronym for biomass expansion factor, and BEF1 and BEF2 are the variables. However, in the methodology BEF or BEFs have been used to mean both variables and acronyms. To be consistent italic type is used only for the variable and not the acronym;
- (n) The text for "root to shoot ratio" should be written as "root-to-shoot ratio" with an en dash (meaning "to" or "and" in a two word concept) and a hyphen should not be used;
- (o) Consistency of units should be thoroughly checked for each equation;



CDM - Executive Board



EB 42 Report Annex 12 Page 93

- Global Warming Potentials and further default parameters (e.g. emission factors, emission ratios, etc.) should be included as parameters in equations, not as values, e.g. " $GWP_{N2O}$ " instead of "310";
- (q) Parameters, variables and statistics in the text should be uniformly in italic;
- (r) Use International System Units <a href="http://www.bipm.fr/enus/3\_SI/si.html">http://www.bipm.fr/enus/3\_SI/si.html</a>. (EB 09, Annex 3, Para 6, <a href="http://cdm.unfccc.int/EB/009/eb09repa3.pdf">http://cdm.unfccc.int/EB/009/eb09repa3.pdf</a>).

### 3. Equations:

- (a) All equations shall be numbered in order of their appearance;
- Brackets in equations should be pair wise and made only where necessary; the first brackets in an equation should be round, further brackets can be square or have other shapes;
- (c) Sigma signs should be provided with indices indicating the range of the variables e.g.

$$\sum_{i=1}^{n} X_{i}$$
, where *i* varies from 1 to *n*).

- (d) A short explanatory description should precede equations;
- (e) Equations should be typed using equation editor and not copied as picture from other methodologies.
- 4. Include description of variables, statistics and parameters names in a table below each equation:
  - (a) Descriptions of variables, statistics and parameters should be uniform aligned identically throughout the document using the same space between lines, and follow the example of AR-ACM-0001;
  - (b) All parameters and variables of an equation including the one on the left-hand side of the equals sign should be listed in the table and described in the description of parameters, variables, and statistics to allow for easy understanding and a consistency check, including the checking of units;
  - Parameters, variables and statistics in the equation and in the description of parameters, variables and statistics should be formally identical;
  - Parameters, variables, and statistics should be listed in the description table in the order of their appearance;
  - Units in the descriptions of parameters, variables and statistics should be separated uniformly from the descriptive text throughout the document using brackets or semicolon, e.g. tree height (m) or above-ground dry biomass; t (1t = 1 Mg) or t d.m./ha;
  - (f) Equations should be referred to by their numbers (e.g. Eq. 7);
  - All gas names should conform to standard scientific practices; check CO<sub>2</sub> and other names of gases (CH<sub>4</sub>, N<sub>2</sub>O, NO<sub>X</sub> etc.) do not use CO<sub>2</sub>, CO<sub>2-e</sub>, CH<sub>4</sub> etc. If required to express a result for a non-CO<sub>2</sub> gas in CO<sub>2</sub> equivalent units, denote this by using "CO<sub>2</sub>-e":
  - (h) Use a space between d.m. (dry matter) and further units, e.g. d.m. m<sup>-3</sup> instead of d.m.m<sup>-3</sup>;



CDM - Executive Board



- (i) Negative exponents should be written uniformly throughout the document, e.g. t CO<sub>2</sub>/yr or t CO<sub>2</sub> yr<sup>-1</sup>). The project proponents may choose one option like in the consolidated methodology AR-ACM-001.
- 5. Tables and lists of parameters and variables:
  - (a) All parameters, variables and default values shall be described only once in the methodology. The sources for the defaults values must either be publicly accessible (e.g. through a website link or bibliographic reference) or appended to the methodology;
  - (b) The text in tables should consistently start with a capital letter or a small letter, as appropriate for each column. The project proponents may choose one option like in the consolidated methodology AR-ACM0001.
- 6. Parameters and variables in the main text:
  - (a) Parameters and variables in the text should be uniformly in italic;
  - (b) All gas names should conform to standard scientific practices; check CO<sub>2</sub> and other names of gases (CH<sub>4</sub>, N<sub>2</sub>O, NO<sub>X</sub>)-for-do not use CO<sub>2</sub>, CO<sub>2-e</sub>, CH<sub>4</sub> etc. If required to express a result for a non-CO<sub>2</sub> gas in CO<sub>2</sub> equivalent units, denote this by using "CO<sub>2</sub>-e;
  - (c) A complete list of default values (GHG potentials, emission factors, etc.) including their sources should be included in the "List of variables used in equations" section of the methodology.
- 7. The sources for the defaults values must either be publicly accessible (e.g. through a website link or bibliographic reference) or appended to the methodology.
- 1. Elaborate all algorithms and formulae used to estimate, measure or calculate actual net GHG removals by sinks, baseline net GHG removals by sinks, and leakage. Be specific and complete, so that the procedure can be carried out in an unambiguous way, replicated, and subjected to a validation and/or verification study:
  - (a) Present the mathematical descriptions as required in Section 1.C:
  - (b) Explain the underlying rationale for algorithm/formulae;
  - (c) Justify the conservativeness of the algorithms/procedures; to the extent possible, include methods to quantitatively account for uncertainty in key parameters and statistics.
- 2. Elaborate all statistics, parameters, coefficients, and variables used in the calculation of baseline GHG removals by sinks, actual net GHG removals by sinks, and leakage in accordance with Section 1.C:
  - (a) For those values that are provided in the methodology:
    - (i) Clearly indicate the precise references (author, title, date, publisher, and chapter/section/page/equation/table number as appropriate) from which these values are taken (e.g. official statistics, IPCC Guidelines, commercial and scientific literature);
    - (ii) Justify the conservativeness of the values provided.
  - (b) For those values that are to be provided by the project participant, clearly indicate how the values are to be selected and justified, for example, by explaining:



**CDM - Executive Board** 

EB 42 Report Annex 12 Page 95

- (i) What types of sources are suitable (official statistics, expert judgment, proprietary data, IPCC, commercial and scientific literature, etc.);
- (ii) The vintage of data that is suitable (relative to the project crediting period):
- (iii) What spatial level of data is suitable (local, regional, national, international);
- (iv) How conservativeness of the values is to be ensured.
- For all data sources, specify the procedures to be followed if expected data are unavailable. For instance, the methodology could point to a preferred data source (e.g. national statistics for the past 5 years), and indicate a priority order for use of additional data (e.g. using longer time series) and/or fall back data sources to preferred sources (e.g. private, international statistics, etc.). (EB 09, Annex 3, Para 6, <a href="http://cdm.unfccc.int/EB/009/eb09repa3.pdf">http://cdm.unfccc.int/EB/009/eb09repa3.pdf</a>)

Explain in the "explanations/justifications" section any parts of the algorithm or formulae that are not self-evident (e.g. new or applied in circumstances that differ significantly from those in existing approved methodologies). Provide references as necessary. Explain implicit and explicit key assumptions in a transparent manner. State clearly which assumptions and procedures that have significant uncertainty associated with them, and how such uncertainty is to be addressed to maintain a conservative approach.

# 2. Pre-project emissions (EB 22, Annex 15; <a href="http://edm.unfece.int/EB/022/eb22\_repan15.pdf">http://edm.unfece.int/EB/022/eb22\_repan15.pdf</a>; EB 28, Para 31&32)

- 1. Where the baseline scenario is expected to correspond to approaches of paragraphs 22 (a) and (c) of the modalities and procedures for A/R CDM project activities:
  - (a) In accordance with paragraph 21 of the modalities and procedures for A/R CDM project activities, only the increase of pre-project GHG emissions as a consequence of the implementation of the project activity has to be taken into account in the calculation of net anthropogenic GHG removals by sinks;
  - (b) Pre-project GHG emissions by sources which are displaced outside the project boundary in order to enable an afforestation or reforestation project activity under the CDM shall not be included under leakage if the displacement does not increase these emissions with respect to the pre-project conditions. Otherwise, leakage for the displacement of pre-project activities is equal to the incremental GHG emissions compared with the pre-project conditions:
  - The above paragraphs 1 (a) and (b) are also valid for baseline and monitoring methodologies which apply the baseline approach defined in paragraph 22 (b) of the modalities and procedures for A/R project activities under the CDM in the first commitment period of the Kyoto Protocol (decision 5/CMP.1) to determine a baseline scenario.



CDM - Executive Board



EB 42 Report Annex 12 Page 96

#### 3. Guidance on avoiding double counting of emission sources (EB 25, paragraph 38)

1. The Board considered the proposal made by A/R WG on avoiding double counting of emission sources in a project activity, which has both A/R and non-A/R components. The Board agreed that the emissions associated with A/R activity should be accounted for in the A/R CDM project activity. In general all project activities using biomass for energy should account for emissions associated with production of biomass. However, in the case that it can be demonstrated that for a project activity using biomass for energy, which uses biomass originating from a registered A/R project activity (i.e. through contractual agreement for procurement of biomass) it need not account for emissions related to biomass production.

# 1. N<sub>2</sub>O Emissions from fertilizer application (EB 26, Para 50 <a href="http://edm.unfece.int/EB/026/eb26rep.pdf">http://edm.unfece.int/EB/026/eb26rep.pdf</a>)

- 4. Accounting for emissions of N<sub>2</sub>O from fertilizer application shall be as follows:
  - (a) Only direct (e.g. volatilization), and not indirect (e.g. run off), emissions of N<sub>2</sub>O from application of fertilizers within the project boundary shall be accounted for in A/R project activities;
  - (b) If the only source of N<sub>2</sub>O emissions, which is located outside the project boundary is due to the application of fertilizer in nurseries supplying seedlings to the A/R project activity, then these N<sub>2</sub>O emissions (either direct or indirect), may be considered as negligible.
  - 4. Losses of carbon in carbon pools from road construction (EB 24, Para 56 (c))
- 1. Losses of carbon in carbon pools due to the construction of access roads, within the project boundary, are negligible compared to net anthropogenic GHG removals by sinks over the crediting period, and so may be ignored (EB 24, paragraph 56).

## 2. Transparency and conservativeness

2. According to paragraph 45 (b) of the modalities and procedures (page 36 of the document <a href="http://unfccc.int/resource/docs/cop7/13a02.pdf//page=20>">http://unfccc.int/resource/docs/



**CDM – Executive Board** 



EB 42 Report Annex 12 Page 97

### 5. Specific guidance on leakage

- 1. "Leakage" is the increase in greenhouse gas emissions by sources that occurs outside the boundary of an afforestation or reforestation project activity under the CDM which is measurable and attributable to the afforestation or reforestation project activity.
- 2. Explain which sources of leakage are to be included, and which can be neglected.
- 3. Accounting of decreases of carbon pools outside the project boundary are to be considered as leakage and, in particular (EB 22, Annex 15, <a href="http://cdm.unfccc.int/EB/022/eb22\_repan15.pdf">http://cdm.unfccc.int/EB/022/eb22\_repan15.pdf</a>):
  - (a) In the case of deforestation as land clearance outside the project boundary due to activity shifting, effects on all carbon pools shall be considered;
  - (b) In the case of fuelwood collection or similar activities outside the project boundary, only the gathered volume of wood that is non-renewable shall be considered as an emission by sources if forests are not significantly degraded due to this activity. The equation (Eq. 3.2.8) for fuelwood gathering as outlined in IPCC GPG (2003, <a href="http://www.ipcc-nggip.iges.or.jp/public/gpglulucf/gpglulucf.htm">http://www.ipcc-nggip.iges.or.jp/public/gpglulucf/gpglulucf.htm</a> could be applied in combination with household surveys or Participatory Rural Appraisal (PRA). In the case that forests are significantly degraded, accounting rule 1 applies. "Not significantly degraded" means that the extracted volume results in emissions that are between 2% and 5 % of net actual GHG removals by sinks. If the extracted wood volume results in emissions that are below 2% of the net actual GHG removals by sinks, this type of leakage can be ignored.

#### Guidance related to Market leakage (EB 28, paragraph 33)

- 4. "Market leakage", which may include the increase in GHG emissions occurring outside the project boundary, attributable to effects of price, supply or demand of goods affected by the market impact of the A/R CDM project activity (for example the manufacture and sale of wood based products produced from wood harvested from the A/R CDM project activity), which is measurable and attributable to the A/R CDM project activity, shall not be accounted for in afforestation/reforestation baseline and monitoring methodologies (EB 28, paragraph 33).
- 5. Note that the volume of extracted wood products from forests outside the project boundary would be accounted for as leakage related to emissions by sources.

#### Specific guidance on estimation of net anthropogenic GHG removals by sinks

- 1. Elaborate the algorithms and formulae used to estimate, measure or calculate the net anthropogenic GHG removals by sinks from the CDM project activity.
- 2. Ensure that the description of net anthropogenic GHG removals by sinks is consistent with the proposed new monitoring methodology.



CDM - Executive Board



EB 42 Report Annex 12 Page 98

#### D. Equations to calculate tCERs and ICERs (EB 22, Annex 15)

- 1. The generic ways of calculating tCERs and ICERs are as follows:
  - (a) tCERs reflect the difference of carbon stock in the carbon pools in the project and baseline at the time of verification <u>less</u> cumulative project GHG emissions within the project boundary <u>less</u> cumulative GHG emissions outside the project boundary due to afforestation or reforestation <u>less</u> difference in carbon stocks in the carbon pools outside the project boundary (t CO<sub>2</sub>), affected by afforestation or reforestation activity, in the baseline and project at the time of verification, i.e,

$$t - CER(t_v) = C_P(t_v) - C_B(t_v) - \sum_{0}^{t_v} E(t) - \sum_{0}^{t_v} L_E(t) - \left(L_{P_B}(t_v) - L_{P_P}(t_v)\right)$$

(b) ICERs reflect the difference of increment of the carbon stock in the carbon pools, between two verification periods, in the project and the baseline, less project GHG emissions, between two verification periods, less GHG emissions outside the project boundary, less the difference of increment in carbon stock in the carbon pools outside the project boundary (tCO<sub>2</sub>), affected by afforestation or reforestation project activity, in the baseline and project, i.e,

$$\begin{split} l - CER(t_{v}) &= \left[C_{P}(t_{v}) - C_{P}(t_{v} - \kappa)\right] - \left[C_{B}(t_{v}) - C_{B}(t_{v} - \kappa)\right] - \sum_{t_{v} - \kappa}^{t_{v}} E(t) - \sum_{t_{v} - \kappa}^{t_{v}} L_{E}(t) - \left[\left(L_{P_{-}B}(t_{v}) - L_{P_{-}B}(t_{v} - \kappa)\right) - \left(L_{P_{-}P}(t_{v}) - L_{P_{-}P}(t_{v} - \kappa)\right)\right] \end{split}$$

t-CERs emitted at time of verification  $t_v$  (t CO<sub>2</sub>)

*l-CER*( $t_v$ ) l-CERs emitted at time of verification  $t_v$  (t CO<sub>2</sub>)

 $C_P(t_v)$  Existing carbon stocks at the time of verification  $t_v$  (t CO<sub>2</sub>)

 $C_B(t_v)$  Estimated carbon stocks of the baseline scenario at time of verification  $t_v$  (t CO<sub>2</sub>)

E(t) Project emissions in year t (t CO<sub>2</sub>)

 $L_E(t)$  Leakage: estimated emissions by sources outside the project boundary in year t (t CO<sub>2</sub>)

 $L_{P\_B}(t_v)$  Leakage: estimated carbon pools outside the project boundaries in the baseline scenario on areas that will be affected due to the implementation of a project activity at time of

verification  $t_v$  (t CO<sub>2</sub>)

 $L_{P P}(t)$  Leakage: existing carbon pools outside the project boundaries that have be affected by

the implementation of a project activity at time of verification  $t_v$  (t CO<sub>2</sub>)

 $t_v$  Year of verification

κ Time span between two verifications

3. 2. Note that accounting for the volume of extracted wood products from forests outside the project boundary would be accounted for as leakage related to emissions by sources.



CDM - Executive Board



EB 42 Report Annex 12 Page 99

# E. <u>Changes required for methodology implementation 2nd and 3rd crediting periods (EB 20, Annex 7, <a href="http://cdm.unfccc.int/EB/020/eb20repan07.pdf">http://cdm.unfccc.int/EB/020/eb20repan07.pdf</a>)</u>

- 1. At the start of the second and third crediting period for a project activity, two issues need to be addressed:
  - (a) Assessing the continued validity of the baseline;
  - (b) Updating the baseline.
- 2. Provide a methodological procedure on how these two issues should be addressed.
- 3. Assessing the continued validity of the baseline.
  - (a) In assessing the continued validity of the baseline, a change in the relevant national and/or sectoral regulations between two crediting periods has to be examined at the start of the new crediting period. If at the start of the project activity, the project activity was not mandated by regulations, but at the start of the second or third crediting period regulations are in place that enforce the practice or norms or technologies that are used by the project activity, the new regulation (formulated after the registration of the project activity) has to be examined to determine if it applies to existing projects or not. If the new regulation applies to existing CDM project activities, the baseline has to be reviewed and, if the regulation is binding, the baseline for the project activity should take this into account. This assessment will be undertaken by the verifying DOE.
- 4. Updating the baseline:
  - (a) For updating the baseline at the start of the second and third crediting period, there shall be no change in the methodology for determining the baseline net GHG removals by sinks. However, new data available will be used to revise the baseline net GHG removals by sinks;
  - (b) Project participants shall assess and incorporate the impact of new regulations on baseline emissions

#### F. Data needed for ex ante estimations

- 1. This section should include a compilation of all data needed for *ex ante* estimates of baseline net GHG removals by sinks, actual net GHG removals by sinks, and leakage. This includes data that is measured or sampled, and data that is collected from other sources (e.g. official statistics, expert judgment, proprietary data, IPCC, commercial and scientific literature, etc.). Data that is calculated with equations provided in the methodology or default values specified in the methodology should not be included in the compilation.
- 1. Use the table provided in the CDM-AR-NM to provide the following information for each variable (EB 09, Annex 3, Para 6, <a href="http://cdm.unfccc.int/EB/009/eb09repa3.pdf">http://cdm.unfccc.int/EB/009/eb09repa3.pdf</a>):
  - (a) Under "data/parameter", the name of the variable used in equations in the baseline methodology;
  - (b) The unit of measurement of the variable according to the International System Unit (SI units refer to <a href="http://www.bipm.fr/enus/3-SI/si.html">http://www.bipm.fr/enus/3-SI/si.html</a>);
  - (c) A clear and unambiguous description of the parameter or statistic;
  - (d) The vintage of the parameter and geographical scale of the parameter;



CDM - Executive Board

EB 42 Report Annex 12 Page 100

(e) A description of data sources that should be used to estimate or calculate this parameter;

Clearly indicate how the values could be selected and justified, for example, by explaining:

- (i) What types of sources are suitable (official statistics, expert judgment, proprietary data, IPCC, commercial and scientific literature, etc.);
- (ii) The vintage of data that is suitable (relative to the project crediting period);
- (iii) What spatial level of data is suitable (local, regional, national, international);
- (iv) How conservativeness of the values is to be ensured;
- (v) The procedures to be followed if expected data are unavailable. For instance, the methodology could point to a preferred data source (e.g. national statistics for the past 5 years), and indicate a priority order for use of additional data (e.g. using longer time series) and/or fall back data sources to preferred sources (e.g. private, international statistics, etc.);
- (f) A description of the measurement procedures or reference to appropriate standards;
- (g) The following table provides an example for these parameter estimates:

<del>Data /</del> <del>Parameter</del>	<del>Unit</del>	<b>Description</b>	<del>Vintage</del>	Data sources and geographical
$C_{L,ii}$	<del>t C</del>	Average annual decrease in carbon	Most recent	scale National.
<del>С.Б.у</del>		due to biomass loss for stratum <i>i</i> , species <i>j</i>	<del>year</del>	regional or local forestry inventory

3. The actual choice of data and, where necessary, justifications for the choice should be documented in the CDM-AR-PDD.



CDM - Executive Board



EB 42 Report Annex 12 Page 101

#### IX. SECTION IV. MONITORING METHODOLOGY DESCRIPTION

#### A. Monitoring of project implementation

- 1. Provide a procedure to clearly identify and document the implementation of the project on the land areas within the project boundary. This should include the following aspects:
  - (a) The size and location with the geographical coordinates of the stands established as part of the project activity;
  - (b) The stands and the area of each stratum;
  - (c) Whether the stands are managed according to any previously established management plan.

#### Sampling design

Describe how the sampling design is to be undertaken for the *ex post* calculation of <u>actual net GHG</u> removals by sinks. The sampling design may, *inter alia*, include information on size and shape of the plots for each carbon pool considered in the project activity, determination of number of plots and sample size calculation, plot distribution, etc. Project proponents may use the tool for "Calculation of the number of sample plots for measurements within A/R CDM project activities" for estimation of the number of permanent sample plots needed for monitoring changes in carbon pools at a desired precision level. (EB 31, Annex 15).

#### A. Determination of ex post baseline net GHG removals by sinks, if required

- 1. If the methodology requires, provide a consistent step-by-step procedure for the *ex post* determination of the <u>baseline net GHG removals by sinks</u>. Elaborate all algorithms and formulae required in conformity with the editorial guidance provided in Section I.C.
  - (a) Where values are provided in the methodology:
    - (i) Clearly indicate the precise references (author, title, date, publisher, and chapter/section/page/equation/table number as appropriate) from which these values are taken (e.g. official statistics, IPCC Guidelines, commercial and scientific literature);
    - (ii) Justify the conservative application of the values provided.
  - (b) Where values are to be provided by the <u>project participant</u>, clearly indicate how the values are to be selected and justified, for example, by explaining:
    - (i) The vintage of data that is suitable;
    - (ii) What spatial level of data is suitable (local, regional, national, international);
    - (iii) How conservativeness of application of the values is to be ensured.

2Where appropriate describe any quality assurance and quality control procedures, including standard operating procedures (SOPs) used, if necessary stating tolerable deviations from data values and operating procedures.



**CDM - Executive Board** 

EB 42 Report Annex 12 Page 102

# B. Data to be collected and archived for the determination of ex post baseline net GHG removals by sinks, if required, and for ex post actual net GHG removals by sinks

1. List all data that should be collected and archived for the determination of *ex post* baseline net GHG removals by sinks, if required, and ex-post actual net GHG removals by sinks, using the table below, as provided in the CDM-AR-NM.

2Monitored data shall be archived for 2 years following the end of the <u>crediting period</u>. Add rows to the table below, as needed:

HD number	<del>Data</del> <del>Variable</del>	<del>Data</del> <del>Unit</del>	<del>Data</del> source	Measured (m) calculated (c) estimated (e)	Recording frequency	Proportion of data monitored	<del>Comment</del>

3. Use the tables provided in the CDM-AR-NM to provide the following information consecutively for each parameter, for the columns indicated above:

- (b) A unique numeric identifier;
- (c) The name of the variable used in equations in the baseline methodology, as well as a clear and unambiguous description of the parameter, if necessary;
- (d) The unit of measurement of the variable according to the International System Unit (SI units refer to <a href="http://www.bipm.fr/enus/3\_SI/si.html">http://www.bipm.fr/enus/3\_SI/si.html</a>);
- (e) A description which data sources should be used to estimate this parameter. Clearly indicate how the values are to be selected and justified, for example, by explaining what types of sources are suitable (e.g. official statistics, expert judgment, proprietary data, IPCC, commercial and scientific literature, etc.). Detailed references to the source of the data should be provided, if this has not been done elsewhere;
- (f) Whether the data is measured, calculated or estimated;
- (g) The recording frequency of the data (e.g. continuously, annually, etc);
- (h) The proportion of data that is monitored;
- (i) Any other comments or explanation.



CDM - Executive Board



EB 42 Report Annex 12 Page 103

## Annex 1. Suggestive list of standard variables

This Annex contains standard variable names drawn from approved methodologies and IPCC guidelines that should be used for all new baseline and monitoring methodologies. For ease of evaluation and use of methodologies, these names should be used wherever possible, unless there are specific reasons that a different designation is required. ISO or other standards could also be a reference, where appropriate.

reference, where appropriate.			
Variable	Symbol	Units	Comment
Baseline net GHG removals by s		1	
Baseline net GHG removals	$\Delta C_{BSL}$	t CO <sub>2</sub> -e.	
by sinks			
Average annual carbon stock	$\Delta C_{BSL,i,j}$	t CO <sub>2</sub> yr <sup>-1</sup>	<i>i</i> is stratum and <i>j</i> is species
change in living biomass of			
trees in the absence of the			
project activity			
Average annual carbon stock	$\Delta C_{i,j}$	t CO <sub>2</sub> yr <sup>-1</sup>	<i>i</i> is stratum and <i>j</i> is species
change in living biomass of			(Subscript k may be used to
trees in carbon pools for			denote substratum if required)
stratum i, species j			
Average annual increase in	$\Delta C_{G,i,j}$	t CO <sub>2</sub> yr <sup>-1</sup>	<i>i</i> is stratum and <i>j</i> is species
carbon due to biomass growth	2,.,,		
of living trees			
Average annual decrease in	$\Delta C_{L,i,j}$	t CO <sub>2</sub>	<i>i</i> is stratum and <i>j</i> is species
carbon due to biomass loss of	2,49	_	
living trees			
Area of stratum and species	$A_{i,j}$	ha	<i>i</i> is stratum and <i>j</i> is species
Annual average increment of	$G_{TOTAL,i,j}$		<i>i</i> is stratum and <i>j</i> is species
total biomass	- 101nL,i,j	t d.m. ha <sup>-1</sup> yr <sup>-1</sup>	J. J
Carbon fraction of biomass	$CF_i$	t C (t d.m.) <sup>-1</sup>	j is species
Average annual aboveground	$G_{w,i,j}$	t d.m. ha <sup>-1</sup>	<i>i</i> is stratum and <i>j</i> is species
dry biomass increment of	··,•,g		<i>J</i> 1
living trees			
Root-shoot ratio appropriate	$R_i$	Dimensionless	j is species
for species	J		
Average annual net increment	$G_{I,i,j}$	m³ha <sup>-1</sup>	<i>i</i> is stratum, <i>j</i> is species
in volume suitable for	- 1, <i>t</i> , <i>j</i>		9,5 c ap - c a
industrial processing			
Species specific basic wood	$W.D_{or}D_{j}$	t d.m.m <sup>-3</sup>	<i>j</i> is species
density or basic wood density	77 12 07 2 J	V G.III.III	y is species
Average annual increment in	$I_{V,i,j,\ t}$	m³ ha <sup>-1</sup> yr <sup>-1</sup>	<i>i</i> is stratum and <i>j</i> is species
merchantable volume for	<u> </u>	in na ji	The stratum unay to opened
stratum <i>i</i> species <i>j</i>			
Biomass expansion factor for	$BEF_{I,j}$	Dimensionless	<i>j</i> is species
conversion of annual net	221 1,1	2 11110110111000	J to species
increment (including bark) in			
stem biomass to total above-			
ground biomass increment for			
tree species			
tree species			





**CDM** – Executive Board

Biomass expansion factor for conversion of stem biomass (or merchantable volume) to above-ground tree biomass	$BEF_{2,j}$	Dimensionless	j is species
Total carbon stock in living biomass of trees, calculated at time point 1 or 2	$C_{2,i,j} \ C_{l,i,j}$	t C	<i>i</i> is stratum and <i>j</i> is species
Stem (or merchantable) volume	$V_{i,j}$	m³ha <sup>-1</sup>	<i>i</i> is stratum and <i>j</i> is species
Number of years between time points 2 and 1	T		
Carbon stock in above ground tree biomass	$rac{C_{AB,i,j}}{}$	ŧ-C	is stratum and j is species (subscripts t1 and t2 may be used to represent carbon stocks at time t1 and t2)
Carbon stock in below-ground tree biomass	$C_{{\scriptscriptstyle {\it BB}},i,j}$	<del>LC</del>	i is stratum and j is species (subscripts t1 and t2 may be used to represent carbon stocks at time t1 and t2)
Number of trees of species <i>j</i> in stratum <i>i</i>	$N_{ij}$	Dimensionless	
Allometric equation linking aboveground biomass of living trees (kg d.m. tree <sup>-1</sup> ) to mean diameter at breast height ( <i>DBH</i> ) and possibly tree height ( <i>H</i> ) for species <i>j</i>	F <sub>j</sub> (DBH,H)	kg d.m. tree <sup>-1</sup>	
Sequence number of tree species <i>j</i> in stratum <i>i</i>	<mark>/</mark>	Dimensionless	
Average annual changes in carbon stock in above-ground woody biomass	$\Delta C_{AB,i,j}$	t C yr <sup>-1</sup>	<i>i</i> is stratum and <i>j</i> is species
Average annual changes in carbon stock in below-ground woody biomass	$\Delta C_{BB,i,j}$	t C yr <sup>-1</sup>	<i>i</i> is stratum and <i>j</i> is species
Average annual changes changes in carbon stock in soil organic matter	$\Delta C_{SOC,i}$	t C yr <sup>-1</sup>	<i>i</i> is stratum
Carbon stock in above-ground biomass of trees	$C_{AB\_tree,i,j}$	t C	<i>i</i> is stratum and <i>j</i> is species
Carbon stock in below-ground biomass of trees	$C_{BB\_tree,i,j}$	t C	<i>i</i> is stratum and <i>j</i> is species
Carbon stock in above-ground biomass of planted shrubs	$C_{AB\_shrub,i,j}$	t C	<i>i</i> is stratum and <i>j</i> is species
Carbon stock in below-ground biomass of planted shrubs	C <sub>BB_shrub,i.j</sub>	t C	<i>i</i> is stratum and <i>j</i> is species
Area covered by trees for stratum <i>i</i> , species <i>j</i>	$A_{tree,\ i,j}$	ha	<i>i</i> is stratum and <i>j</i> is species
Area of stratum <i>i</i> covered by shrub species <i>j</i>	$A_{\mathit{shrub},i,j}$	<mark>ha</mark>	<i>i</i> is stratum and <i>j</i> is species





**CDM** – Executive Board

Mean merchantable/standing	$V_{\mathit{tree,i,j}}$	m <sup>3</sup> ha <sup>-1</sup>	i is stratum and $j$ is species
volume			
Carbon fraction of shrub	$CF_{s,j}$	$t C t^{-1} d.m.$	
species j			
Root-shoot ratio of shrub	$R_{s,j}$	<b>Dimensionless</b>	
species j			
An allometric equation linking	f(DB,H,CA,NS)	t.d.m ha <sup>-1</sup>	
aboveground biomass of			
shrubs to one or more of			
diameter at base (DB), shrub			
height (H), crown area (CA)			
and possibly number of			
stems ( <i>NS</i> )			
Stable soil organic carbon	$C_{SOC,For,i,j}$	t C ha <sup>-1</sup>	
stock per hectare of plantation			
for stratum <i>i</i> species <i>j</i>			
Stable soil organic carbon	$C_{SOC,Non ext{-}For,i,j}$	t C ha <sup>-1</sup>	
stock per hectare of lands			
before planting for stratum i			
<b>Duration of transition from</b>	$T_{For,i}$	y	
$C_{SOC,Non-For,i,j}$ to $C_{SOC,For,i,j}$			
Number of trees on plot <i>p</i> of			
stratum <i>i</i> species <i>j</i> at	$N_{m,i,j,p}$		
monitoring event m	m, i, j, p		
Area of plot p	$A_p$	m <sup>2</sup>	
Sequence number of trees on	$\frac{q}{q}$		
plot p			
Number of plots in stratum <i>i</i>	$P_{i,j,k}$		
substratum $\hat{k}$ species $j$			
Soil bulk density	<b>BD</b>	g cm <sup>-3</sup>	





**CDM** – Executive Board

Verifiable changes in carbon st	ocks in the carbon pool	s	
Actual net greenhouse gas removals by sinks	$\Delta C_{ACTUAL}$ or $C_{ACTUAL}$	t CO <sub>2</sub> -e.	
Annual carbon loss due to commercial fellings	$L_{fellings,i,j}$	t C	<i>i</i> is stratum and <i>j</i> is species
Annual carbon loss due to fuelwood gathering	$L_{\mathit{fuelwood},i,j}$	t C	<i>i</i> is stratum and <i>j</i> is species
Annual natural losses of carbon in living trees	L <sub>other losses,i,j</sub>	t C	<i>i</i> is stratum and <i>j</i> is species
Annually extracted volume	$H_{i,j}$	$m^3$	<i>i</i> is stratum and <i>j</i> is species
Annual volume of harvested fuel wood	$FG_{i,j}$	m <sup>3</sup>	<i>i</i> is stratum and <i>j</i> is species
Areas affected by disturbances	$A_{D,i,j}$	ha	<i>i</i> is stratum and <i>j</i> is species
The fraction of the biomass in living trees affected by disturbance	$F_{D,i,j}$	Dimensionless	<i>i</i> is stratum and <i>j</i> is species
Average biomass stock of living trees	$B_{\mathit{W},i,j}$	t d.m./ha	<i>i</i> is stratum and <i>j</i> is species
Net anthropogenic GHG removal by sink for year <i>t</i>	$C_{AR-CDM,t}$	t CO <sub>2</sub> -e yr <sup>-1</sup>	
Percentage uncertainty on the estimate of the mean parameter value	$\overline{U_s}$	<mark>%</mark>	
Sample mean value of the parameter	μ		
Sample standard deviation of the parameter	<mark>σ</mark>		
Allowable error (±10% of the mean)	E		
Standard deviation of stratum i	S <sub>i</sub>		
t value for a confidence level (95%)	$\frac{1}{t_{\alpha}}$		
Number of samples per stratum	<mark>n<sub>i</sub></mark>		
Number of total sample units (all stratum), $N = \sum N_i$	<u>N</u>		
Cost to select a plot of the stratum <i>i</i>	$C_i$		





**CDM** – Executive Board

GHG emissions by sources			
Project GHG emissions by	$GHG_E$	t CO <sub>2</sub> -e	
sources (located within the	_	_	
project boundary) as a result			
of the implementation of the			
proposed CDM A/R project			
activity			
Emissions from burning of	E <sub>FF</sub> <del>or E<sub>-Fuelburn</sub></del>	t CO <sub>2</sub> -e	
fossil fuels as a result of			
implementation of proposed			
A/R CDM project activity			
Changes in carbon stock in	$\Delta Cpnon$ -tree,i,t	t C	<i>i</i> is the stratum
living biomass of existing	_		
(permanent) non-tree			
vegetation			
CO <sub>2</sub> emissions as a result of a	$E_{biomass\ loss,\ t}$	$t CO_2 yr^{-1}$	
decrease in carbon stock in			
living biomass			
CH <sub>4</sub> emissions from biomass		$t CO_2$ -e yr <sup>-1</sup>	
as a result of burning of	$E_{BiomassBurn,\;CH4}$		
biomass			
N <sub>2</sub> O emissions from biomass	$E_{BiomassBurn, N2O}$	$t CO_2$ -e $yr^{-1}$	
as a result of burning of			
biomass			
C loss in above-ground	$E_{BiomassBurn,C}$	t C yr <sup>-1</sup>	
biomass due to burning of			
<u>biomass</u>		1	
Increase in non-CO <sub>2</sub> emissions	$E_{non ext{-}CO2,\ BiomassBurn}$	$t CO_2$ -e yr <sup>-1</sup>	
as a result of burning of			
biomass			
Increase in N <sub>2</sub> O emissions as a	$E_{N2O\_direct ext{-}N ext{-}fertiliser}$	t CO <sub>2</sub> -e	
result of direct nitrogeneous			
application			
The increase in N <sub>2</sub> O emission	$E_{N2O\_Nfixing}$	t CO <sub>2</sub> -e.	
as a result of planting of			
N-fixing shrubs and			
cultivation of N-fixing annual			
crops within the project			
boundary			-
Increase in GHG emissions	$E_{livestock}$	t CO <sub>2</sub> -e	
due to an increase above			
baseline levels of the			
population of livestock in the			
project area	CCD	1	-
Volume of diesel consumption	CSP <sub>diesel,</sub>	1	+
Volume of gasoline	$CSP_{gasoline}$	1	
consumption	rr	1 (0 1-1	+
Emission factor for diesel	EF <sub>CO2,diesel</sub>	kg CO <sub>2</sub> l <sup>-1</sup>	+
Emission factor for gasoline	$EF_{CO2,\ gasoline}$	kg CO <sub>2</sub> l <sup>-1</sup>	





**CDM** – Executive Board

Average non tree biomass stock existing on land to be	$B_{non-tree,j}$	t d.m./ha	<i>i</i> is stratum
planted, before the start of a project			
Carbon fraction of dry biomass in non-tree vegetation	$CF_{non-tree}$	t C (t.d.m.) <sup>-1</sup>	
Mass of synthetic fertilizer nitrogen applied adjusted for volatilization as NH <sub>3</sub> and NO <sub>X</sub>	$F_\mathit{SN}$	t N yr <sup>-1</sup>	
Mass of organic fertilizer nitrogen applied adjusted for volatilization as NH3 and NO <sub>x</sub>	$F_{\mathit{ON}}$	t N yr <sup>-1</sup>	
Area of slash and burn	$A_{\mathit{burn},i}$	ha	<i>i</i> is stratum
Average biomass combustion efficiency	CE	Dimensionless	
N <sub>2</sub> O emissions from nitrogen fertilization	$N_2O_{direct-Nfertilizer}$	t CO <sub>2</sub> -e	
Emission factor for emissions from N fertilizer inputs	$EF_I$	t N <sub>2</sub> O-N (t N input) <sup>-1</sup>	
Fraction of N that volatilises as NH <sub>3</sub> and NO <sub>X</sub> for synthetic fertilizers	Frac <sub>GASF</sub>	Dimensionless	
Fraction of N that volatilises as NH <sub>3</sub> and NO <sub>X</sub> for organic fertilizers	Frac <sub>GASM</sub>	Dimensionless	
Amount of synthetic fertiliser nitrogen applied	$N_{\mathit{SN-Fert}}$	t N	
Amount of organic fertiliser nitrogen applied	$N_{\mathit{ON-Fert}}$	t N	
Global warming potential for N <sub>2</sub> O	$GWP_{N_2^{0}}$		(IPCC default value of 310 for the first commitment period)
Amount of nitrogen fixed by N-fixing intercrops cultivated annually	$F_{BN, t}$	t N yr <sup>-1</sup>	
Amount of nitrogen fixed by N-fixing shrubs planted	$F_{\mathit{SBN, t}}$	t N yr <sup>-1</sup>	





**CDM** – Executive Board

LEAKAGE			
Total estimated leakage due to the increase in GHG emissions by sources outside the project boundary and attributable to the A/R CDM project activity in year t	$LE_t$	t CO₂-e	
GHG emissions due to fossil fuel combustion from vehicles	$LE_{\it Vehicle,CO2}$	t CO <sub>2</sub> -e	
GHG emissions from the forage-fed livestock	$LE_{FFL,t}$	t CO <sub>2</sub> -e	
Consumption of fuel type $f$ by vehicle type $v$	$FuelConsumption_{vf}$	l	
Average fuel consumption of vehicle type <i>v</i> with fuel type <i>f</i>	$e_{vf}$	l (km) <sup>-1</sup>	Vehicle type <i>v</i> with fuel type <i>f</i>
Kilometers traveled by each of vehicle type <i>v</i> with fuel type <i>f</i>	$k_{vf}$	km yr <sup>-1</sup>	Vehicle type <i>v</i> with fuel type <i>f</i>
N <sub>2</sub> O emissions caused by transportation	$LE_{TR,N2O}$	t CO <sub>2</sub> -e	
CH <sub>4</sub> emissions caused by transportation	$LE_{TR,CH4}$	t CO <sub>2</sub> -e	
Emission factor for vehicle type <i>v</i> with fuel type <i>f</i>	$EF_{CO2,v,f}$	$kg CO_2 l^{-1}$	
Consumption of fuel type <i>f</i> of vehicle type <i>v</i>	$F_{v,f}$	1	Vehicle type v with fuel type f
Vehicle distance travelled	$DT_{v,f}$	km	Vehicle type <i>v</i> with fuel type <i>f</i>
Number of vehicles	$N_{v}$	Dimensionless	Vehicle type <i>v</i>
CH <sub>4</sub> emissions from enteric fermentation by the forage-fed livestock	$LK_{\it FFL,enteric,CH_4,t}$	t CO <sub>2</sub> -e	
CH <sub>4</sub> emissions from manure management excreted by forage-fed livestock	$LK_{FFL,manure,CH_4,t}$	t CO <sub>2</sub> -e	
Direct N <sub>2</sub> O emissions from manure management excreted by forage-fed livestock	$LK_{FFL,manure,direct\_N_2O}$	t CO <sub>2</sub> -e	
Indirect N <sub>2</sub> O emissions from manure management for the forage-fed livestock	$LK_{FFL,manure,indirect\_N_2O}$	t CO <sub>2</sub> -e	
Emission factor for CH <sub>4</sub> emissions from enteric fermentation by the forage-fed livestock	EF <sub>CH4-ferm</sub>	kg CH <sub>4</sub> head <sup>-1</sup> yr <sup>-1</sup>	
Production of forage by the project in year <i>t</i>	$Produc_{Forage,t}$	kg d.m. yr <sup>-1</sup>	
Daily biomass intake for the forage-fed livestock	<u>DBI</u>	kg d.m. head <sup>-1</sup> d <sup>-</sup>	





**CDM** – Executive Board

EB 42 Report Annex 12 Page 110

Global warming potential for CH <sub>4</sub> (IPCC default = 23, valid for the first commitment period)	$GWP_{CH_{4}}$	kg CO <sub>2</sub> -e kg <sup>-1</sup> CH <sub>4</sub>	
Emission factor for CH <sub>4</sub> emissions from manure management for the forage- fed livestock	EF <sub>CH4,manure</sub>	kg CH <sub>4</sub> head <sup>-1</sup> yr <sup>-1</sup>	
Annual average N excretion per head for the forage-fed livestock	<u>N<sub>ex</sub></u>	kg N head <sup>-1</sup> yr <sup>-1</sup>	
Emission factor for direct N <sub>2</sub> O emission from manure management for the forage-fed livestock	EF <sub>direct N20, manure</sub>	kg N <sub>2</sub> O-N kg <sup>-1</sup> N	
Emission factor for N <sub>2</sub> O emissions from atmospheric deposition of forage-sourced nitrogen on soils and water surfaces	$EF_{direct\_N20,forage\_deposi}$	kg N <sub>2</sub> O-N kg <sup>-1</sup> NH <sub>3</sub> -N and NO <sub>x</sub> - N emitted	
Fraction of managed livestock manure nitrogen that volatilises as NH <sub>3</sub> and nox in the manure management phase for the forage fed livestock	Frac <sub>Gas</sub>	kg NH₃-N and NOx-N kg <sup>-1</sup> N	
Total number of strata	L		

# Financial/economic

Variable	Symbol	Units	Comment
Internal Rate of Return	IRR	%	
Discount rate	dr	%	
Net Present Value	NPV	\$ or Local Currency Unit	

\_ \_ \_ \_





**CDM** – Executive Board

EB 42 Report Annex 12 Page 111

# History of the document

Version	Date	Nature of revision(s)		
09	EB 42, Annex 12 26 September 2008	<ul> <li>Incorporation of the following changes:</li> <li>Simplification of forms for project design document (CDM-AR-PDD) and the proposed new baseline and monitoring methodology for A/R (CDM-AR-NM);</li> <li>Update on references and guidance approved by the Board;</li> <li>Simplification of standard variables and nomenclature;</li> <li>Change title of the guidance to: "Guidelines for completing CDM A/R forms for: the project design document (CDM-AR-PDD) and the proposed new baseline and monitoring methodology (CDM-AR-NM)".</li> </ul>		
08	EB 35, Annex 21 19 October 2007	<ul> <li>Incorporation of the following changes:         <ul> <li>Section "Monitoring of forest establishment and management" replaces sections: "Monitoring of the project boundary", and "Monitoring of forest management";</li> <li>Introduced a new section allowing for explicit description of SOPs and quality control/quality assurance (QA/QC) procedures if required by the selected approved methodology;</li> <li>Change in design of the section "Monitoring of the baseline net GHG removals by sinks" allowing for more efficient presentation of data.</li> </ul> </li> </ul>		
07	EB 32, Annex 21 25 June 2007	Incorporation of changes following revision of the CDM-AR-NM version 3 form.		
06	EB 28, Annex 19 23 December 2006	Incorporation of "Technical Guidelines for the Development of New Afforestation/Reforestation Baseline and Monitoring Methodologies" Version 01 as requested by EB 28 (Report. paragraph 35).		
05	EB 26, Annex 21 29 September 2006	Incorporating the following changes:  • Multiple changes introduced in order to align the AR forms with relevant forms used by the Methodology Panel;  • Glossary of terms has been separated and included into a standalone document.		
04	EB 23, Annex 15a/b 03 March 2006	Incorporating the following decisions  The EB 21 decision on the retroactive credits for AR CDM project activities;  To reflect the changes approved by EB 23 in the CDM-AR-PDD.		
03	EB 22, Annex 14 28 November 2005	<ul> <li>Incorporation of decisions by EB 21 and EB 22:</li> <li>Revision of the guidelines and a form CDM-AR-NM which should replace the previous guidelines and forms CDM-AR-NMB and CDM-AR-NMM as contained in annex 14 of the report of EB 22;</li> <li>Revision of glossary of terms to incorporate guidance provided by the Board with regards to retroactivity of crediting periods for afforestation and reforestation project activities as contained in paragraph 64 of the report of EB 21;</li> <li>Revision of the glossary of terms and guidelines to incorporate procedures to define the eligibility of lands for afforestation and reforestation project activities as contained in annex 16 of the report of EB 22;</li> </ul>		





**CDM** – Executive Board

02	EB 21, Annex 19 30 September 2005	<ul> <li>Incorporation of decisions by EB 19 and EB 21:</li> <li>The "Glossary of CDM terms" was updated to reflect guidance and clarifications provided by the Board since adoption of this document;</li> <li>Treatment of confidential/proprietary information submitted through forms;</li> <li>Further guidance on how to structure information submitted in some sections (i.e. A.3 "Project participants", A4.11.1 "Estimated amount of net anthropogenic GHG removals by sinks over the chosen crediting period", D.5 "Table providing values obtained when applying formulae above");</li> <li>Reflecting that, in filling in a form, a user must state explicitly that a section was left blank on purpose.</li> </ul>
01	EB 15, Annex 09 03 September 2004	Initial adoption.